



GPS Surveys, Stockpile Surveys and Lease Surveys.

CITY Suite 4, Portman Place 220 Boundary Street Spring Hill Q 4000 Tel: 07 3839 0142 NORTHSIDESOUTHSIDE12 Camarsh Drive758 Old Cleveland RdMurrumba DownsCamp HillQld 4503Qld 4152Tel: 07 3886 3620Tel: 07 3398 2969



A Member of the Clem Jones Group



Abbotsford Road, Wayne, Queensland 4006 Tel: 07 3252 5327 Fax: 07 3252 1137 www.aldsoccer.com Major Sponsor: Castlemaine Perkins Ltd. Queensland Soccer Federation Office Bearers President: Wallace Dam Vice President: Ray Evans meral Manager: Steve Wilson Secretary: Jim Gilbert **Board of Directors:** Ian Dalzell **Glenn Davis** Phil Latheron

Ron Bradley Guido Cahale Tony Petty

Media Liaison: Morris McGiffin Tel: 07 3252 5327

"Eye On Soccer" Magazine Editor: Morris McGiffin Tel: 07 3252 5327 Eye On Soccer is a QSF publication forinted by ABC PRINTING - stilton. Qld. Tel: 07 33699133 Cover: Brisbany Lions defender Chris Day attains great leights as heads a ball towards the goals during his teams 4-2 routing of Rochedale Rovers at Lions Stadium last Sunday afternoon.

Editorial

Just two rounds of fixtures remaining after this weekend and I'm asking the question... just where has the season gone.

In a normal year, finals football comes around fairly quickly, but obviously this being an Olympic year, the season's end is rearing its head even sooner than normal.

No fear however, with the Olympics set to offer enthusiasts plenty of football action during the month of September, once the local fixtures are completed.

And speaking of the Olympics, Australia's Olyroo squad will be named next Wednesday by coach Raul Blanco.

Certainly the 2000 Olyroos look like they will be one of the most formidable squads ever to represent Australia at the Olympics.

With players such as Harry Kewell, Mark Viduka and home grown talent Kasey Wehrman at his disposal, coach Blanco has plenty to choose from and indeed work with in the final days leading up to the Games.

Eye On Soccer is hoping to secure an interview with Kasey for the next issue. Keep an eye out for that one.

One of the displeasing aspects of international selection reared its ugly head again earlier this week, when Leeds United kicked up a bit more fuss about the release dates for both Kewell and Viduka.

It seems Leeds don't want to release the two Australian strikers at the time when their country is calling for them.

Let's get serious here, even though the players get paid by the clubs, they only have so many opportunities to represent their country at an Olympic Games. The Leeds administrators should wake up to themselves and pull their heads in!!

On a totally different note, 16 of soccer's beauties will line up on Saturday night at the Italo Australian Centre vying for the title of Miss Queensland Soccer.

Prizes included international and domestic air travel for the winners, however all of the girls should be congratulated for their fundraising efforts this year. Well done girls... and good luck!!

What happened in round 24

The Premier League title is all but on its way to Newmarket after Brisbane City's clinical 2-0 victory over the Ipswich Knights at Spencer Park last Sunday.

First-half goals to Mark Battistin and Vedran Becirbegovic sealed City's win against an outclassed Knights outfit.

City now holds a six-point lead over nearest challengers Brisbane Lions and with three matches remaining, it would take an almighty slip-up from Danny Wright's team for Lions to win the premiership.

Lions coach John Ogden admits that his side had little if any chance of catching City.

He said City's seven-match winning streak at the start of the season had proved to be the difference between the two sides.

And he's right. Since then City has lost four matches. Lions have also lost four times this season, but City's ability to win, rather than draw, three extra matches has proved the difference.

Lions put a mortgage on second spot on Sunday at Richlands with a 4-2 defeat over a disappointing Rochedale.

A Royce Brownlie hat-trick ensured Lions would win. Whiz-kid Michael Baird scored Lions' other goal. Roy Huth and Matt Olley replied for Rochedale.

Brownlie has now scored 21 goals this season and seems certain to finish the year as the league's leading scorer. Olley, who has 16 goals, is his nearest rival.

Round 24's biggest upset came at Carmichael Park on Saturday night when the visiting Toowoomba Raiders upset Wynnum 2-0.

A goal in each half to Lions reject Anthony Brown sealed the Raiders win and continued their improving efforts of recent weeks. The Wolves have been on a downward spiral in recent weeks and will battle to hold on to fifth place when they meet the Knights at Bundamba on Sunday.

At Palm Beach on Sunday, Gold Coast City turned around a 1-0 half-time deficit to defeat last-placed Mount Gravatt 3-1.

Drew Oberle gave the visitors a 1-0 lead before second-half goals to Neil Ferguson, Karl Dodd and Adam Vermillion sealed the Coast's victory.

The win gives the Coast a chance to finish the season in third place ahead of Rochedale. The margin between the sides is just two points.

In the weekend's other match, Taringa and Bundaberg played out a dull 0-0 draw at Jack Speare Park on Sunday. The season cannot end quickly enough for these two underachieving sides.

Meanwhile, Lions coach John Ogden has criticised the Queensland squad, saying the decision to pick players from all Premier League sides "cheapens" the state jersey.

"It should be called the XXXX League select-team not Queensland," an angry Ogden said.

Ogden said if a true Queensland team was picked only players from a few clubs would have been chosen.

With the Olympic teams being under 23 combinations, Ogden said a golden opportunity had been missed to match them up against a state under 23 team.

"It would be a heck of a team," he said.

"We are taking steps backwards instead of going forwards. There's no-one with any foresight."

Visit the Federation's Web Site www.gldsoccer.com

Miss Queensland Soccer Quest

Following on in the footsteps of a winner is never easy. But Annerley's Miss Queensland Soccer Quest hopeful Tara Heidrich says she is enjoying the task of trying to emulate the feats of her club's 1999 entrant Sarah Van Dijk who was last year crowned Miss Queensland Soccer.

"The expectation is there that they (Annerley officials and supporters) want us to do it again," Tara said.


"I'll just give it a go like anything else in life."

Tara has followed Annerley for the past two seasons, the same time her fiance Chris Spies has been a goalkeeper at the club.

Tara, 26, is a midwife at the Royal Women's Hospital and gets to as many games as she can, depending on her shifts at work.

If Tara does win this year's quest she plans to use the overseas trip as a honeymoon for her and Chris. The pair are getting married next year.





As a former Queensland representative player herself, Melissa Jeffrey is a good representative for Gold Coast City.

A year-12-student, Melissa attends Helensvale SHS and hopes to achieve a Bachelor of Business in retail management from Griffith University.

Her connection with City is through her father who was the club's foundation chairman and major sponsor.

Melissa played for Redlands and the Gold Coast North representative team during her playing career.

Fund-raising activities included a very successful golf day at Parkwood International golf course with around 100 starters taking part.

On the travel side of things, if Melissa should be fortunate enough to win the first prize on offer in the Quest, she thinks a trip to Germany would be on the cards with a stopover at Bali on the way home.... just to recuperate.

PREMIER PREVIEW - BUNDADERG WAVES V ROCHEDALE ROV

Rochedale Rovers will play for nothing but pride when they travel to Bundaberg on Sunday to meet Waves.

Last Sunday's 4-2 loss to Brisbane Lions ended Rochedale's premiership aspirations.

With the title out of reach and a place in their own top-four competition sewn up, Rovers will go through the motions in the final two matches of the regular season.

Even if Gold Coast City pass Rochedale to finish third it won't mean much in the top-four matches.

With Brisbane City unlikely to play in the playoffs, third will play fourth in a knockout semi-final, so Rovers will meet the Coast regardless of who finishes higher on the ladder.

Sunday's game means much more to the Waves who are trying to avoid finishing last.

Their draw with Taringa last week pulled Waves a point further away from bottom side Mount Gravatt, but the difference is still only three points.

With three games left, it will be hard for Waves to achieve their coach Tony Walmsley's aim of finishing seventh but a win this weekend will give them some hope.

Bundaberg could at least move to eighth by grabbing a point this weekend, with Taringa expected to lose to Brisbane City.

Walmsley's side has suffered from not finding the back of the net. In 24 matches, Waves have only scored 18 goals. That is four less than the side with the second worst total in the goals scored column, Taringa.

WHO'S HOT: The selection of Bundaberg's Tony Roebuck in the Queensland team caused a stir but he's been in good form this year. Matt Olley continues to find the net for Rochedale.

FORM GUIDE: Round 16 - Rochedale Rovers 2 def Bundaberg Waves 1 Underwood Park, June 3.

TIP: Rochedale 2-0

Rochedale's



Bundaberg W. v Rochedale Rov Thabeban Sport Complex, Bundaberg

Saturday August 12, 7pm

| BU | NDABERG WAVES | RO | CHEDALE ROVERS |
|--------|-----------------|----------|--------------------------------|
| 1 | Corey Baldock | 1 | Graham Ross |
| 2 | Rob Prendergast | 2 | Paul Grugan |
| 3 | Robert Thatcher | 3 | nood Barradon |
| 4 | Dale Zimmerlie | 4 | Dwayne Good |
| 5 | Lucas Read | 5 | |
| 6 | Tony Roebuck | 6 | Alun Evans |
| 7 | Jason Chapman | 7 | (Not Allocated) |
| 8 | Jacob Noe | 8 | Michael Legg |
| 10.000 | | 9 | Matt Olley |
| 9 | Nick Maas | 10 | Clayton Koch |
| 10 | Ashley Glass | 11 | |
| 11 | Troy Robert | | Roy Huth |
| 12 | Troy Hews | 13 | Brad Ditton |
| 13 | (Not Allocated) | 14 | |
| 14 | Peter Bock | 15 | (Not Allocated) Adam Watson |
| 15 | (Not Allocated) | 16 | |
| 16 | Jason Keune | 17 18 | Corey Nicholson Taro Urabe |
| 17 | Brett Kitching | | Darren Bender |
| 20 | Robert McVie | 20 | Todd Rumble |
| 20 | ITODELL INCOLE | 20 | iouu mumple |

PREMIER PREVIEW - Ipsw. Knights v Wynnum Wolves

Fifth spot on the Premier League ladder is up for grabs when the Ipswich Knights host the Wynnum Wolves at Eric Evans Reserve on Sunday.

The Wolves currently occupy fifth but a recent slump has seen the Knights able to close the gap between the two sides to just two points.

Had the Knights upset Brisbane City at Spencer Park last Sunday they would have overtaken the Wolves, who suffered a shock 2-0 home defeat against Toowoomba.

But the Knights produced one of their worst performances of the season against the competition leaders, who could have won by five goals instead of the two that was enough to sew up the three points.

Ipswich coach Frank Pimblett was extremely disappointed with his side's performance and said he would make changes for this Sunday.

But he is again likely to be without two of his more talented players, Andrej Gacesa and Clint Scott.

Attacking young gun Gacesa will probably miss the rest of the season with a torn hamstring, while Scott, who along with goalkeeper Jason Lucas is the Knights best player, is battling a strained medial ligament in his knee.

Scott's brother Trent should return from a one-match suspension and he should add some bite to a Knights defence that struggled against City's powerful line-up.

Wynnum and Ipswich have met twice this season, with the Wolves prevailing both times.

WHO'S HOT: Knights 'keeper Jason Lucas kept his team in the game when his side struggled at Spencer Park last Sunday. The Wolves need Owen Filewood to start finding the net again.

LAST TIME THEY MET: Round 16 - Wynnum Wolves 2 d Ipswich Knights 1-Carmichael Park, June 3.

TIP: Ipswich Knights 1-0



Ipswich Knights v Wynnum

Eric Evans Reserve, Bundamba Sunday August 13, 2.45pm

| IPS | WICH KNIGHTS | WY | NNUM WOLVES |
|-----|----------------------------------|-----|-------------------|
| 1 | Jason Lucas | 1 | Garth McCulloch |
| 2 | Ken Caldwell | 2 | Shane Gilroy |
| 3 | Trent Scott | 3 | James Gowans |
| 4 | Andrew King | 4 | Steve Foreshaw |
| 5 | Clint Scott | 5 | Duncan Easton |
| 6 | Peter Hinks | 6 | Paul DeVries |
| 7 | Richard Hilli | 7 | Danny Flaskas |
| 8 | John Clark | 8 | Anthony Roche |
| 9 | Trent Griffiths | 9 | Stuart Popplewell |
| 10 | Peter McKendrick | 10 | Ben Wood |
| 11 | Pat Boyle | 11 | Owen Filewood |
| 12 | Tim Reece | 12 | Aaron Thiesfield |
| 13 | Stewart Drinkeld | 13 | (Not allocated) |
| 14 | Scott Stenzel | 14 | (Not allocated) |
| 15 | Adam Le Flay | 15 | Cameron Filewood |
| 16 | Wes Park | 16 | (Not allocated) |
| 17 | Andrej Gacesa | 17 | Mark Alaru |
| 18 | Peter Hallett | 18 | |
| 19 | | 19 | 1 |
| | (Not allocated) c. Nathan Gee | 20 | Damian Rogers |
| nyk | . Nathan dee | Rak | Chris Giannangelo |

6

PREMIER PREVIEW - Twmba Raiders v Gold Coast City

Gold Coast City could jump into third place on the Premier League ladder with a win over the Toowoomba Raiders at Gold Park on Sunday.

With Rochedale Rovers facing a tricky assignment in Bundaberg, the Coast could leapfrog the Peter Bannon-coached side.

But winning in Toowoomba is never easy and it's a little harder at the moment, with the Raiders enjoying good results in recent weeks.

Their 2-0 away win over the Wynnum Wolves was one of their best performances of the season.

It moved them well clear of the bottom three and has them within striking distance of sixthplaced Ipswich.

If the Knights lose to Wynnum this weekend and the Raiders upset the Coast, the margin between the Ipswich and Toowoomba sides with just two rounds to go would only be two points.

The Raiders have lost three games less than Ipswich this season, but the Knights' tendency to either win or lose (the Frank Pimblett coached-side has only drawn one of its 24 matches this season) has kept them clear.

Toowoomba has only managed to win a quarter of its matches this season, hence its placing in the lower half of the ladder.


The Raiders face a tough end to the year, meeting the Coast, Brisbane Lions and Rochedale Rovers in consecutive weeks.

But with two of those matches in Toowoomba, the Raiders may grab between four to six points.

WH0'S H0T: Anthony Brown scored both goals for the Raiders in their win over the Wolves last weekend. Neil Ferguson scored one of the Coast's three goals against Mount Gravatt.

LAST TIME THEY MET: Round 16 -Toowoomba Raiders 1 def Gold Coast City 0 - Palm Beach, June 4.

TIP: 1-1



| | 1 | | |
|--------|-----------------------------|-------|-------------------|
| To | owoomba R'drs | 5 V (| Gold Coast City |
| | Gold Park, | | |
| | Sunday Augu | | |
| TO | DWOOMBA RAIDERS | GO | LD COAST CITY |
| 1 | Trevor Gilliland | 1 | Jamie Irwin |
| 2 | | 2 | Adam Evans |
| 3 | | 3 | (Not Allocated) |
| 4 | | 4 | Cameron Watson |
| 5 | | 5 | Nathan Woodbridge |
| 6 | , | 6 | Neil Ferguson |
| 7 8 | Gavin Freier Leigh Ramia | 7 | Steve Fitzsimmons |
| 9 | Cameron Williams | 9 | Shane Smeltz |
| 10 | Jamie Miller | | Tony Pearcey |
| 11 | Steve Willmot | 11 | |
| 12 | Jason Bosward | 12 | |
| 13 | Ashley Fox | | Warren Allen |
| 14 | Steve Wilkes | 14 | |
| 15 | Chris Wilkes | 15 | |
| 16 | Shane Biber | 16 | |
| 17 | Craig McConnell | 18 | |
| 18 | Adam Nicholson | 19 | |
| 19 | Martin Rees | 20 | Adem Poric |

20 Liam Hackwood Rgk. Glenn Moss

PREMIER PREVIEW - TARINGA ROVERS V BRISDANE CITY

Brisbane City could wrap up the premiership with a win over Taringa Rovers at Jack Speare Park on Sunday.

If Brisbane Lions stumble against Mount Gravatt on the same day, City can seal the title with a victory.

Even if Lions win, a City victory would virtually be enough with two rounds remaining, with the Richlands club - currently six points behind the leaders - unlikely to make up a goal difference of 12 that at the moment favours City.

City coach Danny Wright said the chance to win the premiership would be all the motivation his players need against Taringa.

But he said his side would not underestimate Rovers.

"Everyone wants to beat the champions and that's what we are after winning last year's grand final," Wright said.

Taringa had to be content with a 0-0 draw against Bundaberg last Sunday.

Only picking up a point has still left Rovers in wooden spoon danger, with bottom-club Mount Gravatt just three points away.

Unlike Rovers, City takes winning form into the match, having defeated the Ipswich Knights 2-0 at Spencer Park last Sunday.


City outclassed the Knights all over the park and the margin would have been greater had the home side taken more of its numerous chances.

City coach Wright has been disappointed with his side's finishing for much of the year, despite the fact City has scored more goals (53) than any other team.

WH0'S H0T: Vedran Becirbegovic toyed with the Knights last weekend. Francis Cosson needs to fire against his old club if Rovers are to cause an upset.

LAST TIME THEY MET: Round 16 - Brisbane City 1 def Taringa Rovers 0 - Spencer Park, June 3.

TIP: Brisbane City 3-0



Taringa Rovers v Brisbane Citv Jack Speare Park, Indooroopilly Sunday August 12, 2.45pm **TARINGA ROVERS BRISBANE CITY** 1 Clint Dal Santo 1 Mark Bland 2 Shane Barnes 2 Wayne Knipe 3 Matthew Packer 3 Aaron Aldridge 4 Damien Volker 4 **Clifford Tuck** 5 (Not allocated) 5 Wayne Strange 6 Craig Barnes 6 Scott Elliott 7 Francis Cosson Pablo Aviles 8 Craig Collins 8 Demetri Theochari 9 Chris Donohue 9 Vedran Becirbegovic 10 Steve Dawe 10 Cristothe Cosson 11 Darryl Hathaway 11 Allan Cameron 12 Cameron Williamson 12 (Not Allocated) 13 Mathew Bastian 13 Bojan Vilic 14 Niki Kuvper 14 Nathan Carlos 15 (Not allocated) 15 Damien Waugh 16 Neil Reed 16 Randall Banks 17 Joe Morris 17 Barry Wilkinson 18 Gianni Culpo 18 Mark Battistin 19 Willie Carter 19 Stephen Starr 20 Paul Timmins 20 Scott Higgins

PREMIER PREVIEW - MT GRAVATT V BRISDANE LIONS

Brisbane Lions coach John Ogden has conceded that Brisbane City has the Premier League title wrapped up.

"I can't see them being beaten," Ogden said.

But City's firm hold on the premiership won't stop Ogden urging his side to win its remaining three matches of the season, starting with Sunday's clash against Mount Gravatt at Dittmer Park.

Lions are currently six points behind City and need the Newmarket-based side to have a major slip up if they are to contend for first place.

Ogden realised his side had let good opportunities to haul in City over the course of the season slip away, but he still remains pleased with his side's effort.

"We're a very young team," he said.

The Mount Gravatt side is also a young outfit, with Hawks coach Mal Bland having performed admirably to mould the inexperienced combination together.

Despite their last placing, the Hawks have troubled many sides this season and have a win over Brisbane City to show for their efforts.

With three matches of the season remaining, Mount Gravatt can still avoid the wooden spoon.

Taringa and Bundaberg are only three points ahead, so even if the Hawks picked up a point against Lions it would help their cause.

Ogden respects the Hawks for their ability and knows the match will be anything but a cakewalk.

"They given us a tough time on both occasions this year," the Lions coach said.

| WH0'S H0T: Royce Brownlie scored a hat- |
|---|
| trick for Lions against Rochedale last |
| weekend. Drew Oberle found the net for |
| the Hawks in their 3-1 loss to Gold Coast |
| City on Sunday. |

LAST TIME THEY MET: Round 16 - Brisbane Lions 3 def Mt Gravatt 0 - Richlands, June 4.

TIP: Brisbane Lions 2-0



| | Mt Gravatt v B Dittmer Park Sunday Augus | , Mi | Gravatt |
|----|---|-------------|------------------------------|
| | GRAVATT | | ISBANE LIONS |
| | Adam Lebihan Kieran Galloway Ben Stabler Richard Holliday Nathan Fairley Brett Jones | 4 5 6 | Chris Day Darren Hillier |
| 7 | Joel Smith | 7 8 | Steve Jackson Des Hughes |
| 8 | Anthony McCullough | 9 | Royce Brownlie |
| 9 | Brendan Seipel | 10 | |
| 10 | Drew Oberle | 11 | |
| 11 | | 12 | |
| 12 | | 13 | B Lewandowski Warren Moon |
| 13 | | 15 | |
| 14 | Andrew Davidson | 16 | |
| 15 | (Not allocated) | 17 | |
| 16 | Robin Gosney | 18 | Glen Farinazzo |
| 17 | Lincoln Greaves | 19 | Ryan Hanger |
| 18 | Wade Baldwin | 20 | Corey Hagell |
| 19 | Naoki Uemura | 21 | Brett Dickens |

Raiders continue to grow

The Toowoomba and SWQ Raiders have made enormous strides in their second season in Queensland's premier football competition.

The PMA Premier squad has advanced 1999 season's tally by 6 points with four rounds still remaining, while the Metropole Reserves are knocking on the door of the top four and the CJR Youth are sitting mid table.

The Barclay Mowlem Raiders Premier women finished their season in fifth spot with the Mad Butcher Reserves gaining an historic minor premiership trophy for the club.

The mens team received further good news with the inclusion of stalwart Trevor Gilliland and youngsters Cameron Williams and Colin Hackwood in the recently named state squad.

The Premier squad is made up of entirely local talent, something coach John Garside

believes will hold the club in good stead for the coming seasons.

"We made a c o n s c i o u s decision at the start of the season to blood as many youngsters as p o s s i b l e ," Garside said. John Garside

"With the average age of the squad just 21, the future looks promising because the lads have gained invaluable XXXX League experience this year." Garside said.

The womens program has continued to excel with 12 girls identified in state U/14, U/17 and Open teams.



| EYE | 0 | N | 50 |)(| CER | 7 | 1 | ß | Li | ES' |
|--|--|--|--|---|--|--|---|---|---|---|
| XXXX LEAGUE BRISBANE CITY BRISBANE LIONS ROCHEDALE ROV GOLD COAST CITY WYNNUM IPSW KNIGHTS TWMBA RAIDERS TARINGA ROVERS B'BERG WAVES MT GRAVATT | P W 24 16 24 13 24 12 24 12 24 10 24 6 24 5 24 4 | D L 4 4 7 4 4 7 5 7 6 9 1 13 8 10 6 13 9 11 6 14 | 53 48 43 40 34 28 23 22 18 | A Pts 17 52 24 46 31 43 25 41 39 33 33 31 36 26 39 21 35 21 57 18 | SEMIPRO DIV 1 N RES UNI OF QLD PINE RIVERS UTD NEWMARKET THE GAP NORTH STAR MITCHELTON NORTH PINE GRANGE THISTLE ALBANY CREEK | P 21 21 22 21 21 21 21 21 22 22 | W 15 13 12 12 9 7 5 3 2 | D 3 2 3 1 7 6 4 5 5 | 3 5 6 6 7 5 8 5 5 4 8 2 13 1 13 1 | F A Pts 55 18 48 52 32 41 50 32 39 50 41 37 19 23 34 13 31 27 77 45 19 19 59 14 27 71 11 |
| XXXX RESERVES BRISBANE LIONS ROCHEDALE ROV BRISBANE CITY GOLD COAST CITY T'WMBA RAIDERS IPSW KNIGHTS WYNNUM TARINGA ROVERS MT GRAVATT B'BERG WAVES | 24 18 24 16 24 15 24 15 24 11 24 11 24 11 24 8 24 8 24 8 24 3 24 1 | 2 4 4 4 2 7 1 8 5 8 3 10 3 13 2 14 5 16 1 22 | 49 52 4 68 5 45 40 5 46 4 21 5 23 6 | 26 56 31 52 47 47 37 46 40 38 33 36 46 27 37 26 61 14 92 4 | SEMIPRO DIVISION 1 N PENINSULA POWEI THE GAP PINE RIVERS UTD MITCHELTON UNI OF QLD NORTH STAR ALBANY CREEK NEWMARKET NORTH PINE GRANGE THISTLE | | TH 19 15 14 14 13 12 7 6 3 0 | 2 4 2 4 3 1 1 3 0 | 5 6 7 6 8 4 6 5 9 6 15 4 16 3 17 2 | 76 18 59 50 43 49 50 33 44 47 31 44 47 31 44 57 49 43 511 45 39 14 54 22 32 45 19 29 87 12 3 64 0 |
| XXX YOUTH BRISBANE LIONS SUNSHINE COAST ROCHEDALE ROV BRISBANE CITY WYNNUM GOLD COAST CITY T'WMBA RAIDERS IPSW KNIGHTS TARINGA ROVERS MT GRAVATT | 24 18 24 15 24 14 24 11 24 9 24 8 24 7 24 4 24 5 24 2 | 3 3 5 4 6 5 7 8 6 10 6 11 9 11 4 15 5 17 | 48 3 63 5 50 5 40 3 32 4 35 0 31 5 | 24 57 22 50 38 46 37 38 50 34 38 30 44 27 61 21 55 19 64 11 | SEMIPRO DIVISION 1 S EASTERN SUBS SOUTHS UTD ROCKLEA UTD OLYMPIC UTD ACACIA RIDGE CAPALABA SLACKS CREEK REDLANDS UTD BEENLEIGH | OUTH 21 21 21 21 21 21 21 22 21 22 21 22 | 15 9 10 10 10 9 6 7 1 | 5 8 5 4 4 4 6 2 0 | 4 5 7 5 7 4 8 4 10 3 12 3 | 37 19 50 52 18 35 52 34 35 99 34 34 46 38 34 40 45 31 34 46 24 36 47 23 20 125 3 |
| 16 Goals Mai 14 Goals Mai 10 Goals Sas 9 Goals Ade 8 Goals Alla 8 Goals Own | vce Brown tt Olley - rk Battisti a Radulo em Poric n Camero en Filewo | DING SC nlie - Brisl Rochedale n - Brisba vic - Brisb - Gold Cos on - Brisb od - Wyn ood - Twn | bane Lie Rover ne City bane Lie ast City ane City num We | ons s ons / olves | SEMIPRO DIVISION 1 S SOUTHS UTD ROCKLEA UTD CAPALABA EASTERN SUBS OLYMPIC UTD SLACKS CREEK REDLANDS UTD ACACIA RIDGE BEENLEIGH | 21 22 21 21 21 22 21 21 21 22 | 16 15 14 13 7 5 6 4 3 | 3 2 3 3 3 3 8 3 1 0 | 5 7 4 6 5 6 11 4 9 3 12 3 16 1 | 03 19 51 74 38 47 61 15 45 60 26 42 16 47 24 33 37 23 3 54 21 16 80 13 11 121 9 |
| SEMIPRO DIVISION 1 N UNI OF QLD NORTH STAR MITCHELTON PINE RIVERS UTD THE GAP NORTH PINE NEWMARKET ALBANY CREEK GRANGE THISTLE | ORTH 21 15 21 13 21 13 21 12 21 10 22 9 22 6 22 2 2 2 21 0 0 0 | 2 4 2 6 2 6 4 5 2 9 4 9 9 7 5 15 2 19 | 62 2 51 2 44 2 47 2 40 4 38 2 29 7 | 26 47 27 41 31 41 26 40 39 32 46 31 37 27 76 11 76 2 | SEMIPRO DIVISION 1 S SOUTHS UTD CAPALABA SLACKS CREEK EASTERN SUBS ROCKLEA UTD REDLANDS UTD BEENLEIGH OLYMPIC UTD ACACIA RIDGE | OUTH Y 21 21 22 21 22 21 22 21 22 21 21 21 | TH 16 15 13 13 12 10 3 2 2 | 4 2 4 4 0 2 2 1 1 | 4 9 5 7 4 6 10 5 9 5 17 2 18 1 | 04 17 52 99 24 47 75 21 43 36 28 43 33 55 36 50 37 32 27 96 11 14 101 7 13 122 7 |
| DIFFAID STRENGTH IN SPORTS | 'imp | ly a | Ki | ck i | n the Gr | as | 5 5. | •• | Ą | |

| | | _ | _ | | - | | | | |
|--|--------------|----------|--------|----------|----------|-----------|----------|---|---|
| EYE | | | N | | X | | C | CER TABL | ES |
| AMATEUR DIVISION 1 | P | W | D | L | F | A | Pts | AMATEUR DIVISION 3 P W D L | F A Pts |
| INALA CITY DARRA UTD | 20 20 | 14 15 | 3 0 | 3 5 | 55 57 | 31 42 | 45 45 | EASTS PINEAPPLE181701BRIGHTON DIST181512 | 84 15 51 92 17 46 |
| IPSWICH CITY | 20 | 10 | 6 | 4 | 43 | 28 | 36 | GREENBANK 18 13 0 5 | 78 20 39 |
| MOGGILL UTD | 20 | 10 | 4 | 6 | 54 | 33 | 34 | PENINSULA POWER 18 12 1 5 | 51 22 37 |
| S'SIDE EAGLES GOODNA & DIST | 20 20 | 8 10 | 7 1 | 5 9 | 44 39 | 24 43 | 31 31 | LOGAN CITY KINGS 18 9 3 6 SOUTHS UTD 18 8 0 10 | 65 51 30 40 34 24 |
| BROTHERS UTD | 20 | 7 | 5 | 8 | 53 | 54 | 26 | ANNERLEY 19 7 2 10 | 32 60 23 |
| PENINSULA POWER | | 8 | 2 | 10 | 36 | 40 | 26 | SAMFORD 18 5 3 10 PARK RIDGE 18 3 2 13 | 30 51 18 29 81 11 |
| SAMFORD SOUTH STAR | 20 20 | 6 6 | 4 | 10 12 | 32 35 | 38 56 | 22 20 | PARK RIDGE 18 3 2 13 MOGGILL UTD 19 3 2 14 | 29 81 11 19 79 11 |
| ANNERLEY | 20 | 5 | 3 | 12 | 30 | 36 | 18 | KINGSRIDGE 18 0 2 16 | 18 108 2 |
| JIMBOOMBA | 20 | 1 | 3 | 16 | 19 | 72 | 6 | AMATEUR DIVISION 4 | |
| | | | | | | | | BRISBANE LIONS 20 18 1 1 | 94 21 55 |
| AMATEUR DIVISION 1 RI | ES | | | | | | | UNI OF QLD 20 14 2 4 TARINGA ROVERS 20 13 1 6 | 64 29 44 57 36 40 |
| ANNERLEY | 20 | 14 | 2 | 4 | 54 | 16 | 44 | WYNNUM 19 12 2 5 | 45 24 38 |
| PENINSULA POWER S'SIDE EAGLES | 20 | 14 13 | 1 | 5 3 | 61 56 | 20 25 | 43 43 | BRISBANE CITY 20 10 5 5 MITCHELTON 19 8 5 6 | 44 26 35 46 36 29 |
| IPSWICH CITY | 20 | 13 | 2 | 5 | 59 | 31 | 41 | MITCHELTON 19 8 5 6 THE GAP 20 8 3 9 | 40 30 29 |
| SAMFORD | 20 20 | 10 10 | 2 2 | 8 8 | 57 39 | 32 27 | 32 32 | SOUTHS UTD 20 7 4 9 | 33 40 25 |
| MOGGILL UTD DARRA UTD | 20 | 8 | 2 | 10 | 48 | 56 | 26 | IPSW KNIGHTS 20 5 1 14 MT GRAVATT 20 4 2 14 | 24 57 16 28 55 14 |
| JIMBOOMBA | 20 | 8 | 1 | 11 | 37 | 55 | 25 | CAPALABA 20 4 2 14 | 35 79 14 |
| BROTHERS UTD | 20 20 | 6 6 | 3 2 | 11 12 | 35 29 | 54 49 | 21 20 | NEWMARKET 20 0 4 16 | 23 89 4 |
| GOODNA & DIST | 20 | 2 | 5 | 13 | 24 | 63 | 11 | AMATEUR DIVISION 5 | |
| SOUTH STAR | 20 | 2 | 2 | 16 | 25 | 96 | 8 | GRANGE THISTLE 20 18 2 0 IPSW KNIGHTS 20 17 2 1 | 87 16 56 108 21 53 |
| | | | | | | | | UNI OF QLD 20 15 5 0 | 126 11 50 |
| AMATEUR DIVISION 2 | | | | | | | | ACACIA RIDGE 20 12 0 8 | 72 36 36 |
| BETHANIA RAMS | 24 | 22 | 0 | 2 | 154 | 26 | 66 | SLACKS CREEK 20 11 2 7 NORTH STAR 20 10 2 8 | 89 51 35 65 33 32 |
| BAYSIDE UTD CLAIRVAUX | 24 24 | 13 13 | 5 3 | 6 8 | 52 76 | 34 39 | 44 42 | S'SIDE EAGLES 20 7 2 11 | 40 51 23 |
| OXLEY UTD | 24 | 12 | 5 | 7 | 70 | 35 | 41 | NORTH PINE 20 6 4 10 PINE RIVERS UTD 20 4 4 12 | 46 44 22 56 69 16 |
| PARK RIDGE WILSTON ATHLETIC | 24 | 12 11 | 2 | 10 12 | 70 54 | 43 63 | 38 34 | SOUTHS UTD 20 4 2 14 | 43 75 14 |
| WOODRIDGE | 24 | 9 | 3 | 12 | 79 | 78 | 30 | ALBANY CREEK 20 3 1 16 | 27 127 10 |
| LOGAN CITY KINGS | | 9 | 2 | 13 | 56 | 58 | 29 | PARK RIDGE 20 0 0 20 | 9 234 0 |
| PINE HILLS MOOROONDU | 24 24 | 5 1 | 5 0 | 14 23 | 34 14 | 79 204 | 20 3 | AMATEUR DIVISION 6 SLACKS CREEK 21 18 2 1 | 120 26 56 |
| | | 199 | | | | | | CAPALABA 23 17 4 2 | 101 27 55 |
| | | | | | | | | NEWMARKET 23 18 1 4 | 100 33 55 |
| AMATEUR DIVISION 2 RE Bethania Rams | ES 24 | 18 | 2 | 4 | 103 | 24 | 56 | TARINGA ROVERS 23 16 3 4 UNI OF QLD 22 14 2 6 | 64 19 51 94 25 44 |
| WILSTON ATHLETIC | | 14 | 5 | 5 | 54 | 40 | 47 | NORTH STAR 23 10 3 10 | 53 53 33 |
| OXLEY UTD | 24 | 12 | 4 | 8 | 62 | 47 32 | 40 40 | REDLANDS UTD 23 9 5 9 IPSW KNIGHTS 23 7 5 11 | 55 57 32 |
| CLAIRVAUX WOODRIDGE | 24 24 | 11 10 | 7 2 | 6 12 | 47 41 | 32 49 | 32 | IPSW KNIGHTS 23 7 5 11 BRISBANE CITY 23 7 2 14 | 30 53 26 52 68 23 |
| BAYSIDE UTD | 24 | 9 | 2 | 13 | 33 | 56 | 29 | ALBANY CREEK 22 6 4 12 | 32 71 22 |
| PINE HILLS LOGAN CITY KINGS | 24 | 8 8 | 4 | 12 13 | 41 40 | 55 49 | 28 27 | EASTS PINEAPPLE 23 5 6 12 SAMFORD 23 4 3 16 | 48 82 21 30 84 15 |
| PARK RIDGE | 24 | ° 7 | 2 | 15 | 35 | 63 | 23 | OXLEY UTD 23 4 2 17 | 30 85 14 |
| MOOROONDU | 24 | 7 | 1 | 16 | 49 | 90 | 22 | PINE RIVERS UTD 23 1 4 18 | 29 155 7 |
| | | | | ~ | | | | | ~ |
| Kar Man | | R | | N.B | 1 | 1 | 1 | Ten Martin Martin | B |
| RIFFAIA | | R | FF | AL | | | UF | ALU KUFFALU KU | FALL |
| hereite | | 10 | NGTH | SPORT | | | TRENGT | N SPORTS STRENGTH IN SPORTS STREN | GTH IN SPORTS |
| STHENGTH IN SPORTS | | STRE | | | | | | | |
| and the state of the second state of the secon | - | | - | | | - | | | and the second se |

Rochedale's Taro Urabe proved difficult for Lions' Danny Britton (centre) and Chris Day (right)

Semi Pro Matches (Round 25)

ippidu dediu

Friday August 11

Mitchelton v Grange Thistle 8.30pm - Teralba Park, Mitchelton Albany Creek v Pine Rivers 8.30pm - Wolter Park, Albany Creek

Sunday August 6

North Star v University of Queensland 2.45pm - O'Callaghan Park, Zillmere

The Gap v Newmarket 2.45pm - Walton Bridge Resv, The Gap

Slacks Creek v Acacia Ridge 2.45pm - Usher Park, Daisy Hill

Capalaba v Redlands Utd 2.45pm - John Fredericks Pk, Capalaba Eastern Suburbs v Beenleigh 2.45pm - Heath Park, East Brisbane Olympic Utd v Souths Utd 5pm - Goodwin Park, Yeronga





Rochedale's Michael Legg shoots at goal but Lions' defender Steve Jackson Intervenes

Taringa's Francis Cosson outpaces Bundaberg's

Jacob Noe

Lions' goalle Brett Dickens

in the thick of the aciton

d Ditton

Rovers

Corey Baldock flies high for Bundaberg Waves

Next weekend's Premier League (Round 26)

Saturday August 19 - 7pm

Wynnum Wolves v Taringa Rovers Carmichael Park, Tingalpa

Rochedale Rovers v Mt Gravatt Underwood Park, Rochedale

Sunday August 20

Brisbane City v Bundaberg Waves Spencer Park, Newmarket - 2.45pm

Gold Coast City v Ipswich Knights Palm Beach SC, Palm Beach - 2.45pm

Brisbane Lions v Toowoomba Raiders Lions Stadium, Richlands - 4pm

NORTHERN SEMIPROS AND CONS

The University of Queensland has taken a huge step in securing the 2000 northern premiership, after grinding out a 1-0 victory over fellow premiership contenders Mitchelton last weekend.

While not the most impressive win of the season, the victory has put six points between the students and the remainder of the competition with just three rounds remaining.

Billed as the match that could decide the title, the students needed to rally following a comprehensive 4-1 loss to Pine Rivers the previous week.

That earlier loss allowed Mitchelton, Rivers and last year's premiers North Star right back into the premiership race, but the three points gained from the Mitchelton victory has given University some breathing space in the closing stages of the season.

It also means the students really just need to win one more match to secure the premiership.

North Star leapfrogged Mitchelton to move into second spot on goal differences, after hammering Newmarket 4-0.

The current title holders will have the chance to peg back University's lead, when they host the students this Sunday afternoon.

Anything other than a win for North Star will mean ultimate failure in the club's quest for back to back premierships.

A loss to the students would hand University the crown, with the students virtually assured of the title because of superior goal difference.

A draw on the other hand would ensure North Star remained six points behind the ladder leaders with only two matches to play.

With so much riding on the match and North Star currently enjoying an excellent run of form, the Zillmere lads would have to go into Sunday's clash as slight favourites.

One team that will be praying for a University loss or even a draw between the two sides, is Mitchelton, the team that let the students slip from its grasp last weekend. Mitchy's run home is fairly good, with the club meeting Grange Thistle this Friday night at Teralba Park and hosting Albany Creek in the final round.

The tough one for the club will be the round 26 encounter against Pine Rivers at Wendy Alison Park.

The Mitchelton boys would have to take maximum points from these matches and rely on several other results to go their way, to have the slightest hope of taking out the premiership.

Nonetheless, mathematically Mitchelton remains a premiership chance.

Rivers appear to be coming home in a flood, with the club enjoying its second big win on the trot last weekend, downing Grange 4-0.

Still seven points behind University, the premiership looks to be an uphill battle for Rivers, which travel to Albany Creek on Friday night, before clashing with Mitchelton and North Star in the finals rounds.

Like Mitchelton and North Star, Rivers' must also rely on other results to decide its final standing.

And the club cannot expect to have things all its way against Albany Creek this weekend, following the Creek's confidence boosting 4-1 victory at North Pine last weekend.

But while all of the top four clubs continue to battle for the title, the bottom line is that should University defeat North Star this Sunday, the students will win the crown.

Goal difference should see them home after a victory over North Star, however a draw against either The Gap or North Pine in the remaining rounds would seal it.

With all of the interest now focussed on the top half of the table, it's easy to forget there is one other match to be played this weekend between The Gap and Newmarket on Sunday.

Consistency has been a problem for both of these clubs throughout the season, but on their day, both can play marvelous football and fans can expect a very entertaining encounter.

SOUTHERN SEMIPROS AND CONS

Despite not even taking the field last weekend, Eastern Suburbs has maintained its unbeatable 15 point lead atop the southern semi-pro ladder.

Rocklea's shock 3-2 loss to Acacia Ridge ensured the Tigers remained five clear victories ahead of the rest of the competition, even though the club was inactive with a bye.

After wrapping up the premiership several weeks ago, the Tigers have been in cruise control in the latter stages of the season.

They have dropped several points and even suffered a loss to Capalaba a fortnight ago, however the club should be refreshed from its week off and fans could be in for a rugby scoreline when the Tigers host Beenleigh on Sunday afternoon.

The Beenleigh Lions have been on the end of a succession of hidings this year and last week succumbed 7-2 to Olympic United.

Things will probably not get any better for the club this weekend, despite the current lack of urgency being displayed by Eastern Suburbs.

Not surprisingly, the Tigers have the best attacking record in the competition and the second best defensive record. In contrast, Beenleigh has scored just 20 goals all year and let in 125, and that makes for a very lop-sided affair at Heath Park on Sunday afternoon.

And while the southern title race is over, interest is still strong amongst the next five clubs on the competition table.

Amazingly, just four points separate second spot from sixth spot, with a single point being the difference between second and fifth.

With spots set to be at a premium for any combined semi-pro competition next year, the minor placings have now taken on major significance, despite the fact that there will be no finals series.

Souths United shot back to second spot on the ladder after last weekend's 2-1 victory over Capalaba, however Rocklea remains on equal points with Souths on 35. Percentage is the only thing separating the two clubs at present.

Olympic and Acacia Ridge are a further point behind Souths and Rocklea, with both having the chance this weekend to go past Rocklea, who will sit out of fixtures with a bye.

Further back on 31 points is sixth placed Capalaba, a club which has been in a little bit of turmoil this year, yet incredibly could still finish in second spot, should results go its way.

The Bulldogs have a fairly tough run home though, beginning with this Sunday's derby match against rival bayside club Redlands United, which has undergone a mini revival in the past couple of months.

Redlands is coming off a 1-1 draw with Slacks Creek and has had the wood on Capalaba this year, so despite the two clubs positions on the table, this match is one that could go either way.

The other interesting clash at the weekend, is the match between Olympic and Souths United at Goodwin Park on Sunday.

Again these are two sides that have developed a fairly fierce rivalry over the years and both are fighting for respect and a possible top two finish for the year.

Olympic's big win over Beenleigh last weekend was a good warmup for this match, but Souths certainly have had a tougher preparation after grinding out a 2-1 victory over Capalaba.

In the only other southern match this weekend, topsy-turvey Acacia Ridge will travel to Slacks Creek, on the back of a very impressive win over Rocklea United.

Another victory for the Ridge in this match and some favourable results in other games, could see the club move as high as second spot after the weekend of fixtures, with just two rounds remaining.

Brisbane North & District Junior Tables These tables are unofficial and are yet to be verified by the BNDJSA. Some results were not available at time of printing

| THESE LADIES AT | e unon | illiai a | nu are | s yet to | ne vei | meu | by the | e BNDJSA. Some results v | | oravai | | at time | or pri | iting |
|--------------------------|--------|----------|--------|------------------------|--------|-----|--------|--------------------------|----------|--------|-----|---------|----------|----------------|
| Under 11 Division 1 | P | W | D | L | F | A | Pts | Under 12 Division 1 | P | W | D | L | F | A Pts |
| The Gap | 14 | 14 | 0 | 0 | 72 | 7 | 42 | Pine Rivers | 18 | 14 | 2 | 2 | 52 | 20 44 |
| Pine Rivers | 14 | 10 | 1 | 3 | 43 | 14 | 31 | Pine Hills | 18 | 14 | 1 | 3 | 64 | 12 43 |
| Albany Creek | 14 | 9 | 2 | 3 | 37 | 16 | 29 | The Gap | 18 | 9 | 6 | 3 | 33 | 11 33 |
| North Star | 14 | 6 | 0 | 8 | 20 | 22 | 18 | Taringa | 18 | 10 | 3 | 5 | 33 | 21 33 |
| Samford | 14 | 3 | 5 | 6 | 15 | 41 | 14 | Albany Creek | 18 | 9 | 5 | 4 | 36 | 19 32 |
| Taringa | 14 | 3 | 3 | 8 | 11 | 29 | 12 | Mitchelton | 18 | 6 | 3 | 9 | 16 | 26 21 |
| Pine Hills | 14 | 2 | 2 | 10 | 11 | 33 | 8 | North Star | 18 | 6 | 2 | 10 | 24 | 29 20 |
| Moggill | 14 | 2 | 1 | 11 | 16 | 63 | 7 | Samford | 18 | 5 | 1 | 12 | 24 | 43 16 |
| SAR IN SHARES | | | | | | | | Brisbane Toro | 18 | 3 | 1 | 14 | 13 | 68 10 |
| Under 11 Division 2 | Р | W | D | L | F | A | Pts | Kenmore | 18 | 1 | 2 | 15 | 9 | 55 5 |
| Peninsular Power | 14 | 8 | 4 | 2 | 23 | 13 | 28 | | | | | | | |
| Pine Rivers | 14 | 7 | 3 | 4 | 15 | 8 | 24 | Under 12 Division 2 | P | W | D | L | F | A Pts |
| North Pine | 14 | 7 | 2 | 5 | 27 | 12 | 2 | Bardon | 14 | 10 | 3 | 1 | 46 | 16 33 |
| Bardon | 14 | 6 | 5 | 3 | 23 | 16 | 23 | Moggill | 14 | 10 | 1 | 3 | 41 | 13 31 |
| The Gap | 14 | 7 | 2 | 5 | 16 | 9 | 23 | Brisbane City | 14 | 8 | 3 | 3 | 39 | 14 27 |
| Kenmore | 14 | 7 | 2 | 5 | 16 | 19 | 23 | Narangba | 14 | 8 | 3 | 3 | 33 | 19 27 |
| Grange Thistle | 14 | 2 | 4 | 8 | 13 | 22 | 10 | Peninsular Power | 14 | 5 | 1 | 8 | 16 | 31 16 |
| Samford | 14 | 0 | 2 | 12 | 8 | 42 | 2 | Westside | 14 | 3 | 4 | 7 9 | 21 14 | 35 13 36 9 |
| | | | | | | | | Pine Rivers | 14 | 2 | 32 | 12 | 14 | 36 9 56 2 |
| Under 11 Division 3 | Р | w | D | L | F | A | Pts | Northern Suburbs | 14 | 0 | 2 | 12 | 10 | 56 2 |
| | 14 | 10 | 2 | 2 | 27 | 11 | 32 | Under 10 Division 9 | р | w | D | L | F | A Pts |
| Mitchelton | 14 | 10 | 1 | 2 | 39 | 16 | 31 | Under 12 Division 3 | | | 1 | | | |
| Narangba Albany Creek | 14 | 8 | 2 | 4 | 23 | 13 | 26 | Newmarket | 15 15 | 8 7 | 4 | 6 4 | 28 30 | 17 25 25 25 |
| Bardon | 14 | 6 | 3 | 4 5 | 36 | 21 | 21 | Pine Rivers | 15 | 7 | 4 | 4 | 21 | 25 25 19 25 |
| North Star | 14 | 6 | 1 | 7 | 20 | 22 | 19 | Pine Hills | 15 | 7 | 4 | 4 5 | 26 | 19 25 |
| Grange Thistle | 14 | 3 | 3 | 8 | 12 | 33 | 12 | The Gap | 15 | 5 | 6 | 5 4 | 20 | 20 21 |
| Pine Hills | 14 | 4 | 0 | 10 | 12 | 36 | 12 | Brighton | 15 | 0 | 4 | 11 | 10 | 40 4 |
| Peninsular Power | 14 | 2 | 2 | 10 | 10 | 27 | 8 | Taringa | 15 | 0 | + 4 | - 11 | 10 | 40 4 |
| reninsular rower | 14 | - | 2 | 10 | 10 | 21 | 0 | Under 12 Division 4 | Р | W | D | L | F | A Pts |
| | | | | | | | _ | Northern Suburbs | 14 | 12 | 1 | 1 | 33 | 10 37 |
| Under 11 Division 4 | P | W | D | L | F | A | Pts | Redcliffe PCYC | 14 | 9 | 12 | 3 | 28 | 10 37 |
| North Pine | 14 | 13 | 0 | 1 | 64 | 7 | 39 | Toowong | 14 | 9 | 2 | 3 | 23 | 14 29 |
| Virginia | 14 | 13 | 0 | 1 | 54 | 7 | 39 | Grange Thistle | 14 | 5 | 2 | 7 | 20 | 18 17 |
| Pine Hills | 14 | 7 | 2 | 5 | 36 | 26 | 23 | North Pine | 14 | 5 | 1 | 8 | 16 | 20 16 |
| Bardon | 14 | 5 | 3 | 6 | 24 | 26 | 18 | Peninsular Power | 14 | 4 | 3 | 7 | 16 | 29 15 |
| Newmarket | 14 | 4 | 4 | 6 | 10 | 24 | 16 | Albany Creek | 14 | 3 | 2 | 9 | 15 | 23 11 |
| The Gap | 14 | 3 | 4 | 7 | 16 | 33 | 13 | Brisbane City | 14 | 2 | 1 | 11 | 12 | 35 7 |
| Moggill | 14 | 3 | 2 | 9 | 9 | 37 | 11 | Dribbano ony | 3.65 | | | | 12 | 00 / |
| Grange Thistle | 14 | 0 | 1 | 13 | 4 | 57 | 1 | Under 12 Division 5 | Р | W | D | L | F | A Pts |
| | | | | | | | | Westside | 11 | 8 | 1 | 2 | 28 | 12 25 |
| Under 11 Division 5 | P | W | D | L | F | A | Pts | Mitchelton | 11 | 8 | Ó | 3 | 31 | 10 24 |
| Ridge Hills | 16 | 15 | 0 | 1 | 67 | 16 | 45 | Narangba | 11 | 6 | 2 | 3 | 27 | 18 20 |
| Redcliffe PCYC | 16 | 13 | 1 | 2 | 74 | 15 | 4 | North Star | 11 | 6 | 1 | 4 | 25 | 16 19 |
| Brighton | 16 | 9 | 1 | 6 | 53 | 37 | 28 | Samford | 11 | 2 | 4 | 5 | 12 | 22 10 |
| Peninsular Power | 16 | 8 | 3 | 5 | 38 | 25 | 2 | Moggill | 11 | 1 | 2 | 8 | 12 | 43 5 |
| Albany Creek | 16 | 7 | 2 | 7 | 36 | 31 | 23 | Taringa | 6 | 0 | 0 | 6 | 4 | 18 0 |
| Samford | 16 | 6 | 3 | 7 | 39 | 30 | 21 | 5 | | | | | | |
| Taringa | 16 | 4 | 2 | 10 | 25 | 42 | 14 | Under 12 Division 6 | P | W | D | L | F | A Pts |
| Narangba | 16 | 4 | 0 | 12 | 13 | 44 | 12 | Virginia | 15 | 13 | 1 | 1 | 52 | 4 40 |
| North Star | 16 | 0 | 0 | 16 | 1 | 106 | 0 | Ridge Hills | 15 | 10 | 2 | 3 | 21 | 11 32 |
| | | | | | | | | The Gap | 15 | 6 | 3 | 6 | 14 | 18 21 |
| Under 11 Division 6 | P | W | D | L | F | A | Pts | Kenmore | 15 | 5 | 3 | 7 | 13 | 25 18 |
| Pine Rivers | 18 | 16 | 1 | 1 | 74 | 11 | 49 | Bardon | 15 | 2 | 4 | .9 | 10 | 23 10 |
| Westside | 18 | 14 | 0 | 4 | 51 | 18 | 42 | Pine Hills | 15 | 1 | 3 | 11 | 4 | 33 6 |
| Virginia | 18 | 10 | 3 | 5 | 40 | 19 | 33 | | | | | | | endities |
| The Gap Purple | 18 | 9 | 4 | 5 | 30 | 27 | 31 | Under 12 Division 7 | P | W | D | L | F | A Pts |
| Pine Hills | 18 | 9 | 2 | 7 | 42 | 34 | 29 | Deception Bay | 15 | 14 | 0 | 1 | 58 | 14 42 |
| Redcliffe PCYC | 18 | 6 | 2 | 10 | 44 | 48 | 20 | Pine Rivers | 15 | 12 | 0 | 3 | 43 | 14 36 |
| Mitchelton | 18 | 4 | 5 | 9 | 25 | 45 | 17 | New Farm | 15 | 9 | 1 | 5 | 32 | 32 28 |
| The Gap Gold | 18 | 4 | 2 | 12 | 16 | 50 | 14 | Toowong | 15 | 3 | 2 | 10 | 23 | 27 11 |
| Albany Creek | 18 | 4 | 1 | 13 | 23 | 42 | 13 | Newmarket | 15 | 3 | 1 | 11 | 12 | 31 10 |
| Bardon | 18 | 4 | 0 | 14 | 20 | 71 | 12 | Westside | 15 | 2 | 0 | 13 | 2 | 52 6 |
| | | | - | the state of the state | 120.00 | | | | | | - | | - | |

Brisbane North & District Junior Tables

| These tables at | e unon | iciai a | nu are | yer to | ne ve | meu | by the | BNDJSA. Some results | were m | u avai | | at time | orpri | ining |
|--------------------------|-----------|---------|--------|--------|-------|-----|--------|--|----------|--------|-----|----------|----------|----------------|
| Under 13 Division 1 | P | W | D | L | F | A | Pts | Under 15 Division 1 | P | W | D | L | F | A Pts |
| Taringa | 15 | 10 | 4 | 1 | 28 | 8 | 34 | Rochedale | 17 | 14 | 3 | 0 | 54 | 8 45 |
| Albany Creek | 15 | 9 | 3 | 3 | 30 | 10 | 30 | Souths United | 16 | 10 | 4 | 2 | 41 | 12 34 |
| Peninsular Power | 15 | 8 | 3 | 4 | 25 | 11 | 27 | Slacks Creek | 17 | 10 | 2 | 5 | 35 | 25 32 |
| Pine Hills | 15 | 6 | 4 | 5 | 14 | 13 | 22 | Brisbane Lions | 15 | 10 | 0 | 5 | 43 | 20 30 |
| The Gap | 15 | 2 | 2 | 11 | 7 | 30 | 8 | Albany Creek | 17 | 7 | 3 | 7 | 35 | 34 24 |
| Pine Rivers | 15 | 0 | 4 | 11 | 7 | 39 | 4 | Ipswich Knights | 16 | 6 | 2 | 8 | 29 | 31 20 |
| Contraction of the first | | | | | | | | Brisbane City | 15 | 6 | 1 | 8 | 24 | 40 19 |
| Under 13 Division 2 | P | W | D | L | F | A | Pts | Brisbane Toro | 17 | 5 | 3 | 9 | 26 | 41 18 |
| Grange Thistle | 15 | 13 | 0 | 2 | 50 | 21 | 39 | Peninsular Power | 17 | 3 | 0 | 14 | 20 | 58 9 57 5 |
| Albany Creek | 15 | 8 | 1 | 6 | 43 | 35 | 25 | Brighton | 17 | 1 | 2 | 14 | 19 | 57 5 |
| Brisbane City | 15 | 7 | 3 | 5 | 42 | 36 | 24 | | | | | | | 1.00 |
| Bardon | 15 | 6 | 2 | 7 | 37 | 27 | 20 | Under 15 Division 2 | P | W | D | L | F | A Pts |
| Samford | 15 | 4 | 5 | 6 | 28 | 37 | 17 | Rochedale | 21 | 16 | 4 | 1 | 62 | 24 52 |
| The Gap | 15 | 1 | 1 | 13 | 20 | 64 | 4 | Mt Gravatt | 21 | 13 | 4 | 4 | 92 | 43 43 |
| | | | | | | | | Grange Thistle | 21 | 13 | 3 | 5 | 58 | 30 42 |
| Under 13 Division 3 | P | W | D | L | F | A | Pts | Souths United | 21 | 12 | 5 | 4 | 56 | 27 41 |
| Taringa | 15 | 14 | 1 | 0 | 51 | 10 | 43 | Redlands | 20 | 12 | 2 | 6 | 49 | 31 38 |
| Peninsular Power | 15 | 10 | 0 | 5 | 35 | 20 | 30 | Park Ridge | 21 | 10 | 5 | 6 | 71 | 50 35 |
| Albany Creek | 15 | 5 | 3 | 7 | 22 | 22 | 18 | Ipswich City | 21 | 7 | 3 | 11 | 30 | 43 24 |
| North Pine | 15 | 3 | 5 | 7 | 16 | 31 | 14 | Beenleigh | 20 | 8 | 0 | 12 | 42 | 63 24 |
| Pine Hills | 15 | 3 | 3 | 9 | 15 | 29 | 12 | Albany Creek | 21 | 5 | 3 | 13 | 32 | 66 18 |
| Pine Rivers | 15 | 3 | 2 | 10 | 18 | 45 | 11 | Narangba | 21 | 4 | 2 | 15 | 31 | 56 14 |
| | | | | | | | | Mitchelton | 19 | 4 | 1 | 14 | 22 | 62 13 |
| Under 13 Division 4 | P | W | D | L | F | A | Pts | Pine Rivers | 21 | 3 | 2 | 16 | 25 | 75 11 |
| Narangba | 14 | 11 | 1 | 2 | 61 | 18 | 34 | | | | | | | 2354 1 FF |
| North Star | 14 | 9 | 3 | 2 | 40 | 16 | 30 | Under 15 Division 0 | Р | w | D | L | F | A Pts |
| Redcliffe PCYC | 14 | 8 | 2 | 4 | 38 | 34 | 26 | Under 15 Division 3 | | 15 | _ | 1 | 114 | 18 47 |
| Westside | 14 | 5 | 6 | 3 | 33 | 13 | 21 | Kenmore | 18 18 | 15 | 23 | 1 | 114 | 18 47 |
| Ridge Hills | 14 | 5 | 5 | 4 | 25 | 23 | 20 | Pine Hills The Gap | 18 | 14 | 2 | 3 | 113 | 21 41 |
| Grange Thistle | 14 | 5 | 1 | 8 | 17 | 31 | 16 | Peninsular Power | 18 | 13 | 2 | 3 | 102 | 31 41 |
| The Gap | 14 | 2 | 0 | 12 | 15 | 59 | 6 | Albany Creek | 18 | 8 | 0 | 10 | 49 | 57 24 |
| Northern Suburbs | 14 | 1 | 2 | 11 | 17 | 52 | 5 | Newmarket | 18 | 6 | 2 | 10 | 38 | 77 20 |
| | | | | | | | | Westside | 17 | 5 | 1 | 11 | 41 | 100 16 |
| Under 14 Division 1 | P | W | D | L | F | A | Pts | Grange Thistle | 18 | 3 | 3 | 12 | 19 | 90 12 |
| Mitchelton | 15 | 12 | 1 | 2 | 52 | 15 | 37 | Pine Rivers | 17 | 3 | 1 | 13 | 29 | 101 10 |
| Albany Creek | 15 | 12 | 1 | 2 | 63 | 32 | 37 | Redcliffe PCYC | 18 | 0 | 2 | 16 | 18 | 123 2 |
| Pine Rivers | 15 | 8 | 1 | 6 | 37 | 25 | 25 | | | | | | | 2.00.755 |
| The Gap | 15 | 4 | 5 | 6 | 29 | 35 | 17 | | | | | | | States and |
| North Star | 15 | 3 | 1 | 11 | 30 | 62 | 10 | Under 17 Division 1 | P | W | D | L | F | A Pts |
| Peninsular Power | 15 | 1 | 1 | 13 | 24 | 66 | 4 | Mitchelton | 15 | 12 | 1 | 2 | 63 | 22 37 |
| | | | | | | | | Pine Hills | 15 | 11 | 1 | 3 | 55 | 18 34 |
| Under 14 Division 2 | Р | W | D | L | F | A | Pts | Brisbane City | 14 | 9 | 2 | 3 | 50 | 17 29 |
| Taringa | 14 | 13 | 1 | 0 | 63 | 7 | 40 | Brisbane Toro | 14 | 9 | 1 | 4 | 53 | 23 28 |
| Bardon | 14 | 10 | 3 | 1 | 86 | 21 | 33 | Pine Rivers | 15 | 6 | 3 | 6 | 32 | 42 21 |
| New Farm | 14 | 9 | 1 | 4 | 47 | 22 | 28 | The Gap | 15 | 4 | 1 2 | 10 10 | 22 29 | 44 13 51 11 |
| Ridge Hills | 14 | 6 | 1 | 7 | 33 | 36 | 19 | Taringa | 15 | 3 | | | | |
| Peninsular Power | 14 | 6 | 1 | 7 | 26 | 37 | 19 | Peninsular Power | 15 8 | 3 | 1 | 11 8 | 25 | 50 10 |
| Pine Rivers | 14 | 5 | 0 | 9 | 38 | 46 | 15 | New Farm | 0 | 0 | 0 | 8 | 1 | 63 0 |
| Moggill | 14 | 2 | 1 | 11 | 14 | 68 | 7 | | | | | | | 6.000 110 |
| Northern Suburbs | 14 | 1 | 0 | 13 | 11 | 81 | 3 | Under 17 Division 2 | P | W | D | L | F | A Pts |
| - All Sel ar inch. | | | | | | | | Pine Hills | 20 | 16 | 2 | 2 | 97 | 14 50 |
| Under 14 Division 3 | Р | W | D | L | F | A | Pts | Mitchelton | 20 | 15 | 2 | 3 | 94 | 26 47 |
| Brighton | 16 | 14 | 0 | 2 | 71 | 14 | 42 | Redcliffe PCYC | 20 | 14 | 3 | 3 | 81 | 32 45 |
| Mitchelton | 16 | 13 | 0 | 3 | 88 | 16 | 39 | Albany Creek | 20 | 14 | 3 | 3 | 67 | 24 45 |
| Pine Hills | 16 | 10 | 1 | 5 | 51 | 32 | 31 | Bardon | 19 | 9 | 2 | 8 | 56 | 38 29 |
| North Pine | 16 | 9 | 2 | 5 | 72 | 34 | 29 | Brighton | 19 | 9 | 1 | 9 | 77 | 53 28 |
| The Gap | 16 | 9 | 1 | 6 | 59 | 52 | 28 | Samford | 20 | 7 | 2 | 11 | 52 | 82 23 |
| North Star | 16 | 6 | 2 | 8 | 50 | 33 | 20 | North Pine | 20 | 7 | 1 | 12 | 52 | 67 22 |
| Narangba | 16 | 4 | 2 | 10 | 25 | 42 | 14 | Narangba | 19 | 7 | 0 | 12 | 49 | 74 21 |
| Ridge Hills | 16 | 2 | 0 | 14 | 11 | 119 | 6 | Moggill | 20 | 1 | 0 | 19 | 26 | 122 3 |
| Bardon | 16 | 1 | 0 | 15 | 15 | 100 | 3 | Ridge Hills | 19 | 1 | 0 | 18 | 19 | 138 3 |
| | ALC: LINE | 1000 | | | | | | the second s | - | | | | | |

Brisbane Southern Districts Junior Tables

| Pith P W D L F A Pits Pith Pit D L A Pits Pachadade 17 11 1 5 40 18 Sheck Creek 17 16 10 78 8 49 93 Slacks Creek 17 10 1 6 39 30 31 Mt Gravatt 17 7 2 8 22 27 <td< th=""><th>THOSE tables are</th><th>anom</th><th>onan an</th><th>a are</th><th>1</th><th></th><th></th><th>SSDJSA. SUITE TESUIIS</th><th></th><th></th><th>1. 1. 1. 1. 1. 1.</th><th>and the second</th><th></th><th></th></td<> | THOSE tables are | anom | onan an | a are | 1 | | | SSDJSA. SUITE TESUIIS | | | 1. 1. 1. 1. 1. 1. | and the second | | |
|--|--|------|---------|-------|------|-----|---|--|----|----|-------------------|----------------|----|-------|
| Pachadale 17 13 1 3 4.7 23 4.0 St Bernadines 17 16 1 0 4 58 93 Wynum 16 10 1 5 40 18 34 Stacks Creek 17 11 2 4 58 93 93 Capalaba 17 7 4 6 34 28 25 Claivaux 17 7 2 8 28 21 93 Brisbane Lions 17 5 4 8 32 45 19 Rediands 17 2 3 12 6 40 9 1 1 7 2 8 6 40 9 1 1 7 2 8 10 10 11 11 11 11 11 11 11 11 11 11 11 11 11 11 11 11 11 11 < | II11 Div 1 | p | W | n | 1 | F | A Pts | U11 Div 6 | P | W | D | L | F | A Pts |
| nedlands if 11 1 5 40 18 24 31 Slacks Creek 17 13 0 4 68 15 Slacks Creek 17 10 1 5 44 83 30 31 Mt Gravatt 17 18 3 6 27 27 28 31 24 18 32 18 32 18 32 18 32 19 33 34 34 32 18 32 19 33 34 35 34 | | | | | | | | | 17 | 16 | 1 | 0 | 78 | 8 49 |
| mynnum is 10 1 5 41 24 31 Souths Utd 17 11 2 4 6 27 27 Capalaba 17 7 4 6 34 28 Claivaux 17 7 2 8 27 27 Capalaba 17 7 2 7 2 8 27 27 27 Diskance 17 5 4 8 32 25 6 Beenleigh 8 4 2 2 8 5 14 M Gravatt 17 2 4 11 9 34 10 10 8 4 2 2 8 6 0 7 7 3 7 7 Berkindigh 16 13 1 2 79 25 40 Graenabah 17 11 3 3 45 63 63 77 Beenhelig | | | | | | | and the second se | | 17 | 13 | 0 | 4 | 58 | 19 39 |
| Sacks Creak if if< if< if< | | | | | | | | | | 11 | 2 | 4 | 36 | 8 35 |
| Capataba 17 7 4 6 34 28 Claivaux 17 7 2 8 28 29 Brisbane Lions 17 5 4 8 31 20 Olympic 17 5 4 8 32 25 15 Beenleigh 8 4 2 2 8 5 14 Mi Gravatt 17 2 4 12 9 31 10 20 30 15 Beenleigh 8 4 12 2 5 50 7 Mi Gravatt 17 2 4 14 2 7 2 3 27 3 27 3 27 3 27 3 3 45 16 6 6 3 5 32 3 3 27 23 3 27 23 3 27 23 3 27 23 3 27 23 3 | | | | | | | | | | | | 6 | 27 | 27 27 |
| Base index 16 7 2 7 2 8 12 Oympic 17 5 4 8 12 Oympic Brick hale 17 5 4 8 2 5 Beadlands 17 5 4 8 12 8 6 14 Brick halp 17 4 1 12 13 14 12 5 6 6 17 Ing Knights 17 2 4 11 9 34 10 Ips Knights 17 1 1 17 1 1 17 1 1 17 1 1 1 17 1 1 1 18 11 1 3 3 17 11 1 <th1< th=""> 1 1</th1<> | | | | | | | | | | 7 | 2 | 8 | 26 | 29 23 |
| Bisbane Lions 17 5 2 4 18 32 46 19 Rediands 17 5 2 0 16 36 17 Park Ridge 17 4 1 12 19 41 13 ps kniphts 17 2 2 8 6 40 9 1 1 2 6 40 9 1 1 1 12 6 40 9 1 1 1 12 6 40 9 1 1 1 12 6 40 9 1 1 1 12 6 40 9 1 1 7 3 27 2 4 10 14 14 14 18 4 10 7 11 1 4 13 14 6 10 12 14 4 32 34 20 34 21 21 14 4 21 23 | | | | | | | | | | | | | | |
| Park Ridge 17 4 3 10 20 35 15 Beenleigh 8 4 4 2 8 5 14 Mi Gravatt 17 2 4 11 9 34 10 Ipskinch City 17 1 4 5 60 7 3 27 4 U11 Dir 2 1 3 3 7 92 54 Capalaba 17 11 4 50 17 37 Redlands 16 11 1 4 44 18 34 Graenbank 17 11 2 4 50 15 Feedbank 17 11 2 4 45 16 21 13 17 44 14 24 20 36 Capalaba 17 1 14 9 4 7 33 27 22 Centenary 16 2 1 38 52 7 <td< td=""><td></td><td></td><td></td><td></td><td></td><td></td><td></td><td></td><td></td><td></td><td></td><td></td><td></td><td></td></td<> | | | | | | | | | | | | | | |
| Park Rudge 17 2 3 10 pack Rudghts 17 2 3 11 9 34 10 pack Rudghts 17 1 4 12 6 6 0 9 UII Biv 2 Leganholme 16 13 1 2 79 25 40 Capalaba 17 1 4 4 10 7 3 27 4 UII Biv 2 Edenads 17 11 3 3 47 20 36 Greenbank 17 11 3 3 47 20 66 Capalaba 17 11 3 3 47 20 70 Capalaba 17 11 3 3 47 20 70 71 11 1 4 43 17 13 4 43 13 14 14 14 14 14 14 14 14 14 14 14 14 14 | | | | | | | | | | | | | | |
| Interating pick Knights 17 2 4 11 9 34 10 pswinth City Moreondu 17 1 4 1 7 3 27 4 U11 Div 2 St Bernardines 17 12 1 4 50 17 37 3 27 4 U11 Div 2 1 3 3 70 25 40 Gapalaba 17 11 4 4 50 17 37 Beenleign 16 10 2 4 53 26 27 Wynnum 17 11 1 5 49 23 34 Suths U1d 16 8 2 10 13 55 7 Annerley 17 2 1 14 9 44 7 35 26 8 66 10 2 11 15 35 11 10 3 4 27 | | | | | | | | | | | | | | |
| pips kingins in in< | | | | | | | | | | | | | | |
| U1 Div 2 U2 U3 < | ips Knights | 17 | 2 | 4 | | 9 | 34 10 | | | | | | | |
| U11 Div 2 Companyoine 16 1 1 1 1 4 5 1 7 | | | | | | | | | 9 | | | ' | 0 | 21 4 |
| Logancholme 16 13 1 2 79 25 40 Capalaba 17 11 4 2 2 36 7 37 Beenleigh 16 11 1 3 3 47 20 36 Greenbank 17 11 3 4 2 2 36 7 37 Beenleigh 16 11 1 4 41 18 34 Greenbank 17 11 1 4 2 4 42 3 34 Brochedale 16 10 2 4 5 39 25 27 Wynnum 17 11 1 5 49 23 34 Souths Uld 16 8 2 6 41 35 26 Centenary 17 6 2 9 18 24 20 Park Ridge 16 4 2 10 17 44 14 Park Ridge 17 3 1 13 14 66 10 Wynnum 16 2 1 13 17 45 7 Capalaba 16 2 1 13 8 52 7 Capalaba 16 2 1 13 8 52 7 Capalaba 16 2 1 13 8 52 7 Brochedale 17 2 1 14 9 44 7 Annerley 17 8 4 2 8 33 Slacks Creek 17 13 1 3 8 48 72 7 Brochedale 17 10 3 4 27 24 33 Ull Div 3 Ull Div 3 Ull Div 3 Ull Div 4 14 2 8 4 53 16 55 Bethania 17 13 1 3 68 16 40 Redands 17 10 3 4 27 24 33 Jinboomba 17 7 2 8 8 30 28 23 Jps Krights 17 10 3 4 27 24 33 Jinboomba 17 7 2 8 8 30 28 23 Jps Krights 17 10 3 5 4 32 7 44 25 8 Divborba 17 7 3 7 3 7 44 25 8 Divborba 17 7 3 7 1 4 1 2 4 8 31 16 35 Bethania 17 4 1 2 8 8 20 7 42 33 Jinboomba 17 7 2 8 8 30 28 23 Jps Krights 17 10 2 5 4 4 32 24 29 Side Eagles 17 5 1 1 12 24 13 16 40 Capalaba 17 18 2 7 44 25 20 24 John Paul Coll 17 2 0 15 15 82 6 Donnorma 17 7 2 8 8 30 28 23 Jps Krights 17 10 2 5 5 1 44 25 24 20 Calega Uld 17 1 2 14 15 57 5 Capalaba 16 11 1 4 41 19 34 Rochedale 17 10 2 5 14 34 Mt Gravatt 17 3 3 1 63 18 42 Beenleigh 17 7 7 2 8 19 25 23 Rochedale 17 13 3 3 1 63 18 42 Beenleigh 17 7 7 2 8 19 25 23 Rochedale 17 13 1 3 2 12 86 Div 10 10 4 Mt Gravatt 17 7 10 2 5 7 7 88 29 26 Capalaba 16 11 1 4 41 19 34 Rochedale 16 11 1 4 4 41 19 34 Rochedale 16 11 1 4 4 41 19 34 Rochedale 16 11 1 4 4 41 19 34 Rochedale 17 12 2 13 16 43 5 Conleges Uld 17 7 5 7 7 11 25 20 14 25 Capalaba 16 11 1 4 4 14 19 34 Rochedale 17 12 2 13 16 43 5 Souths Uld 18 9 4 5 23 13 31 Souths Uld 17 9 2 6 18 27 Cantran 17 8 2 7 88 29 26 Cantenary 17 8 3 6 7 18 29 Rochedale 18 9 4 5 23 13 31 Souths Uld 17 9 2 6 18 42 Canalaba 18 11 1 6 41 12 5 14 Park Ridge 18 9 4 5 23 13 31 | li11 Div 2 | | | | | | 28 10 Stor | | 17 | 10 | 4 | 4 | FO | 17 27 |
| math and sendel in the sendel in th | | 16 | 13 | 1 | 2 | 79 | 25 40 | | | | | | | |
| Beeneligin 16 11 1 4 41 18 34 Jimboomba 17 11 2 4 43 27 35 Pochedale 16 10 2 4 54 24 23 Jimboomba 17 11 2 4 43 27 35 Souths Utd 16 8 2 6 41 35 26 Centenary 17 6 4 3 27 22 Centenary 16 2 1 13 17 45 7 Rochedale 17 2 1 14 9 44 7 Capalaba 16 2 1 13 8 52 7 Annerley 17 2 1 14 9 44 7 Bediands 17 10 3 4 37 20 35 Stacks Creek 17 1 3 28 24 40 | | | | | | | | and the second | | | | | | |
| Bochedaie 16 10 2 4 54 52 27 Wynnum 17 11 1 5 4 9 23 34 Southa Utd 16 8 3 5 39 25 27 Wynnum 17 16 4 7 33 27 22 1 14 9 44 20 21 13 14 6 10 7 | | | | | | | | | | | | | | |
| Souths Utd 16 8 3 5 39 25 27 Oxient Utd 17 1 1 33 27 22 Centenary 16 8 2 6 41 35 26 Centenary 17 6 4 7 33 27 22 Park Ridge 16 2 1 13 17 44 14 Park Ridge 17 2 1 14 9 44 7 Bayside 9 0 0 9 1 56 0 UII Div3 17 14 10 58 7 Colleges Utd 17 11 2 4 53 Stack Screek 17 13 1 3 68 16 40 Souths Utd 17 8 2 7 44 25 30 John Paul Coll 17 7 1 32 20 15 11 24 36 <t< td=""><td></td><td></td><td></td><td></td><td></td><td></td><td></td><td></td><td></td><td></td><td></td><td></td><td></td><td></td></t<> | | | | | | | | | | | | | | |
| Centenary 16 8 2 6 41 35 24 20 Park Ridge 16 4 2 10 17 44 14 Park Ridge 17 6 2 9 18 24 20 Park Ridge 17 13 17 45 7 Rochedale 17 2 1 14 9 44 7 Capalaba 16 2 1 13 8 52 7 Annerley 17 2 1 14 9 48 19 43 Colleges Utd 17 10 3 4 37 20 33 Slacks Creek 17 13 1 3 59 24 40 Souths Utd 17 10 3 4 27 24 39 Slacks Creek 17 1 13 22 27 21 Logan City 17 8 5 34 32 | | | | | | | | | | | | | | |
| Park Ridge 16 4 2 10 17 44 14 Park Ridge 17 3 1 13 14 66 10 24 10 24 66 10 24 66 10 24 66 10 24 66 10 24 66 10 25 7 3 1 13 14 9 44 7 Bayside 9 0 0 9 1 56 0 0 17 14 1 2 64 43 Colleges Utd 17 11 2 4 53 16 35 66 35 66 35 66 44 44 47 44 43 43 44 44 44 41 9 44 44 44 46 46 46 46 46 46 46 46 46 46 46 47 44 41 47 48 44 41 41 43 41 41 43 41 43 41 <td></td> | | | | | | | | | | | | | | |
| Wynnum 16 2 1 13 17 45 7 Rochedale 17 2 1 14 9 44 7 Capataba 16 2 1 13 8 52 7 Rochedale 17 2 1 14 9 44 7 Capataba 16 2 1 13 8 52 7 Rochedale 17 2 1 14 9 44 7 Colleges U1 0 3 4 37 20 33 55 2 10 3 4 37 20 33 58 24 40 7 13 1 3 66 40 Souths U1d 17 10 3 4 27 24 33 Jimbomba 17 7 3 13 22 24 40 10 24 43 16 11 14 14 14 14 14 14 14 14 14 14 14 14 | | | | | | | | | | | | | | |
| Capalaba 16 2 1 13 8 52 7 Notifiedale 17 2 1 14 10 58 7 Bayside 9 0 0 9 1 56 0 Numeriey 17 2 1 14 10 58 7 Bayside 9 0 0 9 1 56 0 Numeriey 17 2 1 14 10 58 7 Gapalaba 17 11 2 4 33 16 35 Bethania 17 13 1 3 68 16 40 Redlands 17 10 3 4 37 22 33 Stacks Creek 17 13 13 3 68 16 40 Annerley 17 8 3 2 7 44 25 26 John Paul Coll 17 3 11 24 43 16 Brisbane Lions 17 1 2 12 11 18 | | | | | | | | Park Ridge | 17 | | | | | |
| Bayside 9 0 9 1 56 0 Annerley 17 12 1 10 30 7 U11 Div 3 Colleges Ud 17 11 2 4 53 16 35 Bethania 17 13 4 0 84 19 43 Colleges Ud 17 10 3 4 27 24 33 Slacks Creek 17 13 1 3 59 24 40 Souths Ud 17 10 3 4 27 24 33 Jimboomba 17 7 2 8 028 23 Annerley 17 8 5 4 32 24 29 Side Eagles 17 5 1 11 2 80 28 26 6 Brisbane Lions 17 7 3 7 32 30 24 Loganlohme 17 2 0 15 16 82 6 Brisbane Lions 17 1 2 14 15 </td <td></td> <td></td> <td></td> <td></td> <td></td> <td></td> <td></td> <td>Rochedale</td> <td>17</td> <td>2</td> <td>1</td> <td>14</td> <td></td> <td></td> | | | | | | | | Rochedale | 17 | 2 | 1 | 14 | | |
| U11 Div 3 U11 Div 4 U11 Div 5 U11 Div 5 U11 Div 5 U11 Div 5 U11 Div 5 <t< td=""><td></td><td></td><td></td><td></td><td></td><td></td><td></td><td>Annerley</td><td>17</td><td>2</td><td>1</td><td>14</td><td>10</td><td>58 7</td></t<> | | | | | | | | Annerley | 17 | 2 | 1 | 14 | 10 | 58 7 |
| U11 Div 3 Kingsridge 17 13 4 0 84 19 43 U11 Div 3 Colleges Uid 17 11 2 4 53 16 35 Bethania 17 13 1 3 68 16 Reclands 17 10 3 4 27 24 33 Slacks Creek 17 13 1 3 59 24 40 Souths Uid 17 10 2 5 31 16 32 Souths Uid 17 7 2 8 30 28 23 Logan City 17 8 2 7 44 25 26 Souths Uid 17 3 1 13 22 80 10 81 6 Brisbane Lions 17 7 3 7 32 30 22 11 22 14 31 13 32 31 13 32 24 43 Morroundu 17 7 3 2 7 32 32 <td>Bayside</td> <td>9</td> <td>0</td> <td>0</td> <td>9</td> <td>1</td> <td>56 0</td> <td>U11 Div 8</td> <td></td> <td></td> <td></td> <td></td> <td></td> <td></td> | Bayside | 9 | 0 | 0 | 9 | 1 | 56 0 | U11 Div 8 | | | | | | |
| U11 Div 3 Wynnum 17 14 1 2 69 8 43 Colleges Uld 17 11 2 4 53 16 35 Bethania 17 13 1 3 68 43 Redlands 17 10 3 4 27 24 33 Slacks Creek 17 13 1 3 68 16 40 Souths Uld 17 10 2 5 31 16 32 Souths Uld 17 7 2 8 30 28 23 Logan City 17 8 5 4 32 24 29 Side Eagles 17 5 1 11 24 43 16 Annerley 17 7 3 7 32 30 24 Loganoline 17 2 15 15 82 6 Bethania 17 2 15 15 82 6 Baty A3 6 16 11 1 4 19 16 17 | | | | | | | | | 17 | 13 | 4 | 0 | 84 | 19 43 |
| Unive Colleges Utd 17 11 2 4 53 16 35 Bethania 17 13 1 3 68 16 40 Redlands 17 10 3 4 27 24 33 Slacks Creek 17 13 1 3 59 24 40 Souths Utd 17 10 2 5 31 16 32 Souths Utd 17 6 3 8 27 27 21 Logan City 17 8 5 4 32 24 29 Souths Utd 17 6 3 8 27 27 21 Annerley 17 8 7 7 32 30 24 Loganholme 17 2 0 15 15 85 82 7 44 25 26 John Paul Coll 17 2 0 15 16 81 6 82 7 32 30 24 40 10 11 1 3 23 5 <td>1111 Div 9</td> <td></td> <td>69</td> <td>8 43</td> | 1111 Div 9 | | | | | | | | | | | | 69 | 8 43 |
| Colleges Urd 17 11 2 4 33 10 30 Slacks Creek 17 13 1 3 59 24 40 Souths Uld 17 10 3 4 27 24 33 Jimboomba 17 7 2 8 30 28 23 Ips Knights 17 10 2 5 31 16 32 Souths Uld 17 6 3 8 27 24 43 16 17 7 1 11 24 43 16 Logan City 17 8 2 7 44 25 26 John Paul Coll 17 1 13 22 80 10 10 15 15 82 6 Bethania 17 3 2 12 11 37 13 1 15 15 15 16 11 1 4 34 19 34 Rochedale 16 11 1 4 34 19 24 32 32 | | 47 | | 0 | 4 | EO | 16 25 | | | | | | 68 | 16 40 |
| Hediands 17 10 3 4 27 24 33 Jimboomba 17 7 2 8 30 28 23 Jps Knights 17 10 2 5 31 16 32 Souths Utd 17 6 3 8 27 7 7 14 31 11 24 32 Souths Utd 17 6 3 8 27 7 7 7 1 1 2 24 29 Souths Utd 17 6 3 8 27 7 7 1 1 1 8 2 7 44 25 26 John Paul Coll 17 3 1 13 22 80 10 Brisbane Lions 17 7 3 7 32 30 21 11 18 51 14 Colleges Utd 17 2 0 15 10 8 12 36 12 36 12 16 11 14 4 19 34 Bochedale 16 <td></td> | | | | | | | | | | | | | | |
| Souths Utd 17 10 2 5 31 16 32 Souths Utd 17 6 3 8 27 27 21 Logan City 17 8 5 4 32 24 29 Sidde Eagles 17 5 1 11 24 43 16 Annerley 17 8 2 7 44 25 26 John Paul Coll 17 3 1 32 28 01 13 12 24 01 15 15 82 6 Brisbane Lions 17 1 2 14 15 57 5 Capalaba 16 11 3 2 35 12 36 Mooroondu 17 12 2 3 36 12 38 Bethania 17 7 2 8 19 25 20 Capalaba 16 11 1 4 41 19 34 Rediands 17 5 7 21 25 20 22 2 | | | | | | | | | | | | - | | |
| Ips Knights 17 10 2 3 31 03 24 29 Siside Eagles 17 5 1 11 24 43 16 Annerley 17 8 2 7 44 25 26 John Paul Coll 17 3 1 13 22 80 10 Brisbane Lions 17 7 3 7 32 30 24 Loganholme 17 2 0 15 16 81 6 Bethania 17 4 2 11 18 51 14 Colleges Utd 17 2 0 15 10 81 6 Mt Gravatt 17 10 2 14 15 57 5 Gapalaba 16 11 1 4 34 19 34 U11 Div 4 17 13 3 1 63 18 42 Beenleigh 17 7 2 8 19 25 23 23 24 29 18 Rotdeads 17 <td></td> | | | | | | | | | | | | | | |
| Logan City 17 6 3 4 32 25 John Paul Coll 17 3 1 13 22 80 10 Brisbane Lions 17 7 3 7 32 30 24 Loganholme 17 2 0 15 15 62 6 Bethania 17 4 2 11 18 51 14 Colleges Uld 17 2 0 15 15 62 6 Bethania 17 4 2 11 18 51 14 Ull Ull 17 1 2 14 15 57 Capalaba 16 11 1 4 44 94 Brisbane Lions 17 11 1 5 5 7 2 8 19 25 38 12 38 Bethania 17 5 7 21 25 23 23 23 24 25 24 25 23 23 24 25 23 23 25 38 14 | | | | | | | | | | | | | | |
| Annenley 17 6 2 7 44 2 23 20 24 Loganholme 17 2 0 15 15 82 6 Berisbane Lions 17 4 2 11 18 51 14 Colleges Uid 17 2 0 15 15 15 82 6 Bethania 17 4 2 11 18 51 14 Colleges Uid 17 2 0 15 15 82 6 Mooroondu 17 1 2 14 15 57 Capalaba 16 11 1 4 34 19 34 U11 Div 4 17 13 3 1 63 18 42 Beenleigh 17 7 2 8 19 25 23 Oxley Utd 17 18 6 33 29 27 Ips Knights 17 4 8 14 17 17 5 8 14 17 17 17 17 1 | | | | | | | | | | | | | | |
| Displayed Libris 17 4 2 17 18 51 14 Colleges Utd 17 2 0 15 10 81 6 Mt Gravatt 17 3 2 12 11 37 11 U12 Div 1 11 3 2 35 12 36 Mooroondu 17 1 2 14 15 57 5 Capalaba 16 11 3 2 35 12 36 U11 Div 4 7 13 3 1 63 18 42 Beenleigh 17 10 2 5 30 22 32 Rochedale 17 12 2 3 36 12 38 Bethania 17 5 5 7 21 25 20 Capalaba 16 11 1 4 41 9 4 Recidends 17 5 5 7 21 25 20 Capalaba 16 1 7 38 29 26 | Annerley | | | | | | | | | | | | | |
| Bernania 17 4 2 11 16 17 18 17 17 17 17 17 17 17 17 17 17 18 18 | Brisbane Lions | 17 | 7 | | | | | | | | | | | |
| Mooroondu 17 1 2 14 15 57 5 Capalaba 16 11 3 2 35 12 36 U11 Div 4 17 1 2 14 15 57 5 Capalaba 16 11 1 4 34 19 34 U11 Div 4 17 13 3 1 63 18 42 Beenleigh 17 1 1 5 50 22 32 22 32 32 23 22 32 32 23 22 32 32 23 23 22 32 32 23 23 22 22 22 22 22 23 36 11 1 4 41 19 34 Redlandis 17 7 2 8 19 25 23 36 12 36 18 14 17 17 14 14 17 17 11 17 17 11 17 17 18 14 17 17 11 <td>Bethania</td> <td>17</td> <td>4</td> <td>2</td> <td>11</td> <td>18</td> <td></td> <td></td> <td>1/</td> <td>2</td> <td>0</td> <td>15</td> <td>10</td> <td>81 6</td> | Bethania | 17 | 4 | 2 | 11 | 18 | | | 1/ | 2 | 0 | 15 | 10 | 81 6 |
| Nooroonda III Div 4 III Div 4 Rochedale 16 11 1 4 34 19 34 U11 Div 4 Oxley Utd 17 13 3 1 63 18 42 Bernleigh 17 11 1 5 25 14 34 U11 Div 4 Oxley Utd 17 13 3 1 63 18 42 Beenleigh 17 7 2 8 19 25 23 Oxley Utd 17 12 2 3 36 12 38 Beenleigh 17 7 2 8 19 25 23 Cantar 16 11 1 4 41 19 34 Redlands 17 5 5 7 21 25 20 Camira 17 8 2 7 38 29 26 Loganholme 16 3 3 10 10 27 8 Park Ridge 17 4 1 12 11 57 13 <t< td=""><td>Mt Gravatt</td><td>17</td><td>3</td><td></td><td>12</td><td>11</td><td></td><td></td><td></td><td></td><td></td><td></td><td></td><td></td></t<> | Mt Gravatt | 17 | 3 | | 12 | 11 | | | | | | | | |
| U11 Div 4 Brisbane Lions 17 11 1 5 25 14 34 Oxley Utd 17 13 3 1 63 18 42 Beenleigh 17 11 1 5 25 30 22 32 Capalaba 16 11 1 4 41 19 34 Beenleigh 17 7 2 8 19 25 23 Capalaba 16 11 1 4 41 19 34 Beenleigh 17 5 5 7 21 25 20 Capalaba 16 11 1 4 41 19 34 Bethania 17 5 3 9 19 26 18 Camira 17 8 2 7 38 29 26 Loganholme 16 3 3 10 10 30 12 S'side Eagles 16 6 3 7 16 22 21 Ipswich City 16 1 5 | Mooroondu | 17 | 1 | 2 | 14 | 15 | 57 5 | Capalaba | 16 | | | | | |
| U11 Div 4 Mt Gravatt 17 10 2 5 30 22 32 Oxley Utd 17 13 3 1 63 18 42 Beenleigh 17 7 2 8 19 25 23 Rochedale 17 12 2 3 36 12 38 Bethania 17 5 5 7 21 25 23 Capalaba 16 11 1 4 41 19 34 Bethania 17 5 5 7 21 25 20 Capalaba 16 11 1 4 41 19 34 Redlands 17 4 5 8 14 17 17 Camira 17 8 2 7 38 29 26 Loganholme 16 3 3 10 10 30 12 Side Eagles 16 14 12 11 14 Upantholte 16 15 10 10 30 12 34 <t< td=""><td></td><td></td><td></td><td></td><td></td><td></td><td></td><td>Rochedale</td><td>16</td><td>11</td><td>1</td><td></td><td></td><td></td></t<> | | | | | | | | Rochedale | 16 | 11 | 1 | | | |
| Oxley Utd 17 13 3 1 63 18 42 Beenleigh 17 7 2 8 19 25 23 Rochedale 17 12 2 3 36 12 38 Bethania 17 7 2 8 19 25 23 Capalaba 16 11 1 4 41 19 34 Bethania 17 5 5 7 21 25 20 Capalaba 16 11 4 41 19 34 Redlands 17 5 3 9 19 26 18 Centenary 17 8 2 7 38 29 26 Loganholme 16 3 3 10 10 30 12 Side Eagles 16 4 2 10 21 41 14 Wynnum 18 14 0 4 43 22 34 Colympic 17 4 1 12 11 57 13 | | | | | | | | Brisbane Lions | 17 | | | | | |
| Bochedale 17 12 2 3 36 12 38 Bethania 17 5 5 7 21 25 20 Capalaba 16 11 1 4 41 19 34 Bethania 17 5 5 7 21 25 20 Capalaba 16 11 1 4 41 19 34 Bethania 17 5 5 7 21 25 20 Capalaba 16 11 4 41 19 34 Bethania 17 5 3 9 19 26 18 Camira 17 8 2 7 38 29 26 Loganholme 16 3 3 10 30 12 28 24 29 18 U12 liv 2 20 21 21 31 14 14 0 4 5 23 31 10 33 31 10 33 31 10 34 32 24 22 | | | | | | | | Mt Gravatt | 17 | | | 5 | | |
| Inconduct Inc. | | | | | | | | Beenleigh | 17 | 7 | 2 | 8 | | |
| Centenary 17 8 3 6 33 29 27 Ibs Knights 17 4 5 8 14 17 17 Camira 17 8 2 7 38 29 26 Loganholme 16 3 3 10 10 30 12 Siside Eagles 16 6 3 7 16 22 21 Ips Knights 17 4 5 8 14 17 17 Camira 17 5 3 9 24 29 18 Loganholme 16 3 3 10 10 30 12 Loganholme 16 4 2 10 21 41 14 Wynnum 18 14 0 4 52 24 42 Olympic 17 4 1 12 11 57 13 Park Ridge 18 10 4 4 43 22 34 Columbor 16 1 16 16 45 26 <td>Rochedale</td> <td>17</td> <td>12</td> <td>2</td> <td>3</td> <td>-</td> <td></td> <td>Bethania</td> <td>17</td> <td>5</td> <td>5</td> <td>7</td> <td>21</td> <td>25 20</td> | Rochedale | 17 | 12 | 2 | 3 | - | | Bethania | 17 | 5 | 5 | 7 | 21 | 25 20 |
| Centenary 17 8 3 6 33 29 27 Ips Knights 17 4 5 8 14 17 17 Camira 17 8 2 7 38 29 26 Ips Knights 17 4 5 8 14 17 17 Camira 17 8 2 7 38 29 26 Ips Knights 17 4 5 8 14 17 17 S'side Eagles 16 6 6 3 7 16 22 21 11 14 14 U12 Div 2 U13 U13 U13 U14 4 4 4 5 2 24 42 2 13 31 3 | Capalaba | 16 | 11 | 1 | 4 | 41 | 19 34 | Redlands | 17 | 5 | 3 | 9 | 19 | 26 18 |
| Camira 17 8 2 7 38 29 26 Loganholme 16 3 3 10 10 30 12 S'side Eagles 16 6 3 7 16 22 21 Ipswich City 16 1 5 10 10 30 12 Park Ridge 17 5 3 9 24 29 18 U12 U1 14 1 12 11 57 13 Park Ridge 18 14 0 4 52 24 42 34 Olympic 17 4 1 12 11 57 13 Park Ridge 18 10 4 4 32 23 33 10 10 27 8 U11 Div 5 I 1 16 16 3 5 13 9 4 5 26 19 31 31 31 31 31 31 31 31 31 31 31 31 31 31 31 31 | A STREET AND A S | 17 | 8 | 3 | 6 | 33 | 29 27 | | | | 5 | 8 | 14 | 17 17 |
| S'side Eagles 16 6 3 7 16 22 21 Ipswich City 16 1 5 10 10 27 8 Park Ridge 17 5 3 9 24 29 18 Ipswich City 16 1 5 10 10 27 8 Loganholme 16 4 2 10 21 41 14 44 43 22 34 Olympic 17 4 1 12 11 57 13 Park Ridge 18 10 4 4 43 22 34 Teviot Downs 16 1 2 13 16 43 5 26 19 31 31 5 30 9 4 5 26 19 31 </td <td></td> <td>17</td> <td>8</td> <td>2</td> <td>7</td> <td>38</td> <td>29 26</td> <td></td> <td></td> <td></td> <td></td> <td></td> <td></td> <td></td> | | 17 | 8 | 2 | 7 | 38 | 29 26 | | | | | | | |
| Park Ridge 17 5 3 9 24 29 18 U12 Div 2 Loganholme 16 4 2 10 21 41 14 14 Wynnum 18 14 0 4 52 24 42 Olympic 17 4 1 12 11 57 13 Park Ridge 18 10 4 4 43 22 34 Teviot Downs 16 1 2 13 16 43 5 Rochedale 18 9 4 5 23 13 31 Souths Utd 18 9 4 5 26 19 31 Souths Utd 18 9 4 5 26 19 31 Souths Utd 18 9 2 7 31 23 29 Centenary 18 6 3 9 34 42 21 Racia Ridge 17 11 3 3 57 14 36 Annerley 18 3 5 10 19 < | | | | | | | 22 21 | | | | | | | |
| Loganholme 16 4 2 10 21 41 14 Wynnum 18 14 0 4 52 24 42 Olympic 17 4 1 12 11 57 13 Wynnum 18 14 0 4 4 43 22 34 Teviot Downs 16 1 2 13 16 43 5 Park Ridge 18 10 4 4 43 22 34 U11 Div 5 1 2 13 16 43 5 6 18 9 4 5 23 13 31 U11 Div 5 1 1 65 16 46 Centenary 18 6 3 9 34 42 21 Acacia Ridge 17 11 3 3 57 14 36 Annerley 18 3 5 10 19 38 14 Capalaba 18 11 1 6 41 25 34 Jimboomba | | | | | | | 29 18 | | | | | - | | |
| Colympic 17 4 1 12 11 57 13 Park Ridge 18 10 4 4 32 24 42 Teviot Downs 16 1 2 13 16 43 5 Park Ridge 18 10 4 4 32 24 42 24 Teviot Downs 16 1 2 13 16 43 5 Park Ridge 18 10 4 4 43 22 34 U11 Div 5 Faccia Ridge 17 15 1 1 65 16 46 Centenary 18 6 3 9 34 42 21 Acacia Ridge 18 11 1 65 16 46 Centenary 18 3 5 10 19 38 14 2 16 3 50 2 18 3 5 10 19 38 14 16 14 43 2 16 3 50 2 16 3 50 2 | • | | | | | | | | 19 | 14 | 0 | 1 | 50 | 24 42 |
| Teviot Downs 16 1 2 13 16 43 5 Park hidge 16 10 4 4 43 52 34 Teviot Downs 16 1 2 13 16 43 5 Park hidge 16 10 4 4 43 34 35 Wint Div 5 Souths Utd 18 9 4 5 26 19 31 Acacia Ridge 17 15 1 1 65 16 46 Centenary 18 6 3 9 34 42 21 Acacia Ridge 17 11 3 3 57 14 36 Annerley 18 3 5 10 19 38 14 Capalaba 18 11 1 6 41 25 34 Jimboomba 18 0 2 16 3 50 2 Souths Utd 17 9 2 6 49 28 29 U12 Div 3 3 11 14 43 | | | | | | | 57 13 | | | | | | | |
| Note Define the constraint of the definition of the def | | | 11. | | | | | | | | | | | |
| U11 Div 5 Side Eagles 18 9 2 7 31 23 29 Acacia Ridge 17 15 1 1 65 16 46 Centenary 18 6 3 9 34 42 21 Redlands 17 11 3 3 57 14 36 Annerley 18 3 5 10 19 38 14 Capalaba 18 11 1 6 41 25 34 Jimboomba 18 0 2 16 3 50 2 Souths Utd 17 9 2 6 49 28 29 U12 Div 3 U12 Div 3 <td< td=""><td>IGVIOL DOWING</td><td>10</td><td>// •</td><td>-</td><td>10</td><td>10</td><td></td><td></td><td></td><td></td><td></td><td></td><td></td><td></td></td<> | IGVIOL DOWING | 10 | // • | - | 10 | 10 | | | | | | | | |
| Of Linvs Acacia Ridge 17 15 1 1 65 16 46 Centenary 18 6 3 9 34 42 21 Acacia Ridge 17 11 3 3 57 14 36 Annerley 18 3 5 10 19 38 14 Capalaba 18 11 1 6 41 25 34 Jimboomba 18 0 2 16 3 50 2 Souths Utd 17 9 2 6 49 28 29 U12 Div 3 | | | | | | | | | | | | | | |
| Acacia Ridge 17 15 1 1 65 16 46 Centenary 18 6 3 9 34 42 21 Redlands 17 11 3 3 57 14 36 Annerley 18 5 10 19 38 14 Capalaba 18 11 1 6 41 25 34 Jimboomba 18 0 2 16 3 50 2 Souths Utd 17 9 2 6 49 28 29 U12 Div 3 U12 Div 3< | U11 Div 5 | | | | | | | | | | | | | |
| Annerley 18 3 5 10 19 38 14 Capalaba 18 11 1 6 41 25 34 Jimboomba 18 0 2 16 3 50 2 Souths Utd 17 9 2 6 49 28 29 U12 Div 3 U14 Div 3 U15 Div 3 U14 Div 3< | | 17 | 15 | 1 | 1 | 65 | 16 46 | | | | - | - | | |
| Instruction Image: | | | | | | | | | | | | | | |
| Souths Utd 17 9 2 6 49 28 29 U12 Div 3 Brisbane Lions 17 7 4 6 24 32 25 Brisbane Lions 18 13 4 1 61 14 43 Ips Knights 17 6 6 5 23 23 24 Inala City 16 10 4 2 51 12 34 Slacks Creek 17 7 2 8 32 35 23 Redlands 17 9 3 5 37 19 30 Bethania 18 6 2 10 48 60 20 Capalaba 17 7 5 5 33 17 26 Wynnum 17 5 3 9 28 54 18 Beenleigh 18 7 3 8 30 36 24 John Paul Coll 17 2 | | | | | | | | Jimboomba | 18 | 0 | 2 | 16 | 3 | 50 2 |
| South Strike 17 7 4 6 24 32 25 Brisbane Lions 18 13 4 1 61 14 43 Ips Knights 17 6 6 5 23 23 24 Inala City 16 10 4 2 51 12 34 Slacks Creek 17 7 2 8 32 35 23 Redlands 17 9 3 5 37 19 30 Bethania 18 6 2 10 48 60 20 Capalaba 17 7 5 5 33 17 26 Wynnum 17 5 3 9 28 54 18 Beenleigh 18 7 3 8 30 36 24 John Paul Coll 17 2 5 10 16 38 11 Ips Knights 18 6 2 10 27 37 20 Beenleigh 11 1 0 10 6 | | | | | | | | U12 Div 3 | | | | | | |
| Binsbarle Llois 17 7 4 0 24 52 52 12 34 Bis Knights 17 6 6 5 23 24 Inala City 16 10 4 2 51 12 34 Slacks Creek 17 7 2 8 32 35 23 Redlands 17 9 3 5 37 19 30 Bethania 18 6 2 10 48 60 20 Capalaba 17 7 5 5 33 17 26 Wynnum 17 5 3 9 28 54 18 Beenleigh 18 7 3 8 30 66 24 John Paul Coll 17 2 5 10 16 38 11 Ips Knights 18 6 2 10 27 37 20 Beenleigh 11 1 0 10 6 44 3 Colleges Utd 18 5 3 10 | | | | | | | | | 18 | 13 | 4 | 1 | 61 | 14 43 |
| Ips Knights If 0 <th0< th=""> 0 <th0< th=""> <th0< th=""> <th0<< td=""><td></td><td></td><td></td><td></td><td></td><td></td><td></td><td></td><td></td><td></td><td></td><td></td><td></td><td></td></th0<<></th0<></th0<></th0<> | | | | | | | | | | | | | | |
| States Creek 17 7 5 5 33 17 26 Bethania 18 6 2 10 48 60 20 Capalaba 17 7 5 5 33 17 26 Wynnum 17 5 3 9 28 54 18 Beenleigh 18 7 3 8 30 36 24 John Paul Coll 17 2 5 10 16 38 11 lps Knights 18 6 2 10 27 37 20 Beenleigh 11 1 0 10 6 44 3 Colleges Utd 18 5 3 10 33 63 18 | | | | | | | | · · · · · · · · · · · · · · · · · · · | | | | | | |
| Beenleigh 17 5 3 9 28 54 18 Beenleigh 18 7 3 8 30 36 24 John Paul Coll 17 2 5 10 16 38 11 Ips Knights 18 6 2 10 27 37 20 Beenleigh 11 1 0 10 6 44 3 Colleges Utd 18 5 3 10 33 63 18 | | | | | | | | | | | | | | |
| Wyminin 17 2 5 10 16 38 11 Ips Knights 18 6 2 10 27 37 20 John Paul Coll 17 2 5 10 16 38 11 Ips Knights 18 6 2 10 27 37 20 Beenleigh 11 1 0 10 6 44 3 Colleges Utd 18 5 3 10 33 63 18 | | | | | 1000 | | | | | | | | | |
| Beenleigh 11 1 0 10 6 44 3 Colleges Utd 18 5 3 10 33 63 18 | | | | | | | | | | | | | | |
| | | | | | | 100 | | | | | | | | |
| Bavside 7 0 1 6 4 24 1 Acacia Ridge 18 1 0 17 9 83 3 | Beenleigh | | | | | | | | | | | | | |
| | Bayside | 7 | 0 | 1 | 6 | 4 | 24 1 | Acacia Hidge | 18 | 1 | 0 | 17 | 9 | 83 3 |

Brisbane Southern Districts Junior Tables These tables are unofficial and are yet to be verified by the BSDJSA. Some results were not available at time of printing

| U12 Div 4 | P | W | D | L | F | A | Pts | John Paul Coll | 18 | 8 | 1 | 9 | 54 | 60 25 |
|-----------------|-----------|----|----|----|-----|----|----------|-----------------------------|----|------|-----|----------|----------|----------------|
| St Bernardines | 15 | 13 | 2 | 0 | 45 | 11 | 41 | Wynnum | 18 | 3 | 0 | 15 18 | 17 8 | 107 9 128 0 |
| Park Ridge | 15 | 12 | 1 | 2 | 33 | 17 | 37 | Capalaba | 18 | 0 | 0 | 18 | 8 | 128 0 |
| Dlympic | 15 | 7 | 2 | 6 | 34 | 31 | 23 | U13 Div 4 | 10 | 45 | ~ | 0 | 104 | 18 45 |
| Slacks Creek | 15 | 6 | 4 | 5 | 25 | 21 | 22 | Acacia Ridge | 18 | 15 | 0 | 3 | 104 | |
| Bayside | 15 | 7 | 0 | 8 | 24 | 30 | 21 | S'side Eagles | 18 | 13 | 1 | 4 | 82 74 | 23 40 31 39 |
| Mt Gravatt | 16 | 4 | 3 | 9 | 19 | 32 | 15 | Jimboomba | 18 | 13 | 0 | 5 | | |
| Oxley | 15 | 3 | 4 | 8 | 21 | 27 | 13 | Park Ridge | 18 | 11 | 1 | 6 | 57 | |
| Redlands | 15 | 3 | 2 | 10 | 13 | 35 | 11 | Brisbane Lions | 18 | 9 | 3 | 6 | 62 | |
| Wynnum | 15 | 2 | 4 | 9 | 16 | 26 | 10 | Centenary | 18 | 3 | 1 | 14 | 17 | 67 10 |
| U12 Div 5 | | | | | | | | Souths Utd | 18 | 3 | 0 | 15 | 22 19 | 108 9 95 6 |
| Kingsridge | 15 | 13 | 1 | 1 | 40 | 11 | 40 | Mooroondu | 18 | 2 | 0 | 16 | 19 | 95 6 |
| Easts | 14 | 7 | 5 | 2 | 31 | 15 | 26 | U13 Div 5 | 10 | | | | 50 | 00 10 |
| Loganholme | 13 | 6 | 2 | 5 | 24 | 25 | 20 | Loganholme | 18 | 14 | 0 | 4 | 59 | 20 42 |
| Capalaba | 15 | 6 | 2 | 7 | 24 | 29 | 20 | Ipswich City | 18 | 12 | 1 | 5 | 53 | 23 37 |
| pswich City | 14 | 5 | 3 | 6 | 19 | 21 | 18 | Rochedale | 18 | 11 | 2 | 5 | 51 | 30 35 |
| John Paul Coll | 13 | 5 | 1 | 7 | 25 | 18 | 16 | Annerley | 18 | 9 | 2 | 7 | 38 | 31 29 |
| _ogan Village | 14 | 4 | 3 | 7 | 15 | 21 | 15 | Ips Knights | 18 | 7 | 3 | 8 | 41 | 25 24 |
| ps Knights | 14 | 3 | 2 | 9 | 7 | 30 | 11 | Oxley | 18 | 7 | 2 | 9 | 39 | 37 23 |
| Rochedale | 8 | 1 | 1 | 6 | 5 | 20 | 4 | Redlands | 18 | 4 | 4 | 10 | 35 | 65 16 |
| U12 Div 6 | | | | | | | | Kingsridge | 18 | 1 | 0 | 17 | 15 | 100 3 |
| Mooroondu | 15 | 12 | 1 | 2 | 40 | 11 | 37 | U14 Div 1 | | a la | 103 | | | |
| Greenbank | 15 | 11 | 3 | 1 | 68 | 14 | 36 | Rochedale | 17 | 13 | 1 | 3 | 63 | 17 40 |
| Redlands | 15 | 11 | 2 | 2 | 62 | 10 | 35 | Mt Gravatt | 18 | 10 | 4 | 4 | 61 | 22 34 |
| Bris Lions | 15 | 9 | 3 | 3 | 53 | 15 | 30 | Capalaba | 18 | 9 | 6 | 3 | 37 | 24 33 |
| Capalaba | 15 | 8 | 1 | 6 | 41 | 25 | 25 | Brisbane Lions | 17 | 10 | 2 | 5 | 49 | 23 32 |
| Bethania | 15 | 6 | 0 | 9 | 15 | 41 | 18 | Redlands | 18 | 9 | 4 | 5 | 51 | 20 31 |
| Beenleigh | 15 | 3 | 0 | 12 | 13 | 69 | 9 | Ips Knights | 17 | 5 | 2 | 10 | 24 | 27 17 |
| Park Ridge | 16 | 2 | 0 | 14 | 12 | 72 | 6 | Souths Utd | 17 | 2 | 2 | 13 | 17 | 72 8 |
| Souths Utd | 15 | 1 | 0 | 14 | 15 | 62 | 3 | Beenleigh U14 Div 2 | 18 | 1 | 1 | 16 | 14 | 111 4 |
| Slacks Crk Blue | 16 | 11 | 1 | 4 | 34 | 21 | 34 | Rochedale | 14 | 11 | 2 | 1 | 50 | 8 35 |
| S'side Eagles | 15 | 10 | 3 | 2 | 54 | 8 | 33 | Wynnum | 15 | 10 | 3 | 2 | 39 | 13 33 |
| Capalaba | 15 | 9 | 3 | 3 | 30 | 12 | 30 | Park Ridge | 14 | 9 | 0 | 5 | 48 | 31 27 |
| Wynnum | 15 | 9 | 2 | 4 | 37 | 12 | 29 | Annerley | 15 | 7 | 2 | 6 | 31 | 27 23 |
| Bayside | 15 | 6 | 4 | 5 | 27 | 14 | 22 | Capalaba | 16 | 7 | 1 | 8 | 26 | 28 22 |
| St Bernardines | 15 | 5 | 5 | 5 | 33 | 21 | 20 | Mooroondu | 15 | 5 | 2 | 8 | 34 | 48 17 |
| Jimboomba | 15 | 4 | 1 | 10 | 24 | 39 | 13 | John Paul Coll | 15 | 5 | 1 | 9 | 34 | 65 16 |
| Redlands | 15 | 2 | 1 | 12 | 22 | 63 | 7 | Jimboomba | 15 | 3 | 5 | 7 | 38 | 47 14 |
| Slacks Crk Gold | 15 | 2 | 0 | 13 | 8 | 79 | 6 | lps Knights | 15 | 0 | 4 | 11 | 16 | 49 4 |
| U13 Div 1 | 15 | 2 | U | 10 | | | | U14 Div 3 | | | | | | |
| | 17 | 13 | 3 | 1 | 30 | 10 | 42 | Brisbane Lions | 18 | 16 | 1 | 1 | 67 | 20 49 |
| Mt Gravatt | 17 18 | 13 | 4 | 2 | 42 | 14 | 40 | Slacks Creek | 18 | 15 | 1 | 2 | 68 | 17 46 |
| Rochedale | 18 | 12 | 4 | 5 | 30 | 14 | 33 | Olympic | 18 | 11 | 2 | 5 | 54 | 34 35 |
| Capalaba Gold | | 8 | 3 | 7 | 38 | 28 | 27 | Bethania | 18 | 6 | 3 | 9 | 34 | 46 21 |
| Bethania | 18 | | | 6 | 26 | 26 | 20 | Redlands | 17 | 5 | 5 | 7 | 24 | 31 20 |
| Brisbane Lions | 18 | 4 | 8 | 11 | 20 | 39 | 17 | Rochedale | 17 | 6 | 2 | 9 | 24 | 33 20 |
| ps Knights | 18 | 5 | 27 | 9 | 16 | 40 | 13 | Souths Utd | 18 | 3 | 2 | 13 | 16 | 61 11 |
| Rocklea | 18 | 2 | | | | 40 | 4 | Inala City | 18 | 0 | 2 | 16 | 9 | 54 2 |
| Capalaba Blue | 17 | 0 | 4 | 13 | 11 | 40 | 4 | U14 Div 4 | 10 | 5 | - | .0 | | 0. 2 |
| U13 Div 2 | 1 - 5 - 5 | | | 0 | 54 | 11 | 46 | South Star | 18 | 14 | 1 | 3 | 104 | 47 43 |
| Nynnum | 18 | 15 | 1 | 2 | 51 | | 46 42 | Jimboomba | 18 | 11 | 2 | 5 | 50 | 39 35 |
| Souths Utd | 17 | 13 | 3 | 1 | 58 | 13 | | | 10 | 10 | 2 | 5 | 61 | 42 32 |
| Rochedale | 17 | 12 | 4 | 1 | 45 | 7 | 40 | Clairvaux | 17 | 8 | 2 | 57 | 47 | 42 32 53 26 |
| Annerley | 18 | 7 | 2 | 9 | 24 | 34 | 23 | Centenary Brishana Liana | 17 | 8 | 2 | 7 | 47 | 39 24 |
| ogan City | 18 | 6 | 2 | 10 | 33 | 34 | 20 | Brisbane Lions | | | | | | |
| Mt Gravatt | 18 | 5 | 2 | 11 | 18 | 32 | 17 | Mt Gravatt | 18 | 5 | 5 | 8 | 38 | 35 20 |
| Brisbane Lions | 18 | 3 | 2 | 13 | 14 | 51 | 11 | Beenleigh | 14 | 4 | 2 | 8 | 24 | 50 14 |
| Slacks Creek | 18 | 2 | 0 | 16 | 12 | 73 | 6 | Ipswich City | 17 | 0 | 1 | 16 | 12 | 78 |
| J13 Div 3 | | | | | | | | U14 Div 5 | | | | | | 3.2.5.6 |
| Redlands | 18 | 15 | 3 | 0 | 106 | 14 | 48 | Slacks Creek | 18 | 14 | 3 | 1 | 62 | 15 4 |
| Park Ridge | 18 | 10 | 4 | 4 | 63 | 22 | 34 | Eastern Subs | 18 | 14 | 2 | 2 | 88 | 29 44 |
| Rochedale | 18 | 11 | 1 | 6 | 75 | 36 | 34 | Wynnum | 18 | 8 | 4 | 6 | 49 | 33 28 |
| lps Knights | 18 | 9 | 3 | 6 | 57 | 25 | 30 | John Paul Coll | 18 | 7 | 4 | 7 | 56 | 53 25 |
| | 10 | - | 4 | 6 | 51 | 39 | 28 | Capalaba | 18 | 6 | 3 | 9 | 40 | 52 2 |

| Park Ridge | 18 | 6 | 0 | 12 | 37 | 68 | 18 | Bethania | 15 | 8 | 1 | 6 | 53 | 29 | 25 |
|----------------|--------|------|---|----|-----|----|------------|-------------------------------|----|----|----|----|-----|-----|----|
| Redlands | 18 | 4 | 5 | 9 | 19 | 41 | 17 | Mt Gravatt | 14 | 6 | 0 | 8 | 39 | 29 | 18 |
| Bayside | 18 | 2 | 1 | 15 | 8 | 68 | 7 | Souths Utd | 16 | 5 | 3 | 8 | 52 | 42 | 18 |
| U15 Div 1 | | | | | | | | Logan Village | 16 | 0 | 0 | 16 | 14 | 124 | 0 |
| Rochedale | 17 | 14 | 3 | 0 | 54 | 8 | 45 | Colts Div 1 | | | | | | | |
| Souths Utd | 16 | 10 | 4 | 2 | 41 | 12 | 34 | Souths Utd | 17 | 12 | 3 | 2 | 76 | 25 | 39 |
| Brisbane Lions | 15 | 10 | 0 | 5 | 43 | 20 | 30 | Rochedale | 16 | 12 | 2 | 2 | 65 | 20 | 38 |
| Slacks Creek | 17 | 9 | 3 | 5 | 33 | 26 | 30 | Bris Lions B | 18 | 10 | 2 | 6 | 49 | 39 | 32 |
| Albany Creek | 17 | 7 | 3 | 7 | 35 | 34 | 24 | Capalaba | 17 | 9 | 4 | 4 | 53 | 55 | 31 |
| lps Knights | 16 | 6 | 2 | 8 | 29 | 31 | 20 | Acacia Ridge | 17 | 7 | 4 | 6 | 56 | 43 | 25 |
| Brisbane City | 15 | 6 | 1 | 8 | 24 | 40 | 19 | lps Knights | 18 | 3 | 6 | 9 | 30 | 42 | 15 |
| Brisbane Toro | 17 | 5 | 3 | 9 | 26 | 41 | 18 | Mt Gravatt | 16 | 3 | 2 | 11 | 29 | 54 | 11 |
| Peninsula | 17 | 3 | 1 | 13 | 21 | 56 | 10 | Bris Lions O | 17 | 0 | 1 | 16 | 12 | 92 | 1 |
| Brighton | 17 | 1 | 2 | 14 | 19 | 57 | 5 | Colts Div 2 | | | | | | | |
| U15 Div 2 | e sale | 15.2 | | | | 1 | in the set | Redlands | 18 | 14 | 1 | 3 | 75 | 15 | 43 |
| Rochedale | 21 | 16 | 4 | 1 | 62 | 24 | 52 | Jimboomba | 17 | 13 | 2 | 2 | 68 | 15 | 41 |
| Mt Gravatt | 21 | 13 | 5 | 3 | 94 | 42 | 44 | Souths Utd | 17 | 12 | 1 | 4 | 44 | 29 | 37 |
| Grange Thistle | 21 | 13 | 3 | 5 | 58 | 29 | 42 | Inala | 18 | 8 | 1 | 9 | 46 | 25 | 25 |
| Souths Utd | 21 | 12 | 5 | 4 | 56 | 27 | 41 | Annerley | 18 | 7 | 1 | 10 | 40 | 39 | 22 |
| Redlands | 21 | 13 | 2 | 6 | 52 | 31 | 41 | Wynnum | 18 | 4 | 5 | 9 | 36 | 48 | 17 |
| Park Ridge | 21 | 10 | 5 | 6 | 71 | 50 | 35 | Slacks Creek | 18 | 3 | 1 | 14 | 27 | 96 | 10 |
| Beenleigh | 20 | 8 | 0 | 12 | 42 | 63 | 24 | Park Ridge | 18 | 1 | 4 | 13 | 19 | 88 | 7 |
| Ipswich City | 21 | 6 | 4 | 11 | 29 | 45 | 22 | Colts Div 3 | | | | | | | |
| Albany Creek | 21 | 5 | 3 | 13 | 31 | 66 | 18 | Clairvaux | 18 | 15 | 3 | 0 | 85 | 17 | 48 |
| Narangba | 21 | 4 | 2 | 15 | 31 | 56 | 14 | Greenbank | 17 | 11 | 3 | 3 | 62 | 29 | 36 |
| Mitchelton | 20 | 4 | 1 | 15 | 22 | 65 | 13 | Olympic | 18 | 10 | 4 | 4 | 57 | 30 | 34 |
| Pine Rivers | 21 | 3 | 2 | 16 | 25 | 75 | 11 | lps Knights | 18 | 8 | 3 | 7 | 53 | 32 | 27 |
| U15 Div 3 | 21 | 0 | - | 10 | 20 | 10 | | Eastern Subs | 18 | 7 | 1 | 10 | 22 | 39 | 22 |
| Brisbane Lions | 18 | 18 | 0 | 0 | 114 | 11 | 54 | Rochedale | 17 | 4 | 2 | 11 | 31 | 48 | 14 |
| John Paul Coll | 18 | 13 | 2 | 3 | 60 | 34 | 41 | Redlands | 18 | 4 | 0 | 14 | 30 | 67 | 12 |
| Loganholme | 18 | 10 | 2 | 6 | 65 | 44 | 32 | Brisbane Lions | 18 | 3 | 0 | 15 | 25 | 103 | 9 |
| Rochedale | 18 | 6 | 4 | 8 | 51 | 33 | 22 | Colts Div 4 | | | 10 | | | | |
| Park Ridge | 17 | 5 | 2 | 10 | 36 | 46 | 17 | Loganholme | 15 | 11 | 2 | 2 | 103 | 12 | 35 |
| lps Knights | 18 | 5 | 2 | 11 | 34 | 86 | 17 | Ipswich City | 16 | 10 | 5 | 1 | 74 | 28 | 35 |
| Capalaba | 18 | 3 | 4 | 11 | 26 | 65 | 13 | Centenary | 16 | 7 | 2 | 7 | 28 | 36 | 23 |
| Acacia Ridge | 17 | 3 | 4 | 14 | 20 | 87 | 9 | Jimboomba | 15 | 6 | 4 | 5 | 54 | 44 | 22 |
| U15 Div 4 | 17 | 3 | 0 | 14 | 20 | 0/ | 9 | Logan City | 13 | 6/ | 2 | 5 | 59 | 36 | 20 |
| | 45 | 10 | 4 | 0 | 00 | 15 | 37 | Slacks Creek | 16 | 4 | 3 | 9 | 40 | 94 | 15 |
| Ipswich City | 15 | 12 | 1 | 2 | 63 | | 28 | Siacks Creek S'side Eagles | 16 | 3 | 2 | 11 | 23 | 66 | 11 |
| Brisbane Lions | 15 | 9 | 1 | 5 | 44 | 41 | 28 | S side Eagles Bethania | 7 | 0 | 0 | 7 | 20 | 67 | 0 |
| St Bernardines | 13 | 9 | 0 | 4 | 52 | 37 | 21 | Detnania | / | 0 | 0 | ' | 2 | 07 | 0 |

Olivia Hohnke is currently with the QAS Sting whilst Lana Harch and Karla Reuter, also with the QAS, represented the Australian U/17 team at the prestigious Adidas International Challenge in America in May.

Off the field the Raiders have been working extremely hard as well, with several key facility upgrades, including a fully lit second field, set to ensure that the main arena is in excellent condition for 2001.

President Lance Cochran is ecstatic with the club's overall development this year.

"Our club sponsors have been fantastic, and the inclusion of the Garden City Junior Raiders at Gold Park is a major bonus," Chochrane said.

"The expansion of the seniors in 2001 will hopefully incorporate a Division 4 team, junior boys colts and there is also the possibility of an U/16 girls premier team."

The Raiders in conjunction with the TDSF are planning a huge soccer day on Sunday October 1, with a full day of games planned involving all of the Raiders teams against composite Town teams.

The day also looks likely to culminate in a match between Toowoomba and the Brisbane Strikers, although that encounter is yet to be ratified.

The club is also now taking expressions of interest for all coaching positions for mens and womens Premier League squads for 2001.

Interested applicants should write to: Raiders Secretary 4/4 Hamilton Street Toowoomba 4350.

READ' lastingen tilne LINES

It's less than a week until the biggest announcement in soccer circles this year.

Next week our Olympic team gets selected, with one local name expected to be among the host of overseas players named to carry our hopes in Sydney.

Former Acacia Ridge, Ipswich and Brisbane Strikers midfielder Kasey Wehrman should be one of the first picked in the Australian side.

It's been a checkered few years for our Kasey. He's battled an ongoing ankle injury, made his senior Australian debut, switched to Perth and is now waiting on next week's announcement as intently as anyone.

After more ankle surgery, Kasey's been racing against the clock to be fit for Sydney. He's done specialist work with coach Raul Blanco on the Gold Coast and more recently has spent time in Queensland working on his fitness at Perry Park.

At this stage he's on target and Blanco, a noted fan of Wehrman, is expected to name the Glory player in the squad. •

It'll be a great day for the Wehrman family, who moved to Brisbane from Mt Isa so Kasey could follow his dream.

It seems only yesterday the somersaulting Wehrman captured our attention as a sprightly teenager under then-Strikers coach Frank Farina.

Even then he was marked as something special, the type of player who could create something out of nothing.

A lot of water has passed under the bridge since then. The somersaults are gone but the excitement remains. On his day, Wehrman is among the toughest and most creative players in the national soccer league. He bites and annoys opponents, has a motor that doesn't stop and loves to go forward.

And he comes from a talented family, with his older brother Craig an outstanding rugby league player who spent last year with the Orent

Ipswich Jets in the Queensland Cup.

If Wehrman does get picked, he will play alongside the cream of Australian soccer.

The likes of Mark Viduka, Stan Lazaridis, Paul Okon and Danny Tiatto are among those vying for one of three over-age spots in the Olympic team.

Add to that the automatic selection of Harry Kewell as one of our underage players, and the Australian team has a chance of at least winning a medal, if not taking gold.

It's an exciting time for soccer in this country.

Meanwhile, the local season continues to rage and one of the year's most prized awards is ready to be handed out.

The Miss Queensland Soccer Quest is on this Saturday night, and another high quality field will be fighting it out for the major prize airline tickets overseas.

The girls work for a worthy cause - their own clubs - and the night is the culmination of almost six months hard, grafting toil.

COACHES 2001

North Pine United Soccer Club invites applications for Senior Coaches for 2001. Coaches are required for...

Semipro Div 1 Semipro Div 1 - Reserves Semipro Div 1 - Youth Amateur Div 5

Replies may be sent to PO Box 64, Petrie Qld 4502 Applications close September 1, 2000 One of Queensland soccer's most enduring goalkeepers, Graham Ross, will retire at the end of the season, having "run out of challenges" in a game he has played since he was five-years-old.

The Rochedale Rovers and former Brisbane Strikers custodian admits he has found the going tougher this year and wants to leave the game while his "respectability" is still intact.

"It's sad for me and there's going to be a huge hole in my life," Ross said.

"I'd like to thank everybody involved with

soccer in Queensland. I've made a lot of friends over the years."

Ross is happy to leave the game now on his own terms rather than have to be told his career is over.

The 32-year-old won't be lost to the game totally, however. His plans next year include to offer his expertise to other goalkeepers by becoming a 'keeper's coach at clubs keen to develop their men between the sticks.

Ross will pass on a wealth of experience. He has played 10

seasons in the Premier League and enjoyed six campaigns with the Strikers.

He rates the Strikers 1997 grand final win at Lang Park as his career highlight, despite him being reserve 'keeper behind Clint Bolton.

Other career high points include a Premier League grand final victory with Rochedale and Queensland representation.

Ironically, another sign that told Ross it was time to hang up his boots was when he was overlooked for state selection this year by Maroons coach Miron Bleiberg.

"Miron told me he wanted to give the younger guys a chance and that was fine with me," Ross said.

But such is the regard that he is held in, Ross was asked by Bleiberg to coach the three

> Queensland 'keepers, Jason Lucas, Jamie Irwin and Trevor Gilliland.

Ross himself lists former Brisbane City National League goalkeeper Kim Wishart as his greatest career influence.

Wishart was Ross' goalkeeper's coach at Coalstars and when his mentor went to coach Rochedale, Ross followed.

During a very distinguished senior career Ross has also played for Brisbane City and Olympic United.

Set to take over from Ross at Rochedale in his current understudy Todd Rumble.

"He (Rumble) has been the reserve goalkeeper for about three years and deserves his chance at the top level," Ross said.

As for his final season of playing, Ross rated it as a struggle for him and Rochedale.

"We lost a few good players to the Strikers early on. To finish in the top four is a good result for us."

Redlands - premier potential

It's official! Redlands area renewed outfit and a club hungry for semi-pro success. Just ask young goalkeeperJoe Moormann.

Even though Joe is just 20 years-old he should have some idea... he's been playing for the bayside club for thirteen years of his life.

"Yeah I've been playing for Redlands ever since the under sevens," Moormann said. "I guess you could say that I've come through the ranks at the club."

During his junior years, Moormann represented the various Brisbane South sides and played Queensland schoolboys as well.

His talents as a goalkeeper were not recognised until he was 12 years of age and the young custodian admits there are still times when he would like to get in among the midfield action.

"Sometimes it does get a bit frustrating staying at the back of the park, but I guess that's where my talents lie and for the moment I'm quite happy to play in goals for the club," Moormann said.

That comment represents a major change in attitude for the youngster, who only a matter of weeks earlier was looking hard for another club.

"Things have not been all that harmonious at the club particularly in recent months," Moormann said. "There's been a lot of rubbish going on off the field and I think that has reflected on our on-field performances.

"As a club we've lost quite a few players over the past few seasons mainly because of coaching changes and the like, so there has been a lack of stability in the club.

"I was even looking at leaving the club myself earlier this season, but since Phil Kerr's become involved at the coaching level, my attitude and that of a few of the other players has changed considerably.

"Phil's brought a lot of coaching experience with him, including a stint with Beenleigh in the XXXX League and that has shown in our intensity and professionalism in the past few months or so."

During Kerr's time at the coaching helm, Redlands have strung together plenty of wins and narrowly went down 2-1 to the competition leaders Easts.

However, Moormann believes it is more than just the coaching change that has led to Redlands positive recent results.

"I think the club has started to realise that on-field success can translate into off-field success, and because of that the club's hierarchy has adopted a far more professional approach themselves," the Redlands custodian said.

"Now we're being provided with proper physios and the facilities are being upgraded and that is all good for the club."

With so many changes taking place at the club, it appears Redlands has changed its objectives somewhat also, with the emphasis now on climbing the ladder and remaining competitive for the remainder of the season.

"There's no doubt we can be competitive in this competition and climb above several more teams before the season's out," Moormann said.

"The club has plenty of talent, which isn't surprising when you look at our junior base and even in the first team there are plenty of players who could step up to the Premier League."

Moormann himself has not ruled that possibility out either, whether it be with Redlands or an existing Premier League club.

"I do think that Redlands have the potential to re-enter the Premier League and of course I have ambitions to play Premier League some time soon, however if the chance doesn't come up with Redlands in the next few years, I will have to look at my options," Moormann said.

"The key for the club in the next few years however is to retain its youth players, because at the moment we just seem to be acting as a feeder club to the rest of the Premier League."



Miss Queensland Soccer Quest

Sally Haves, Southside Eagles' entrant in this year's Miss Queensland Soccer Quest, says she has found the experience "quite enjoyable".


The 23-year-old media account coordinator is having fun being in the quest as it means she can stay heavily involved with a club that has strong family ties for her.

Her boyfriend Michael Smith is a former Eagles player, while his father Derek is the club's president.

Derek's wife Jenny is the Eagles' canteen coordinator and it's in the canteen where Sally spends most of her time on match days at Bulimba, helping prepare and sell food.

Sally's step-brother Troy Mason continues the family connection. Mason plays for the club's colts side.

Sally is planning to work in England next year, so if judges choose her as Miss Queensland Soccer she will use the trip on offer to fly herself to Britain.





Michelle Hewett has been very busy in the last few months raising money for the Miss **Oueensland Soccer Quest.**

Among the Jimboomba's entrant activities have been several barbecues, a golf day and a trivia night.

The 19-year-old psychology student has had a blast being in the quest and is looking forward to this weekend's night of nights at the Italo-Australian Centre when the final judging will take place and someone will be crowned Miss Queensland Soccer 2000.

At the conclusion of this year the University of New England student plans to study secondary teaching at Griffith University.


If she is the quest winner, Michelle plans to choose either France or Ireland as her main trip destination.

"I've always wanted to go to those two countries," she said.

How they fared here and there

| XXXX LEAGUE | | | | |
|-------------------------|--------------------|-----------------|-------|-------|
| WYNNUM | Vs | T'WMBA RAIDERS | 0 - 2 | Rd24 |
| TARINGA ROVERS | Vs | B'BERG WAVES | 0-0 | |
| BRISBANE CITY | | IPSW KNIGHTS | 2-0 | Rd24 |
| | Vs | | | |
| GOLD COAST CITY | Vs | MT GRAVATT | 3-1 | Rd24 |
| BRISBANE LIONS | Vs | ROCHEDALE ROV | 4 - 2 | Rd24 |
| XXXX RESERVES | | | | |
| WYNNUM | Vs | T'WMBA RAIDERS | 4 - 1 | Rd24 |
| TARINGA ROVERS | Vs | B'BERG WAVES | 0-2 | Rd24 |
| BRISBANE CITY | Vs | IPSW KNIGHTS | 3-0 | Rd24 |
| | Vs | MT GRAVATT | 2 - 1 | Rd24 |
| GOLD COAST CITY | | | | |
| BRISBANE LIONS | Vs | ROCHEDALE ROV | 1 - 2 | Rd24 |
| XXXX YOUTH | | | | |
| BRISBANE CITY | Vs | IPSW KNIGHTS | 1-1 | Rd24 |
| WYNNUM | Vs | T'WMBA RAIDERS | 2 - 3 | Rd24 |
| TARINGA ROVERS | Vs | SUNSHINE COAST | 2 - 4 | Rd24 |
| GOLD COAST CITY | Vs | MT GRAVATT | 7-2 | Rd24 |
| | | ROCHEDALE ROV | 1-3 | |
| BRISBANE LIONS | Vs | | 1-0 | nu24 |
| SEMIPRO DIVISION | | | | 12 24 |
| NORTH PINE | Vs | ALBANY CREEK | 4 - 1 | Rd24 |
| NEWMARKET | Vs | NORTH STAR | 0 - 4 | Rd24 |
| UNI OF QLD | Vs | MITCHELTON | 1-0 | Rd24 |
| GRANGE THISTLE | Vs | PINE RIVERS UTD | 0 - 4 | Rd24 |
| | | | | 1.00 |
| SEMIPRO DIVISION | | | 1-0 | Rd24 |
| NORTH PINE | Vs | ALBANY CREEK | | |
| NEWMARKET | Vs | NORTH STAR | 1-1 | Rd24 |
| UNI OF QLD | Vs | MITCHELTON | 1 - 2 | Rd24 |
| GRANGE THISTLE | Vs | PINE RIVERS UTD | 0 - 4 | Rd24 |
| SEMIPRO DIVISION | 1 NORT | H YTH | | |
| PENINSULA POWER | | THE GAP | 2-2 | Rd24 |
| | Vs | ALBANY CREEK | 0-10 | Rd24 |
| NORTH PINE | Contraction of the | | 2 - 4 | Rd24 |
| NEWMARKET | Vs | NORTH STAR | 2-1 | Rd24 |
| UNI OF QLD | Vs | MITCHELTON | 2-1 | nu24 |
| SEMIPRO DIVISION | 1 SOUT | H | | |
| BEENLEIGH | Vs | OLYMPIC UTD | 2 - 7 | Rd24 |
| SOUTHS UTD | Vs | CAPALABA | 2 - 1 | Rd24 |
| REDLANDS UTD | Vs | SLACKS CREEK | 1-1 | Rd24 |
| | Vs | ROCKLEA UTD | 3 - 2 | Rd24 |
| ACACIA RIDGE | | | - | |
| SEMIPRO DIVISION | | H KES | | DdOA |
| BEENLEIGH | Vs | OLYMPIC UTD | 1 - 4 | Rd24 |
| SOUTHS UTD | Vs | CAPALABA | 1 - 1 | Rd24 |
| REDLANDS UTD | Vs | SLACKS CREEK | 0 - 4 | Rd24 |
| ACACIA RIDGE | Vs | ROCKLEA UTD | 0 - 3 | Rd24 |
| SEMIPRO DIVISION | | | | |
| | Vs | OLYMPIC UTD | 6 - 2 | Rd24 |
| BEENLEIGH | | CAPALABA | 1-0 | Rd24 |
| SOUTHS UTD | Vs | | 2-1 | Rd24 |
| REDLANDS UTD | Vs | SLACKS CREEK | | |
| ACACIA RIDGE | Vs | ROCKLEA UTD | 2 - 4 | Rd24 |
| AMATEUR DIVISION | 1 | | | |
| | Vs | ANNERLEY | 2-1 | Rd20 |
| SAMFORD | | S'SIDE EAGLES | 1-1 | Rd20 |
| MOGGILL UTD | Vs | | 1-3 | Rd20 |
| JIMBOOMBA | Vs | GOODNA & DIST | | |
| IPSWICH CITY | Vs | DARRA UTD | 1-2 | Rd20 |
| BROTHERS UTD | Vs | PENINSULA POWER | 4 - 4 | Rd20 |
| INALA CITY | Vs | SOUTH STAR | 3 - 0 | Rd20 |
| AMATEUR DIVISION | | | | |
| | | ANNERLEY | 0 - 2 | Rd20 |
| SAMFORD | Vs | | 1-2 | Rd20 |
| MOGGILL UTD | Vs | S'SIDE EAGLES | | |
| JIMBOOMBA | Vs | GOODNA & DIST | 5 - 1 | Rd20 |
| | | | | |

| g anu l | | | | | | |
|---|----------|---------------------|--------|----------------|--|--|
| | Vs | | 3 - 0 | Rd20 | | |
| IPSWICH CITY | | DARRA UTD | | Rd20 | | |
| BROTHERS UTD | Vs | PENINSULA POWER | 0-2 | | | |
| INALA CITY | Vs | SOUTH STAR | 2 - 3 | Rd20 | | |
| AMATEUR DIVISION | | | | | | |
| PINE HILLS | Vs | BAYSIDE UTD | 0 - 3 | Rd24 | | |
| PARK RIDGE | Vs | LOGAN CITY KINGS | 2 - 0 | Rd24 | | |
| CLAIRVAUX | Vs | BETHANIA RAMS | 5 - 1 | Rd24 | | |
| OXLEY UTD | Vs | MOOROONDU | 11 - 0 | Rd24 | | |
| WILSTON ATHLETIC | Vs | WOODRIDGE | 9-0 | Rd24 | | |
| AMATEUR DIVISION | 2 RES | | | | | |
| PINE HILLS | Vs | BAYSIDE UTD | 0 - 3 | Rd24 | | |
| PARK RIDGE | Vs | LOGAN CITY KINGS | 1-2 | Rd24 | | |
| CLAIRVAUX | Vs | BETHANIA RAMS | 0-2 | Rd24 | | |
| OXLEY UTD | Vs | MOOROONDU | 4 - 3 | Rd24 | | |
| WILSTON ATHLETIC | Vs | WOODRIDGE | 4 - 1 | Rd24 | | |
| AMATEUR DIVISION | | | | | | |
| LOGAN CITY KINGS | Vs | ANNERLEY | 5 - 2 | Rd20 | | |
| SOUTHS UTD | Vs | SAMFORD | 3-0 | Rd20 | | |
| PARK RIDGE | Vs | EASTS PINEAPPLE | 0-7 | Rd20 | | |
| BRIGHTON DIST | Vs | MOGGILL UTD | 3-0 | Rd20 | | |
| GREENBANK | VS | KINGSRIDGE | 7-0 | Rd20 | | |
| AMATEUR DIVISION | | KINGOTTEUL | 1.0 | 11020 | | |
| | Vs | BRISBANE LIONS | 2-6 | Rd20 | | |
| NEWMARKET | VS VS | IPSW KNIGHTS | 3-0 | Rd20 | | |
| MT GRAVATT | | | 1-2 | Rd20 | | |
| SOUTHS UTD | Vs | MITCHELTON | 3-0 | | | |
| BRISBANE CITY | Vs | CAPALABA | | Rd20 | | |
| THE GAP | Vs | UNI OF QLD | 6-1 | Rd20 | | |
| TARINGA ROVERS | Vs | WYNNUM | 2 - 1 | Rd20 | | |
| AMATEUR DIVISION 5 | | | | - | | |
| NORTH PINE | Vs | ALBANY CREEK | 2-0 | Rd20 | | |
| GRANGE THISTLE | Vs | ACACIA RIDGE | 3 - 0 | Rd20 | | |
| NORTH STAR | Vs | IPSW KNIGHTS | 0 - 5 | Rd20 | | |
| SLACKS CREEK | Vs | UNI OF QLD | 4 - 7 | Rd20 | | |
| PINE RIVERS UTD | Vs | S'SIDE EAGLES | 1 - 1 | Rd20 | | |
| PARK RIDGE | Vs | SOUTHS UTD | 1 - 6 | Rd20 | | |
| AMATEUR DIVISION 6 | | | | | | |
| IPSW KNIGHTS | Vs | PINE RIVERS UTD | 3 - 0 | Rd23 | | |
| ALBANY CREEK | Vs | TARINGA ROVERS | 0 - 2 | Rd23 | | |
| CAPALABA | Vs | NEWMARKET | 4 - 1 | Rd23 | | |
| REDLANDS UTD | Vs | BRISBANE CITY | 3 - 1 | Rd23 | | |
| UNI OF QLD | Vs | NORTH STAR | 5 - 1 | Rd23 | | |
| SAMFORD | Vs | SLACKS CREEK | 0-14 | Rd23 | | |
| OXLEY UTD | Vs | EASTS PINEAPPLE | 4 - 2 | Rd23 | | |
| | | | | | | |
| HEY! Help ou | ir spo | rt thrive and at th | e san | ne | | |
| time enhance | e you | ır business Bec | come | a | | |
| Т | BI | EBLUE | | | | |
| The second se | | | | | | |
| QUEENSLANDER | | | | | | |
| There are three levels of participation - | | | | | | |
| Silver, Gold & Platinum | | | | | | |
| Each level has its own benefits, including | | | | | | |
| cianage at Party Park and tickets to Strikers | | | | | | |
| signage at Perry Park and tickets to Strikers | | | | | | |
| home games (depending on level of participation) | | | | | | |
| Why not ask about them? | | | | | | |
| To find out more about Queenslanders helping | | | | | | |
| Queenslanders, contact: | | | | | | |
| Josie deMoor - 3252 5327 or | | | | | | |
| | | | | | | |
| 0414 695 444 | | | | | | |
| | 211. | | | And the second | | |



COLD CHANGE HITS QLD.