

Vol 9-12 May 18, 2000 \$2.00 Junior Tables INSIDE Read raves on page 22 Finals decision

Support those who display this sign ENSLANDER finalised page 20

HOT SPECIALS Authentic Replica soccer shirts

Normally \$110.00 - NOW ONLY \$55.00

Man Utd (H&A)
Liverpool (H&A)
Leeds Utd (H&A)
Arsenal (H&A)
Sunderland (H)
Tottenham Hotspur (H&A)
Leicester City (H)
Middlesborough (H&A)
Chelsea (H)
West Ham Utd (H)
Everton (H)
Aston Villa (H)
Coventry City (H)
Southampton (H)

Wimbledon (H)
Newcastle Utd (H&A)
Bradford City (H)
Derby County (H)
Watford (H)
Sheffield Wednesday (H)
Manchester City (H)
Blackburn (H)
Glasgow Rangers (H)
Celtic (H)
Brazil (H)
Lazio (H)

Juventus (H)

AS Roma (H)

AC Milan (H&A)
Inter Milan (H&A)
England (H&A)
Fiorentina (H)
Holland (H)
Italy (H)
Bayern Munich (H)
Borussia Dortmund (H)
Ajax (H)
Barcelona (H)
Real Madrid (H)
PSV Eindhoven (H)
Feyernoord (H)

Perry Park & Rochedale Rovers Ph: 07 3852 5955 - 07 3841 5959 Eftpos - Bankcard - Mastercard Amex - Visa <www.geocities.com/anfieldsports>

Anfield Sports "Your One Stop Soccer Shop"

Clem Jones Wright & Associates

Consulting Surveyors, Planners & Property Consultants

Licensed Surveyors and Planners Experienced in Property Development

and all aspects of surveying, including Urban and Rural Subdivisions, Building

Unit and Group Title Developments, Engineering and Topographic Surveys,

GPS Surveys, Stockpile Surveys and Lease Surveys.

CITY

Suite 4, Portman Place 220 Boundary Street Spring Hill Q 4000 Tel: 07 3839 0142 NORTHSIDE

12 Camarsh Drive Murrumba Downs Qld 4503 Tel: 07 3886 3620 SOUTHSIDE 758 Old Cleveland Rd Camp Hill

Qld 4152 Tel: 07 3398 2969



A Member of the Clem Jones Group



Editorial

The Socceroos are coming!.... Australia meets Paraguay at The Gabba on Monday, June 12, and with it being a public holiday, there shouldn't be any excuses for people not getting out to the game to support their national team.

After all, how many times do Australia play matches in Brisbane? It's a great opportunity to show the rest of the country that we in Brisbane and Queensland are passionate about the world game.

Wouldn't a crowd of 30,000 be great? Don't laugh, we can do it.

The match will also be a great test for The Gabba before the venue is used for the Olympic Games later this year.

With the Socceroos playing, a few local matches have had to be rescheduled.

The Premier League match between Taringa and Wynnum set down for Monday, June 12 will now take place on Sunday, June 11 from 2.45pm at Jack Speare Park.

The reserves and youth matches between the two clubs have also been moved and will be played at 12.45pm and 10.45am respectively on the Sunday before the Socceroos match.

Other matches having been shifted from the Monday to the Sunday are the semi pro, reserves and youth matches between Easts and Souths at Heath Park. These games will be played at 2,45pm, 12.45pm and 10.45am.

Also on the move to the Sunday is the amateur division one match (2.45pm), plus the reserves encounter (12.45pm), between Brothers United and Darra United at Raymond Park.

Moving from the Monday to Friday, June 9 at 7.30pm is the amateur division five clash between North Pine and Southside Eagles at Bob Brock Park.

Eye On Soccer apologises should you come across incorrect squad numbers on the Premier League pages.

It is a prerequisite of clubs to advise this office of any changes to their squad list every Monday. However, there are some clubs we haven't heard from since before the start of the season.

How it was in round 13

The Wynnum Wolves were the big movers following the completion of round 13, being the only top four side to record a victory.

Fourth before the weekend, the Wolves are now second courtesy of their 2-1 away win over Rochedale and Gold Coast City's 4-2 defeat of Brisbane Lions at Richlands.

Leaders Brisbane City could only manage a 1-1 draw with bottom side Mount Gravatt, which has resulted in the Wolves narrowing the gap between them and the premiership favourites to six points.

Wolves coach Peter Tokesi was elated after his side's victory at Underwood Park on Saturday night.

"It's fabulous. To beat Rochedale is harder for us to beat (Brisbane) City and Lions," Tokesi said.

"Their game doesn't suit our style."

But the Wolves were able to overcome their problems quickly, taking a 2-0 lead into half-time courtesy of a Paul DeVries double.

An Alun Evans free-kick put Rochedale back in the match in the second-half, but the visitors were able to hang on for a vital victory.

The Wynnum victory put the pressure on Lions the next day when they met the Gold Coast at Lions Stadium.

Win and they would stay second. Lose and they would drop to third, two points behind the Wolves.

Unfortunately for Lions' supporters the latter situation prevailed, with the Gold Coast proving too strong.

A Neil Ferguson double and one goal each to Lee Vernon and Steve Fitzsimmons secured the three points for the Coast. Lions goals came from their deadly striking duo Sasa Radulovic and Royce Brownlie.

Coast coach Ken Lindsay said he "couldn't be happier" with the win.

"It was a very good result," he said.

"I still think we can play better."

Lindsay said the key to victory was his side's lethal efforts in front of goal.

"Our finishing was good. We took our chances well."

In contrast, Brisbane City struggled to find the net at Dittmer Park on Saturday night, courtesy of some poor finishing and a fine display of goalkeeping from Mount Gravatt's Adam Lebihan.

Mount Gravatt took a first-half lead through Max Scott, with City leaving it late to grab an equaliser courtesy of Mark Battistin.

Adding to City's off night was the second-half sending off of midfielder Nathan Carlos.

City coach Danny Wright said he was "a little bit disappointed" with the result.

"We created far too many chances to score only once,' he said.

"The more the game went on, the more frustrated the players became."

Wright had a dig at the venue, saying it was difficult to play soccer "on a field like that".

"If we want the XXXX League to improve its standard we have to look at some of the fields and make sure they are up to scratch."

In the weekend's other Premier League match, Taringa recorded a good 2-1 away win over the Toowoomba Raiders at Gold Park on Sunday.

Goals to Craig Collins and Matthew Packer proved to be enough for Taringa. Brent Hyslop replied for the Raiders who have slipped to ninth on the ladder. Taringa is in seventh spot.

PREMIER PREVIEW - Gold Coast City v Rochedale Rov

Gold Coast City can overtake Rochedale Rovers, its opponents tomorrow night (Friday) at Palm Beach, with a win.

Rochedale currently hold fourth spot with 22 points, one ahead of a rapidly improving Gold Coast side, the early season woes of which are a distant memory.

Gold Coast showed great form to defeat heavyweights Brisbane Lions 4-2 last Sunday at Richlands, while Rochedale lost 2-1 at home to Wynnum.

Coast coach Ken Lindsay said another victory tomorrow night was vital.

"We want to get into that top four," he said.
"If we play to our potential, we have every chance of getting a result. We have a good attitude."

Rochedale has hit a rocky patch after at one stage winning five matches straight to be just four points behind leaders Brisbane City.

Since then Rovers have lost two matches in a row to drop two spots down the ladder.

With Brisbane City moving further away Rochedale, the Peter Bannon-coached side will be desperate for victory.


But don't be surprised if a third consecutive loss is coming Rochedale's way. Many are now tipping the Gold Coast to have the best chance of overhauling Brisbane City.

It was only last year the Coast went down to the current league leaders in the grand final. With club run semi-final series being proposed for this year, it wouldn't be surprising if these two teams met in a decider again.

WHO'S HOT: Neil Ferguson scored twice for the Gold Coast in his side's 4-2 win over Brisbane Lions last Sunday. Rochedale's Matt Olley is due to score after a couple of games without a goal.

LAST TIME THEY MET: Round five - Rochedale Rovers 1 drew with Gold Coast City 1, Underwood Park, March 17.

TIP: Gold Coast City 2-1



Gold Coast City v Rochedale Rov

Palm Beach SC, Palm Beach Friday May 19, 7pm

GOLD COAST CITY

- 1 Jamie Irwin
- 2 Adam Evans
- 2 Dabbia Danall
- 3 Robbie Boxall
- 4 Cameron Watson
- 5 Nathan Woodbridge
- 6 Neil Ferguson
- 7 Steve Fitzsimmons
- 8 Adam Hayward
- 9 Lee Vernon
- 10 Tony Pearcey
- 11 Kris Dodd
- 12 (Not Allocated)
- 13 Warren Allen
- 14 Karl Dodd
- 15 Robbie Millican
- 16 Adam Vermillion
- 19 Nathan Thompson
- 10 Naman mor
- 20 Adem Poric
- Rgk. Glenn Moss

ROCHEDALE ROVERS

- 1 Graham Ross
- 2 Paul Grugan
- 3 Ross Davidson
- 4 Dwayne Good
- 4 Dwayne Good
- 5 Damian Harris
- 6 Alun Evans
- 7 Nick Seeley
- 8 Michael Legg
- 9 Matt Olley
- 10 Clayton Koch
- 11 Gareth Dorey
- 12 Roy Huth
- 13 Nenad Skulic
- 10 INGIIAU SKUIIC
- 14 Danny Stowers
- 15 Greg Anderson
- 10 dieg Anderso
- 16 Adam Watson
- 17 (Not allocated)
- 18 Andy Monement
- 19 Darren Bender
- 20 Todd Rumble

PREMIER PREVIEW - WYNNUM WOLVES V MT GRAVATT

Wynnum coach Peter Tokesi says that despite the Wolves being placed second on the Premier League ladder, they are not considered by several teams as being in the same class as Brisbane City, Brisbane Lions and Rochedale.

That's why matches such as the Wolves encounter on Saturday night against last-placed Mount Gravatt at Carmichael Park are danger games.

"Teams think they are a chance to get the points from us," Tokesi said.

"We've got to earn respect."

The Wolves are well on the way to being a side that other Premier League clubs fear. After a tough campaign last season, they have bounced back well to be currently placed second on the ladder.

In form duo Owen Filewood and Mark Alaru have proved a menace for opposing defences, as has midfielder Aaron Thiesfield, who when free of injury looks one of the league's best players.

Tokesi is wary of Mount Gravatt, saying the Hawks always gave the Wolves trouble.


Mal Bland has done well in guiding an inexperienced Hawks line-up this season. Despite being last on the ladder, Mount Gravatt has the capabilities to trouble star outfits.

Last Sunday against Brisbane City the Hawks nearly pulled off one of the upsets of the season, hitting the post in the final minute. A goal would have given Mount Gravatt a 2-1 win.

WHO'S HOT: Paul DeVries scored twice for Wynnum in the Wolves 2-1 win over Rochedale last weekend. Mount Gravatt goalkeeper Adam Lebihan was in fine form on Sunday.

LAST TIME THEY MET: Round five -Wynnum Wolves 4 d Mount Gravatt 1 Dittmer Park, March 19.

TIP: Wynnum 3-1



Wynnum Wolves v Mt Gravatt

Carmichael Park, Toowoomba Saturday May 20, 7pm

WYNNUM WOLVES

- Garth McCulloch
- Shane Gilrov
- 3 James Gowans
- Steve Foreshaw
- 5 Duncan Easton
- 6 Paul DeVries
- Danny Flaskas
- 8 Anthony Roche
- Stuart Popplewell
- (Not allocated)
- Owen Filewood
- Aaron Thiesfield
- B. Travers-Jones
- 14 Nick Hadland
- 15 Cameron Filewood
- 16 Luke Dodson
- 17 Mark Alaru
- 18 Scott Rocker
- 19 (Not allocated)
- 20 Damian Rogers

Rok Nathan Minter

Mt GRAVATT

- Adam Lebihan
- 2 Kieran Galloway
- 3 Ben Stabler
- 4 Richard Holliday
- 5 Nathan Fairley
- 6 Brett Jones
- 7 Joel Smith
- 8 Anthony McCullough
- 9 Brendan Seipel
- 10 Drew Oberle
- 11 Calvin Gnech
- 12 Mike Rowland
- 13 Max Scott
- 14 Andrew Davidson
- 15 (Not allocated)
- 16 Robin Gosney
- 17 Lincoln Greaves
- 18 Wade Baldwin
- 19 Naoki Uemura

PREMIER PREVIEW - Brisbane Lions v Bundaberg Waves

Buoyed by the recent signings Canberra Cosmos trio Robbie Hooker, Glen Kolpak and Andrew Clarke, the Bundaberg Waves will be no pushovers when they travel to Richlands to meet Brisbane Lions on Saturday night.

Refreshed after a week off, Waves could spring an upset on a faltering Lions outfit.

Lions have been patchy at best in recent outings, with last Sunday's 4-2 home loss to Bundaberg relegating the John Ogden-coached side to third on the Premier League ladder.

That's two spots and eight points behind league leaders Brisbane City, so with the season about to enter its second half, Lions cannot afford to drop too far behind their arch-rivals if they want to finish first.

Bundaberg has problems at the other end of the table. The Waves not playing last weekend allowed Taringa to move ahead of the Bundaberg side on the ladder.

Waves are now placed eighth, with 13 points from as many matches. Of greatest concern to Bundaberg coach Tony Walmsley would be the fact his side has only scored 10 goals this season, the lowest by any Premier League club.

It's for that reason that the signing of former Brisbane Strikers player Kolpak could be the acquisition of the season.


Hooker's Socceroo experience will also help seal up a leaky Waves defence that has conceded 21 goals this campaign.

Patrons are reminded that the match will kick-off at the later than normal time of 8pm.

WHO'S HOT: Striking duo Sasa Radulovic and Royce Brownlie have scored 17 of Lions 24 goals this season. The time is right for a Bundaberg player to step up to the plate.

LAST TIME THEY MET: Round five -Brisbane Lions 4 d Bundaberg Waves 0, Thabeban Sports Complex, March 18.

TIP: Brisbane Lions 2-1



Brisbane Lions v Bundaberg Waves

Lions Stadium, Richlands Saturday May 20, 8pm

BRISBANE LIONS

- 1 Anthony Breaden
- Jamie Lowndes
- 3 Darren Sime
- Raj Kumar
- Chris Day
- 6 Darren Hillier
- Steve Jackson
- 8 Des Hughes
- Royce Brownlie
- Scott Robertson
- Sasa Radulovic
- 12 Danny Britton
- 13 B Lewandowski
- 14 Warren Moon
- 15 Grant Dickens
- 16 Shaun Molenda
- 17 Steve Bland
- 18 Glen Farinazzo
- 19 Ryan Hanger
- 20 Corey Hagell
- 21 Brett Dickens

BUNDABERG WAVES

- 1 Corev Baldock
- 2 Robbie Hooker
- 3 Robert Thatcher Dale Zimmerlie
- 5 Lucas Read
- 6 Tony Roebuck
- Jason Chapman
- 8 Jacob Noe 9 Nick Maas
- 10 Glen Kolpak
- 11 Rodney Cooper
- 12 Troy Hews
- 13 (Not Allocated)
- 14 Peter Bock
- 15 Andrew Clarke
- 16 Jason Keune
- 17 Brett Kitching
- 20 Robert McVie

PREMIER PREVIEW - Taringa Rovers v Ipswich Knights

Taringa Rovers can make it three straight Premier League wins if they beat the Ipswich Knights at Jack Speare Park on Sunday.

The streak would be a grand achievement considering Rovers have only won three times in 13 matches this season.

One of those wins came over the Knights at Bundamba earlier this season.

Rovers have found form of late to move to seventh place, putting some space between them and cellar dwellers Mount Gravatt.

Victory on Sunday would see Taringa draw level on points with the sixth-placed Knights, who have been inconsistent all year.

Ipswich's 13-match record of five wins, one draw and seven losses has disappointed coach Frank Pimblett. Only Mount Gravatt has lost more matches.

Already five points behind fifth-placed Gold Coast, the Knights could fall even further behind the top half of the ladder with a loss this weekend.

The Knights are in desperate need of a return to fitness of playmaker Brenley Jefferd. His vision and creativity have been sorely missed.

But his hamstring injury isn't likely to have mended in time for Sunday's match.

Also missing from the Knights line-up will be their leading goalscorer John Clark, who is suspended because of points accumulation.

Pimblett has the option of moving Richard Hilli forward from the midfield to partner Peter Hinks or may elect to start up front with utility Tim Reece.

WHO'S HOT: Craig Collins keeps grabbing important goals from the Taringa midfielder. Peter McKendrick has been an inspiration for the Knights in defence.

LAST TIME THEY MET: Round five - Taringa Rovers 2 d Ipswich Knights 0, Eric Evans Reserve, March 19.

TIP: 1-1



Taringa Rovers v Ipswich Knights

Jack Speare Park, Indooroopilly Sunday May 21, 2.45pm

TARINGA ROVERS

- 1 Clint Dal Santo
- 2 Shane Barnes
- 4 Damien Volker
- 5 Craig Slaughter
- 6 Craig Barnes
- 7 Francis Cosson
- 8 Craig Collins
- 9 Cameron Donohue
- 10 Steve Dawe
- 11 Darvl Hathaway
- 12 Cameron Williamson
- 13 Mathew Bastion
- 14 Niki Kuyper
- 15 Daniel Pitkin
- 16 Neil Reed
- 17 Michael Oslar
- 18 Gianni Culpo
- 19 Willie Carter
- 20 Malcolm VanDeGraff

IPSWICH KNIGHTS

- 1 Jason Lucas
 - 2 Ken Caldwell
 - 3 (Not allocated)

 - 4 Andrew King
 - 5 Clint Scott
 - 6 Peter Hinks
 - Brenley Jefferd
 - 8 John Clark
 - 9 Trent Griffiths
- 10 Peter McKendrick
- 11 Steven Hughes
- 12 Tim Reece
- 13 Stewart Drinkeld
- 14 Scott Stenzel
- 15 Adam Le Flav
- 16 Wayne Adams
- 17 Andrei Gacesa
- 18 (Not allocated)
- 19 Richard Hilli

Rgk. Nathan Gee

PREMIER PREVIEW - Brisbane City v T'wmba Raiders

Brisbane City coach Danny Wright says his players are "champing at the bit" to take on the Toowoomba Raiders at Spencer Park on Sunday.

Wright said his team was keen to make amends for dropping points in last Saturday night's 1-1 draw at Mount Gravatt.

"The boys want to start hitting the net again." he said.

The league leaders wasted several good chances against the Hawks, much to their coach's dismay.

But Wright is at least pleased his side is still creative in attack.

"I can't fault the players effort."

City go into Sunday's match six points ahead of nearest rivals Wynnum. The Raiders are 20 points behind the leaders in second last place.

It's been a tough season for the Toowoomba side. Two wins from just 13 matches would not please Raiders coach John Garside.

The Raiders have only managed 13 goals, with only Bundaberg Waves (10) having found the back of the net fewer times.

But Wright won't underestimate Toowoomba, knowing his side has already been punished this season for indifferent efforts against lowly-placed teams.

Chris Slater still isn't' ready to make his return to the City line-up following a knee injury, but Wright is pleased with the progress his star striker is making.

"He should be right to go in a couple of weeks," Wright said.

WHO'S HOT: Mark Battistin scored again for City last weekend. making it four goals in quick time since his return from the Strikers. Brent Hyslop scored his second Premier League goal of the season for Toowoomba last Sunday.

LAST TIME THEY MET: Round five: Brisbane City 3 d Toowoomba Raiders 0, Gold Park, March 19.

TIP: Brisbane City 3-0



Brisbane City v Toowoomba Raiders

Spencer Park, Newmarket Sunday May 21, 2.45pm

BRISBANE CITY

- 1 Mark Bland
- 2 Warren Cooley
- 3 Aaron Aldridge
- 4 Clifford Tuck
- 5 Wavne Strange
- 6 Scott Elliott
- Pablo Aviles
- 8 Demetri Theochari
- 9 Vedran Becirbegovic
- 10 Chris Slater
- 11 Allan Cameron
- 12 Christopher Spurr
- 13 Boian Vilic
- 14 Nathan Carlos
- 15 Damien Waugh
- 16 Michael Grammatico 16 Shane Biber
- 17 Barry Wilkinson
- 18 Mark Battistin
- 19 Stephen Starr
- 20 Scott Higgins,

TOOWOOMBA RAIDERS

- 1 Trevor Gilliland
- 2 Colin Hackwood
- 3 Martin James
- 4 Ken Duncan
- 5 Brent Hyslop
- 6 Anthony Brown
- 7 Gavin Freier
- 8 Leigh Ramia
- 9 Cameron Williams
- 10 Jamie Miller
- 11 Steve Willmot
- 12 Jason Bosward
- 13 Ashley Fox
- 14 Steve Wilkes
- 15 Chris Wilkes
- 17 Craig McConnell
- 18 Adam Nicholson
- 19 Martin Rees
- 20 Liam Hackwood

EYE ON SOCCER TABLES UNI OF OLD BRISBANE CITY 25 PINE RIVERS UTD 11 WYNNUM 15 22 THE GAP 12 **BRISBANE LIONS** NEWMARKET 12 **ROCHEDALE BOV** NORTH STAR 14 21 19 19 16 **IPSW KNIGHTS** TARINGA ROVERS 13 14 25 13 3 30 GRANGE THISTLE 11 10 21 13 B'BERG WAVES 13 23 10 T'WMBA RAIDERS 13 2 4 7 MT GRAVATT 13 **SEMIPRO DIVISION 1 NORTH YTH** XXXX RESERVES PENINSULA POWER 13 11 BRISBANE LIONS 13 13 BRISBANE CITY THE GAP 13 ROCHEDALE ROV PINE RIVERS UTD 26 19 23 T'WMBA RAIDERS UNI OF QLD 0 6 39 24 21 GOLD COAST CITY 13 24 17 22 WYNNUM IPSW KNIGHTS 13 21 20 16 9 9 24 10 TARINGA ROVERS 13 3 13 3 9 20 30 10 8 16 31 9 ALBANY CREEK 2 3 MT GRAVATT 13 B'BERG WAVES SEMIPRO DIVISION 1 SOUTH BRISBANE LIONS 13 **FASTERN SUBS** ROCHEDALE ROV 12 32 OLYMPIC UTD 26 20 WYNNUM 19 19 19 11 19 ACACIA RIDGE SOUTHS UTD 22 19 28 BRISBANE CITY **ROCKLEA UTD** 19 GOLD COAST CITY 13 18 27 14 28 17 T'WMBA RAIDERS 12 29 18 16 17 SLACKS CREEK 22 32 11 TARINGA ROVERS 13 3 2 8 REDLANDS UTD 11 2 1 8 18 26 19 5 6 IPSW KNIGHTS 13 2 BEENLEIGH MT GRAVATT PREMIER LEAGUE LEADING SCORERS SEMIPRO DIVISION 1 SOUTH RES Sasa Radulovic - Brisbane Lions SOUTHS UTD Matt Olley - Rochedale Rovers Goals CAPALABA Chris Slater - Brisbane City **ROCKLEA UTD** 28 24 Royce Brownlie - Brisbane Lions Owen Filewood - Wynnum Wolves REDLANDS UTD 23 18 EASTERN SUBS SLACKS CREEK 24 13 Allan Cameron - Brisbane City 19 23 12 OLYMPIC UTD Mark Alaru - Wynnum Wolves ACACIA RIDGE 12 2 1 9 9 40 Nick Maas - Bundaberg Waves Goals BEENLEIGH 5 Goals Steve Fitzsimmons - G. C. City **SEMIPRO DIVISION 1 SOUTH YTH SEMIPRO DIVISION 1 NORTH** SOUTHS UTD 37 15 27 UNI OF QLD 13 25 CAPALABA PINE RIVERS UTD 11 22 SLACKS CREEK NORTH STAR 15 24 EASTERN SUBS 17 22 MITCHELTON 20 18 NORTH PINE THE GAP ACACIA RIDGE NEWMARKET 11 59 14 42 5 BEENLEIGH 12 1 2 9 ALBANY CREEK OLYMPIC UTD GRANGE THISTLE 11

Simply a Kick in the Grass...

EYE ON SOCCER TABLES

DARRA UTD IPSWICH CITY MOGGILL UTD INALA CITY GOODNA & DIST S'SIDE EAGLES PENINSULA POWEI	9 9 9 9 9 9 9	7 6 5 5 5 3 3	2 2 2 1 3	1 2 2 2 2 2 3 3 3 3 3 3 3 3 3 3 3 3 3 3	23 21 27 24 21 16	16 13 15 17 17 13 15	21 20 17 17 16 12 10	EASTS PINEAPPLE PENINSULA POWER BRIGHTON DIST GREENBANK LOGAN CITY KINGS ANNERLEY SOUTHS UTD	8 8 7 8 8 9	7 6 5 4 4 3	0 1 1 0 2 1 0	1 1 3 2 4 5	41 21 27 33 32 17 14	8 21 7 19 9 16 12 15 21 14 23 13 18 9	3
SAMFORD SOUTH STAR BROTHERS UTD ANNERLEY JIMBOOMBA	9 9 9	3 3 2 2 1	1 0 2 1	5 6 5 6	11 16 19 16	17 30 25 19 25	10 9 8 7 6	SAMFORD PARK RIDGE MOGGILL UTD KINGSRIDGE	8 8 8	3 2 1 0	0 2 0 1	5 4 7 7	16 18 3 5	23 9 35 8 36 3 35 1	3
AMATEUR DIVISION 1 F								AMATEUR DIVISION 4 BRISBANE LIONS UNI OF QLD WYNNUM	9 9	8 7 7	1 0 0	0 2 2	47 31 21	12 25 13 21 9 21	
PENINSULA POWE IPSWICH CITY S'SIDE EAGLES ANNERLEY	R 9 9 9	8 6 5 5	1 2	2 2	36 26 33 14	8 18 14 9	24 19 17 16	TARINGA ROVERS BRISBANE CITY SOUTHS UTD MITCHELTON	9 9 9	6 4 4 2	1 3 2 3	2 2 3 4	28 19 15 18	19 19 12 15 18 14 20 9	5
MOGGILL UTD SAMFORD JIMBOOMBA	9 9	5 4 4	1 1 1	3 4 4	16 18 17	12 18 20 28	16 13 13 12	IPSW KNIGHTS CAPALABA MT GRAVATT	9 9	3 2 2	0 1 1	6 6	15 17 13	21 9 32 7 30 7	7
DARRA UTD BROTHERS UTD INALA CITY GOODNA & DIST	9 9 9	4 3 3 1	2 1 1	4 5 7	22 21 16 11	25 23 23	11 10 4	THE GAP NEWMARKET AMATEUR DIVISION 5	9	2 0	0 2	7 7	18 10	28 6 38 2	2
SOUTH STAR	9	0	1	8	9	41	1	GRANGE THISTLE IPSW KNIGHTS UNI OF QLD NORTH STAR	9 9 9	9 8 6 6	0 1 3 1	0 0 0 2	34 54 52 37	8 27 9 25 4 21 7 19	5
AMATEUR DIVISION 2 BETHANIA RAMS BAYSIDE UTD PARK RIDGE	13 13 13	12 7 8	4	2	88 23 35	11 16 21	36 25 24	SLACKS CREEK ACACIA RIDGE PINE RIVERS UTD NORTH PINE	9 9 9	5 4 3 2	1 0 2 3	3 5 4 4	45 22 43 27	18 16 23 12 24 11 13 9	2
WILSTON ATHLETIC WOODRIDGE PINE HILLS	13 13 13 12	8 6 4 4	2 3	5	29 45 22 24	27 38 43 26	24 20 15 14	SOUTHS UTD S'SIDE EAGLES ALBANY CREEK	9 9 9	3 2 0	0 1 0	6 6 9	23 18 7	32 9 24 7 75 0	7
OXLEY UTD LOGAN CITY KINGS CLAIRVAUX MOOROONDU	THE PARTY OF	4 4 0	2	7	27 22 9	30 22 90	14 13 0	PARK RIDGE AMATEUR DIVISION 6 SLACKS CREEK	9	0	0	9	73	127 0 16 33	
AMATEUR DIVISION 2 I	RES							NEWMARKET CAPALABA TARINGA ROVERS	12 12 12	10 8 8	1 2 2 2	1 2 2 3	50 62 32 54	14 31 17 26 9 26 13 23	6
WILSTON ATHLETIC BETHANIA RAMS CLAIRVAUX	13 13 12 12	9 9 7 6	0 2	4 3	30 44 27 32	18 17 15 20	29 27 23 21	UNI OF QLD REDLANDS UTD NORTH STAR ALBANY CREEK	12 12 12 12	7 6 5	2 2 0	3 4 5 7	36 28 19	13 23 27 20 32 17 38 15	7
OXLEY UTD BAYSIDE UTD PINE HILLS WOODRIDGE	13 13 13	5 5 5	2 1 1	6 7 7	18 27 21	25 27 26	17 16 16	BRISBANE CITY EASTS PINEAPPLE IPSW KNIGHTS	12 12 12	4 3 3 2	0 3 3	8 6 6 9	23 20 15 14	36 12 41 12 38 12 38 7	2
PARK RIDGE LOGAN CITY KINGS MOOROONDU	13 3 13 13	5 4 2	2	7	21 22 17	35 22 54	16 14 6	SAMFORD OXLEY UTD PINE RIVERS UTD	12 12 12	2 0	1 1	9 11	15 12	48 7 86 1	7













thick of things

with Lions

Radulovic

Toowoomba Raiders v Wynnum Wolves

4pm - Gold Park, Toowoomba

2.45pm - Oval 3, St Lucia Campus

Grange Thistle v Albany Creek

2.45pm - Wallace J Dann Oval, Grange

Gold Coast 'keeper clears

Royce Brownlie 's arrival

the ball before Lions'

NORTHERN SEMIPROS AND CONS

The surprises just keep popping up in the northern semi pro competition, with North Pine handing out a 4-2 result to reigning premiers North Star.

The result could not have come at a worse time for North Star, a side that has struggled for consistency of late.

For North Pine though, it was a real confidence booster and a result, which must give the club favouritism for this weekend's clash with The Gap, despite their impressive 8-0 victory over current champions Albany Creek.

Both results were quite extraordinary given the current climate of the competition, and both victories were matches won away from home.

But for North Pine coach Trevor Rodman, his side's win over North Star was something that had been coming for a while.

"That was the first time this year that we actually had a full squad to chose from," Rodman said.

"But injury problems aside, I think that was a victory that had been on the cards for a while now.

"We'd had several close games against Uni, Mitchy and Rivers and I think it was just a matter of time before we converted one of those close matches into maximum points.

Rodman must now re-evaluate his side's goals for this season, which at the start of the year were to finish in the top six.

"We had a fairly good first round and I think after that we needed to rethink our objectives for the season," the North Pine coach said.

"Our goal is still to be competitive and finish in the top six, but I think deep down there's a feeling amongst the club that we can make the top four if we really put our minds to it."

North Star's loss now leaves them in a fairly precarious situation, as the club approaches this weekend's matches with a bye next to its name.

With University enjoying a fairly straight forward 4-1 win over Grange Thistle last weekend, the students are now three points clear of North Star on the table, with a game in hand.

Victory over Pine Rivers on Sunday afternoon would give Uni a much needed six point buffer over the reigning champions, whilst also putting five points between themselves and the now second-placed Rivers.

And that fact has not gone unnoticed by the students' coach, Tibor Hagymas.

"That is a nice prospect to be faced with, but we haven't really been focusing to heavily on that," Hagymas said. "I think the most important thing is to keep winning week in and week out and not fall into complacency."

After last weekend's results, this match has now turned into a top of the table clash, with both University and Rivers in good form.

Rivers has been grinding its victories out round by round, last week downing Newmarket 2-1, however Hagymas believes that is the sign of a good team.

The club's attack is not the most potent in the league, however Bob Hamilton has got Rivers working extremely well in defence.

"Rivers haven't lost a match since we beat them in the opening round," Hagymas said. "They're on a roll at the moment but we broke North Star's roll a few weeks back and I'm pretty confident we can do the same thing against Rivers."

Another side still well and truly in the premiership hunt is Gary McDowall's Mitchelton outfit. They had last week's bye, yet still find themselves just five points off the lead

This week they take on Newmarket, in a match that could go either way. The difference between these two sides has been that Mitchelton has come away with maximum points from most of its matches, while Newmarket has had a draw on too many occasions.

Make no mistake though, despite the apparent mismatch, these teams are a lot closer than what their ladder positions would indicate, and this encounter will be a very good spectacle.

In the only other match in the north this weekend, Albany Creek will travel to Grange Thistle on Sunday afternoon.

SOUTHERN SEMIPROS AND CONS

The Eastern Suburbs juggernaut rolls on in the southern competition, with the Tigers securing their biggest win yet last weekend, humbling the young Capalaba side 10-0.

Unfortunately results like this are becoming all too common in the southern division, and with talks of a combined semi-pro competition next year, it looks as though the majority of teams in that league, should it come to fruition, will be from the north.

That loss comes as a big blow for Capalaba, a club that is in a rebuilding and blooding phase for its younger players.

The Bulldogs had been travelling quite well prior to the weekend and were up among the top sides, however the 10-0 result has really highlighted the difference in class between Eastern Suburbs and the rest of the southern competition.

"I thought they were absolutely terrific," said Capalaba coach David Large. "They played wonderful football and I think on that particular day would have given any XXXX League side a run for its money.

"I think last week when we played Olympic, they showed us that they were really a class above us, and I think after watching Easts last weekend, that they are a class above Olympic again. To be honest I think they will be very tough to beat this year."

Despite the 10-0 loss, Large remained philosophical about his side's performance.

"We were given a lesson in how to play football, even though we were down in numbers because of a few injuries and suspensions," the Capalaba coach said.

"I think that last weekend was excellent for some of our younger players, who thought they knew what regular first team football was all about.

"Needless to say that this week I will be making four or five changes for the match against Beenleigh, just to steady the ship a bit and add a bit more experience to the side.

"But I don't see last weekend's result as a

major drama. I think it had been coming for four or five weeks and the circumstances really did expose our vulnerability."

Easts are now ten points clear of Olympic on the league ladder and at this stage look odds on to claim an easy premiership crown.

This Saturday night they take on second placed Olympic, who must win the encounter or risk being left 13 points behind the Tigers this time next week.

It would be fair to say that sort of lead as the half way mark of the season approaches, would be far too much to haul in, and the southern premiership race could be all but over.

Further down the table and Acacia Ridge has emerged in the top three following a series of hard fought results, including last weekend's 2-1 victory over Redlands.

While their victories have not necessarily been the most impressive, the Ridge nevertheless has been picking up maximum points in its matches, allowing the club to enjoy third spot at the moment.

Ridge will more than likely forfeit its place on the table after this weekend, as it sits out of fixture matches with a bye.

Meanwhile at Dunn Road last weekend, Souths put their scoring hoodoo behind them, when they belted reigning champions Rocklea United 5-1.

Souths has had a scoring problem throughout the season, however the club certainly silenced its critics with last weekend's big win and that will certainly give them plenty of confidence for Saturday night's home game against Slacks Creek.

The Creek is also coming off a big 5-2 win over Beenleigh, however that result, given the Lions recent run of form, does not appear to be as significant as the victory enjoyed by Souths.

Slacks Creek will certainly have its hands full against a Souths outfit determined to peg back that huge Eastern Suburbs lead.

In the other round 14 match, Rocklea will travel to Redlands on Saturday night.

Brisbane North & District Junior Tables These tables aree unofficial and are yet to be verified by the BNDJSA. Some results were not available at time of printing

Under 11 Division 1	Р	W	D		F	A		Under 12 Division 1	Р	W	D	L	F	A Pt
The Gap	6	6	0	0	31	5		Albany Creek	6	5	1	0	14	3 10
Albany Creek	6	5	0	1	18	5	15	Pine Rivers	7	5	1	1	15	6 10
Pine Rivers		£ 4	0	2	15	7		Taringa	7	4	1	2	11	6 13
North Star	6	3	0	3	10	10		Pine Hills	6	4	0	2	14	5 12
Taringa	6	2	0	4	3	12		The Gap	6	2	3	1	6	5 9
Pine Hills	6	1	1	4	5	14		Brisbane Toro	7	3	0	4	10	15
Samford	6	1	1	4	6	21		North Star	7	2	1	4	6	9
Moggill	6	1	0	5	4	18		Samford	7	2	0	5	11	19
woggiii	0	1889	0	3		10		Mitchelton	7	1	1	5	5	11 4
Under 44 District O		***		-				Kenmore	6	0	2	4	3	16 2
Under 11 Division 2	P	W	D	L	F	A	Pts	T COMMON TO THE						
Peninsular Power	6	3	3	0	10	6	12	Under 12 Division 2	P	W	D	L	F	A Pt
North Pine	6	3	2	1	12	5	11	Bardon	6	6	0	0	22	5 18
Bardon	6	3	2	1	9	7	11	Moggill	6	4	0	2	13	6 12
The Gap	6	3	1	2	9	5	10	Narangba	6	3	2	1	15	10 1
Pine Rivers	6	2	2	2	6	5	8	Brisbane City	5	2	1	2	9	8 7
Grange Thistle	6	2	1	3	7	5	7	Westside	6	1	3	2	11	15
Kenmore	6	1	2	3	5	12		Pine Rivers	5	1	1	3	10	15 4
Samford	6	0	1	5	5	18	1	Peninsular Power	6	1	1	4	7	17
								Northern Suburbs	6	0	2	4	8	19 2
Under 11 Division 3	P	W	D	1	F	A	Pts	Northern Suburbs	0	U	2	4	0	19 2
Albany Creek	6	5	1	0	14	2	16	Under 12 Division 2	P	W	n	ı		A DA
Narangba	6	4	1	1	17	8	13	Under 12 Division 3			D		F	A Pts
Bardon	6	3	1	2	15	5	10	Brighton	5	4	0	1	13	6 12
Mitchelton	6	2	2	2	8	9	8	Pine Rivers	5	4	0	1	11	6 12
Grange Thistle	6	2	1	3	6	12		The Gap	6	3	1	2	11	8 10
Pine Hills	6	2	0	4	6	16		Newmarket	6	3	0	3	13	8 9
North Star	6	1	2	3	6	10		Pine Hills	6	1	2	3	7	11 5
Peninsular Power	6	0	2	4	4	14	2	Taringa	6	0	1	5	4	20 1
reminsular rower	0	U	2	4	4	14	2		Base a	14.00			H	
								Under 12 Division 4	P	W	D	L	F	A Pts
Under 11 Division 4	P	W	D	L	F	A	Pts	Northern Suburbs	6	6	0	0	14	3 18
North Pine	6	6	0	0	33	2	18	Toowong	6	4	1	1	11	9 13
Virginia	6	5	0	1	27	5	15	Redcliffe PCYC	6	4	0	2	15	8 12
Pine Hills	6	4	0	2	23	11	12	Grange Thistle	6	2	2	2	8	4 8
Newmarket	6	2	1	3	3	11	7	North Pine	6	2	0	4	7	8 6
Moggill	6	2	0	4	5	17	6	Peninsular Power	6	2	0	4	7	14 6
Bardon	6	1	2	3	7	13	5	Albany Creek	6	1	1	4	9	13 4
The Gap	6	1	2	3	6	18	5	Brisbane City	6	1	0	5	5	17 3
Grange Thistle	6	0	1	5	2	29	1							
								Under 12 Division 5	P	W	D	L	F	A Pts
Under 11 Division F	P	W	D				Die	Mitchelton	5	4	0	1	14	3 12
Under 11 Division 5	-			L	F	A	Pts	North Star	5	4	0	1	13	4 12
Ridge Hills	6	6	0	0	36	3	18	Westside	6	3	1	2	12	9 10
Redcliffe PCYC	6	5	1	0	33	6	16	Narangba	5	2	2	1	13	9 8
Albany Creek	7	4	1	2	16	15	13	Samford	5	1	2	2	6	11 5
Brighton	7	4	0	3	22	17	12	Moggill	5	1	1	3	6	15 4
Samford	6	2	1	3	14	14	7	Taringa	5	0	0	5	2	15 0
Narangba	6	2	0	4	7	22	6		in the	120 120	1999		1000	10 0
Peninsular Power	6	1	2	3	8	9	5	Under 12 Division 6	P	W	D	1	F	A Pts
Taringa	6	1	1	4	8	23	4	Virginia	6	5	0	1	19	3 15
North Star	6	0	0	6	0	35	0	Ridge Hills	6	4	0	2	9	4 12
								The Gap	6	3	1	2	7	8 10
Under 11 Division 6	P	W	D	L	F	A	Pts	Bardon	6	2	1	3	8	7 7
Pine Rivers	7	7	0	0	34	4	21	Kenmore	6	2	0	4	6	14 6
Pine Hills	7	5	1	1	23	5	16	Pine Hills	6	1	0	5	2	15 3
	7	4	0	3	16	8	12	FILLE LILLS	0		0	5	2	15 3
Albany Creek	7	4	0	3	12			Under 19 Division 7		w		100 21		A 1944
Westside						12	12	Under 12 Division 7	P	W	D	L	F	A Pts
Virginia	7	3	0	4	19	12	9	Deception Bay	6	6	0	0	32	3 18
Mitchelton	7	3	0	4	15	22	9	Pine Rivers	6	5	0	1	20	8 15
The Gap Purple	7	3	0	4	7	16	9	New Farm	6	3	0	3	9	22 9
Redcliffe PCYC	7	2	1	4	12	22	7	Toowong	6	2	0	4	16	10 6
		0	0	5	11	25	6	Newmarket	6	2	0	4	9	17 6
The Gap Gold Bardon	7 7	2	0	6	5	28	3	Westside	6	0	0	6	0	26 0

Brisbane North & District Junior Tables These tables aree unofficial and are yet to be verified by the BNDJSA. Some results were not available at time of printing

	Those tables are	,0 41101	moiai c			S 100 CM			e DIVIDIOA. SUITE TESUITS	1		1000	TO A STATE OF THE PARTY OF	The same of	A CONTRACTOR OF THE PERSON NAMED IN
Abany Creek G 3	Under 13 Division 1	P	W		L	F		Pts	Under 15 Division 1	P	W	D	L	F	A Pts
Peninsular Prover 6	Taringa	6	4	2	0			14	Brisbane Lions						
Pine Filiper Color	Albany Creek	6	3	2	1	11	4	11	Souths United						
Pine Rilvers	Peninsular Power	6	3	1	2	11	8	10	Rochedale						
The Gap	Pine Hills	6	3	1	2	7	6	10	Slacks Creek	5	3	1			
Under 13 Division 2	Pine Rivers	6	0	3	3	6	13	3	Brisbane City	5	3				
Dinder 13 Division 2	The Gap	6	0	1	5	0	10	1	Albany Creek	4	1	1	2	9	
									Ipswich Knights	4	1	0	3	7	12 3
Part	Under 12 Division 2	D	w	n	- 1		Λ	Die	Brisbane Toro	4	1	0	3	4	
Bardon 6				-		100		-	Brighton	5	1	0	4	6	17 3
Brisbana City 6				200					Peninsular Power	5	0	0	5	4	15 0
Albany Creek 6															
Samford															
The Gap									Under 15 Division 2	P					
Under 13 Division 3									Redlands	9	7	1	1	30	13 22
North Pine Park	The Gap	6	0	1	5	11	24		Rochedale			2			
Taringa Power 6									Grange Thistle	9	6	1	2	28	14 19
Taringa 6 5 1 0 0 16 3 16 Souths United 9 5 2 2 2 25 11 177 Perninsular Power 6 4 0 2 16 4 12 Park Ridge 9 4 2 3 28 25 14 Pine Hills 6 2 2 2 2 8 8 11 8 8 Albany Creek 9 3 3 3 3 3 17 23 12 Pine Hills 6 2 1 3 3 9 17 7 8 Beenleigh 9 3 3 0 6 6 22 32 32 8 2 2 2 2 13 12 Pine Hills 9 3 0 0 6 2 13 2 9 12 Pine Hills 9 2 2 5 12 17 8 North Pine 6 1 1 4 9 14 4 Ipswich City 9 2 2 5 5 12 17 8 North Pine 6 1 1 4 7 16 4 Mitchelton 9 2 1 1 6 10 29 7 18 Redcliffe PCYC 6 3 2 2 1 1 77 13 11 Uniter 13 Division 4 P W D L F A Pts North Pine 6 2 2 1 3 18 2 18 Remove 7 6 0 1 2 3 10 19 19 19 19 19 19 19 19 19 19 19 19 19	Under 13 Division 3	P	W	D	L	F	A	Pts	Mt Gravatt	8	5	2	1	36	13 17
Peninsular Power	Contract to the Contract of th		5	1	0	16	3	16	Souths United	9	5	2	2	25	11 17
Pine Hillis													3		
Pine Rivers															
Albany Creek 6															
North Pine															
Pine Rivers															
Narangba	North Pine	0	,	1	4	1	10	7							
Northern Subvision 1	Alternation in														
Redcliffe PCYC	Under 13 Division 4	P	W	D	L	F	A	Pts	Narangba	9	U	2	/	-11	33 2
Redcliffe PCYC	Narangba	6	6	0	0	35	7	18							
Westside		6	3	2	1	17	13	11	Under 15 Division 2	D	W	n	1		A Dte
North Star 6 2 2 2 3 13 12 8 Kenmore 7 6 0 1 60 8 18 18 Grange Thistle 6 2 1 3 9 16 7 Peninsular Power 7 5 0 2 2 48 21 15 Northern Suburbs 6 1 2 3 10 19 5 11 37 3 10 19 5 11 6 Gap 6 1 0 5 11 37 3 10 19 5 11 6 Gap 7 4 2 1 1 39 10 14 Grange Thistle 7 3 1 1 3 10 22 10 Newmarket 7 3 1 1 3 10 22 10 Newmarket 7 3 1 1 3 10 22 10 Newmarket 7 3 1 1 3 19 35 10 Albany Creek 6 5 0 1 28 17 15 Pine Rivers 6 4 0 0 2 18 12 12 The Gap 8 1 1 0 1 2 1 1 1 1 1 5 1 1 4 39 1 4 1 1 1 1 1 1 1 1 1 1 1 1 1 1 1 1 1			2	. 3	1	20	6	9			7.75				
Grange Thistle						13	12	8							
Northern Suburbs 6 1 2 3 10 19 5 The Gap 7 4 2 1 1 39 10 14 Stage Hills 6 0 4 2 10 15 4 Grange Thistle 7 3 1 1 3 10 22 10 15 4 Newmarket 7 3 3 1 3 19 35 10 Newmarket 7 3 3 1 3 19 35 10 Newmarket 7 3 3 1 3 19 35 10 Newmarket 7 3 3 1 3 19 35 10 Newmarket 7 3 3 1 3 19 35 10 Newmarket 7 3 3 1 3 19 35 10 Newmarket 7 3 3 1 3 19 35 10 Newmarket 7 3 3 1 3 19 35 10 Newmarket 7 3 3 1 3 19 35 10 Newmarket 7 1 1 1 5 14 39 4 Newmarket 7 1 1 1 5 14 39 4 Newmarket 7 1 1 1 5 14 39 4 Newmarket 7 1 1 1 5 14 39 4 Newmarket 7 1 1 1 5 14 39 4 Newmarket 7 1 1 1 5 14 39 14 Newmarket 7 1 1 1 5 14 39 14 Newmarket 7 1 1 1 5 14 39 14 Newmarket 7 1 1 1 1 5 14 39 14 Newmarket 7 1 1 1 1 1 1 1 1 1 1 1 1 1 1 1 1 1 1		100										100			
Ridge Hills 6 0 4 2 10 15 4 Grange Thistle 7 3 1 3 10 22 10 The Gap 6 1 0 5 11 37 3 Newmarket 7 3 1 3 10 22 10 Newmarket 7 3 1 3 10 22 10 Newmarket 7 3 1 3 10 22 10 Newmarket 7 3 1 1 3 10 22 10 Newmarket 7 3 1 1 3 10 22 10 Newmarket 7 3 1 1 3 10 22 10 Newmarket 7 3 1 1 3 10 22 10 Newmarket 7 3 1 1 3 10 22 10 Newmarket 7 3 1 1 3 10 22 10 Newmarket 7 3 1 1 3 10 22 10 Newmarket 7 3 1 1 3 10 22 10 Newmarket 7 3 1 1 3 10 22 10 Newmarket 7 3 1 1 3 10 22 10 Newmarket 7 3 1 1 3 10 22 10 Newmarket 7 3 1 1 3 10 22 10 Newmarket 7 3 1 1 3 10 22 10 Newmarket 7 1 1 5 1 4 39 4 Newmarket 7 3 1 1 3 10 22 10 Newmarket 7 1 1 5 1 4 39 4 Newmarket 7 1 1 5 1 4 39 4 Newmarket 7 1 1 5 1 4 39 4 Newmarket 7 1 1 5 1 4 39 4 Newmarket 7 1 1 5 1 4 39 4 Newmarket 7 1 1 5 1 4 39 4 Newmarket 7 1 1 5 1 4 39 4 Newmarket 7 1 1 5 1 4 39 4 Newmarket 7 1 1 5 1 4 39 4 Newmarket 7 1 1 5 1 4 39 4 Newmarket 7 1 1 5 1 1 4 3 9 4 Newmarket 7 1 1 5 1 1 5 1 1 4 39 4 Newmarket 7 1 1 5 1 1 5 1 1 4 3 1 1 1 1 1 1 1 1 1 1 1 1 1 1 1 1															
The Gap 6 1 0 5 11 37 3 Newmarket 7 3 1 3 10 35 10 Newmarket 7 3 1 3 10 35 10 Newmarket 7 3 1 3 10 35 10 Newmarket 7 3 1 1 3 10 35 10 Newmarket 7 3 1 1 3 10 35 10 Newmarket 7 3 1 1 3 10 35 10 Newmarket 7 1 1 0 6 13 47 39 4 Newmarket 7 1 1 0 6 13 47 39 4 Newsteide 7 1 1 5 14 39 4 Newsteide 7 1 1 0 6 13 47 3 Newsteide 7 1 1 1 0 6 13 47 3 Newsteide 7 1 1 1 0 6 13 47 3 Newsteide 7 1 1 1 0 0 6 13 47 3 Newsteide 7 1 1 1 0 0 6 13 47 3 Newsteide 7 1 1 1 0 0 6 13 47 3 Newsteide 7 1 1 1 0 0 6 13 47 3 Newsteide 7 1 1 1 0 0 6 13 47 3 Newsteide 7 1 1 1 0 0 6 13 47 3 Newsteide 7 1 1 1 0 0 6 13 47 3 Newsteide 7 1 1 1 0 0 6 13 47 3 Newsteide 7 1 1 1 0 0 6 13 47 1 Newsteide 7 1 1 1 1 Newsteide 7 1 1 1 Newsteide 7 1 Newsteide 7 1 1 1 Newsteide 7 1 News															
Under 14 Division 1						- 1 3031									
Under 14 Division 1	The Gap	6		0	5	11	31	3	Newmarket						
Mitchelton 6 5 0 1 27 7 15 Pine Rivers 7 1 0 6 13 47 3 Albany Creek 6 5 0 1 28 17 15 Redcliffe PCYC 7 0 0 7 6 64 0 Pine Rivers 6 4 0 2 18 12 12 The Gap 6 3 0 3 15 17 9 North Star 6 1 0 5 14 32 3 Mitchelton 6 5 1 0 0 6 11 28 0 Mitchelton 6 5 1 0 0 36 4 18 Brisbane City 5 5 0 0 31 4 15 Training 6 6 0 0 0 36 4 18 Brisbane Toro 7 5 0 2 28 10 15 Pine Hills 7 5 0 2 2 28 10 15 Pine Hills 7 5 0 2 2 28 10 15 Pine Hills 7 5 0 2 2 28 10 15 Pine Hills 7 5 0 2 2 28 10 15 Pine Hills 7 5 0 2 2 28 10 15 Pine Hills 7 5 0 2 2 28 10 15 Pine Hills 7 5 0 0 2 2 28 10 15 Pine Hills 8 8 8 0 0 0 55 8 24 Pine Hills 8 8 8 0 0 0 55 8 24 Pine Hills 8 8 8 0 0 0 55 8 24 Pine Hills 8 8 8 0 0 0 55 8 24 Pine Hills 8 8 8 0 0 0 55 8 24 Pine Hills 8 8 8 0 0 0 55 8 24 Pine Hills 8 8 8 0 0 0 55 8 24 Pine Hills 8 8 8 0 0 0 55 8 24 Pine Hills 8 8 8 0 0 0 55 8 24 Pine Hills 8 8 8 0 0 0 55 8 24 Pine Hills 8 Pine Hills 8 8 8 0 0 0 55 8 24 Pine Hills 8 Pine Hills 8 8 8 0 0 0 55 8 24 Pine Hills 8 Pine Hills 8 8 8 0 0 0 55 8 24 Pine Hills 8 Pine Hills 8 8 8 0 0 0 55 8 24 Pine Hills 8 Pine Hills 8 8 8 0 0 0 55 8 24 Pine Hills 8 Pine Hills 8 8 8 0 0 0 55 8 24 Pine Hills 8 Pine Hills 8 8 8 0 0 0 55 8 24 Pine Hills 9 9 3 10 6 20 34 9 Pine Hills 9 3 15 15 25 29 10 Pine Hills 9 3 15 15 25 29 10 Pine Hills 9 3	Det lier lier								Albany Creek	7	3	0	4	17	24 9
Albany Creek 6 5 0 1 28 17 15 Redcliffe PCYC 7 0 0 7 6 64 0 Pine Rivers 6 4 0 2 18 12 12 The Gap 6 3 0 3 15 17 9 North Star 6 1 0 5 14 32 3 Under 17 Division 1 P W D L F A Pts Prine Rivers 7 5 0 2 28 10 15 Prine Hills 7 5 0 2 28 10 15 Taringa 6 6 6 0 0 3 6 4 18 Taringa 6 6 6 0 0 3 6 4 18 Taringa 6 4 1 1 20 11 13 Prine Rivers 6 2 0 4 16 23 6 Northern Suburbs 6 1 0 5 9 16 3 Northern Suburbs 6 1 0 5 9 16 3 Redcliffe PCYC 7 5 1 1 33 13 16 Mitchelton 6 5 0 1 44 8 15 Mitchelton 6 5 0 1 44 8 15 Mitchelton 6 5 0 1 33 13 13 16 North Star 7 2 2 3 19 10 8 Brighton 7 4 0 3 22 14 12 North Star 7 2 2 3 19 10 8 Brighton 8 1 1 1 3 7 North Star 7 7 2 2 3 11 13 7 North Star 7 7 2 2 3 11 13 7 North Star 7 7 2 2 3 11 13 7 North Star 7 7 2 2 3 11 13 7 North Star 7 7 2 2 3 11 13 7 North Star 7 7 2 2 3 11 13 7 North Star 7 7 2 2 3 11 13 7 North Star 7 7 2 2 3 11 13 7 North Star 7 7 2 2 3 11 13 7 North Star 7 7 2 2 3 11 13 7 North Star 7 7 2 2 3 11 13 7 North Star 7 7 2 2 3 11 13 7 North Star 7 7 2 2 3 11 13 7 North Star 7 7 2 2 3 11 13 7 North Star 7 7 2 2 3 11 13 7 North Star 7 7 2 2 3 11 13 7 North Pine 9 3 1 5 5 5 5 2 9 10 North Star 7 7 2 2 3 11 13 7 North Pine 9 3 1 5 5 5 5 2 9 10 North Star 7 7 2 2 3 11 13 7 North Pine 9 3 1 5 5 5 5 2 9 10 North Star 7 7 2 2 3 11 13 7 North Pine 9 3 1 5 5 5 5 2 9 10 North Star 7 7 2 2 3 11 13 7 North Pine 9 3 1 5 5 5 5 2 9 10 North Star 7 7 2 2 3 11 13 7 North Pine 9 3 1 5 5 5 5 2 9 10 North Star 7 7 2 2 3 11 13 7 North Pine 9 3 1 5 5 5 5 2 9 10 North Star 7 7 2 2 3 11 13 7 North Pine 9 3 1 5 5 5 5 2 9 10 North Star 7 7 2 2 3 11 1 13 7 North Pine 9 3 1 5 5 5 5 2 9 10 North Star 7 7 2 2 3 11 1 13 7 North Pine 9 3 1 5 5 5 5 2 9 10 North Star 7 7 2 2 3 11 1 13 7 North Pine 9 3 1 5 5 5 5 2 9 10 North Star 7 7 2 2 3 11 1 13 7 North Pine 9 3 1 5 5 5 5 5 9 10 North Pine 9 3 1 5 5 5 5 5 9 10 North Pine 9 3 1 5 5 5 5 5 9 10 North Pine 9 3 1 5 5 5 5 5 9 10 North Pine 9 3 1 5 5 5 5 5 9 10 North Pine 9 3 1 5 5 5 5 5 9 10 North Pine 9 3 1 5 5 5 5 5 9 10 North Pine 9 3 1 5 5 5 5 5 9 10 North Pine 9 3 1 5 5 5	Under 14 Division 1	P	W	D	L	F	A	Pts	Westside	7	1	1	5	14	39 4
Albany Creek 6 5 0 1 28 17 15 Redcliffe PCYC 7 0 0 7 6 64 0 Pine Rivers 6 4 0 2 18 12 12 The Gap 6 3 0 3 15 17 9 North Star 6 1 0 5 14 32 3 Under 17 Division 1 P W D L F A Pts Prine Pilis 7 5 0 2 28 10 15 Taringa 6 6 6 0 0 36 4 18 Taringa 6 6 6 0 0 36 4 18 Taringa 6 6 6 0 0 36 4 18 Taringa 6 6 4 1 1 20 11 13 Peninsular Power 6 3 1 2 14 20 10 The Rivers 6 2 0 4 16 23 4 Peninsular Power 6 3 1 2 14 20 10 The Gap New Farm 6 4 1 1 4 6 28 4 Rodeliffe PCYC 7 5 1 1 33 12 23 4 Pine Rivers 6 2 0 4 16 28 4 Rodeliffe PCYC 7 5 1 1 33 13 16 Redcliffe PCYC 7 5 1 1 33 13 16 Redcliffe PCYC 7 5 1 1 33 13 16 Redcliffe PCYC 7 5 1 1 33 13 16 Redcliffe PCYC 7 5 1 1 33 13 16 Redcliffe PCYC 7 5 1 1 33 13 16 Redcliffe PCYC 7 5 1 1 33 13 16 Redcliffe PCYC 7 5 1 1 33 13 16 Redcliffe PCYC 7 5 1 1 33 13 16 Redcliffe PCYC 7 5 1 1 33 13 16 Redcliffe PCYC 7 5 1 1 33 13 16 Redcliffe PCYC 7 5 1 1 33 13 16 Redcliffe PCYC 7 5 1 1 33 13 16 Redcliffe PCYC 7 5 1 1 33 13 16 Redcliffe PCYC 7 5 1 1 33 13 16 Redcliffe PCYC 7 5 1 1 33 13 16 Redcliffe PCYC 7 5 1 1 33 13 16 Redcliffe PCYC 7 5 1 1 33 13 16 Redcliffe PCYC 7 5 1 1 33 16 Redcliffe PC	Mitchelton	6	5	0	1	27	7	15	Pine Rivers	7	1	0	6	13	47 3
Pine Rivers 6 4 0 2 18 12 12 The Gap 6 3 0 3 15 17 9 North Star 6 1 0 5 14 32 3 Peninsular Power 6 0 0 6 11 28 0 Under 14 Division 2 Taringa 6 6 6 0 0 3 6 4 18 Bardon 6 4 1 1 38 9 13 Peninsular Power 6 3 1 2 14 20 10 Peninsular Power 6 3 1 2 14 20 10 Peninsular Power 6 3 1 2 14 20 10 Peninsular Power 6 3 1 2 14 20 10 Pine Rivers 6 2 0 4 16 23 6 Moggill 6 1 1 4 6 28 4 Ridge Hills 6 1 0 5 9 16 3 Rorthern Suburbs 6 1 0 5 0 1 44 8 15 Righton 7 6 0 1 36 7 18 Redcliffe PCYC 7 5 1 1 33 16 Mitchelton 6 5 0 1 44 8 15 Mitchelton 6 5 0 1 2 2 33 19 10 8 Righton 6 6 4 0 2 18 12 12 Rardon 7 6 0 1 37 12 13 Redcliffe PCYC 7 5 1 1 33 13 16 Mitchelton 6 5 0 1 44 8 15 Mitchelton 6 5 0 1 44 8 15 Mitchelton 6 5 0 1 44 8 15 Mitchelton 6 5 0 1 37 12 13 Redcliffe PCYC 7 5 1 1 33 13 16 Mitchelton 6 6 2 0 4 15 27 6 Redcliffe PCYC 7 5 1 1 33 13 16 Redcliffe PCYC 7 5 1 1 33 16 Redcliffe PCYC 7 5 1 1 33 16 Re		6	5	0	1	28	17	15	Redcliffe PCYC	7	0	0	7	6	64 0
The Gap			4	0	2	18	12	12							医假性机能 发
North Star 6 1 0 5 14 32 3 Under 17 Division 1 P W D L F A Pts				0	3	15	17	9							STATE OF THE
Peninsular Power							32	3	Under 17 Division 1	P	W	D	L	F	A Pts
Under 14 Division 2						11	28	0	Mitchelton	6	5	1	0	29	7 16
Dinder 14 Division 2	r eriirisulai i owei	0							Brisbane City	5	5	0	0	31	4 15
Under 14 Division 2		115						Die	Brisbane Toro	7	5	0	2	28	10 15
Taringa 6 6 0 0 36 4 18 Taringa 6 2 0 4 15 17 6 Bardon 6 4 1 1 38 9 13 Parinsular Power 6 2 0 4 15 17 6 New Farm 6 4 1 1 20 11 13 Peninsular Power 6 2 0 4 13 22 6 Peninsular Power 6 3 1 2 14 20 10 Pine Rivers 5 1 1 3 12 23 4 Moggill 6 1 1 4 6 28 4 Ridge Hills 6 1 0 5 9 16 3 Northern Suburbs 6 1 0 5 4 32 3 Under 17 Division 2 P W D L										7	5	0	2	26	9 15
Bardon	Taringa									6	2	0	4	15	17 6
New Farm	Bardon		71112												
Peninsular Power 6 3 1 2 14 20 10 The Gap New Farm 6 1 0 5 9 18 3 Pine Rivers 6 2 0 4 16 23 6 New Farm 6 0 0 6 0 53 0 Moggill 6 1 0 5 9 16 3 Northern Suburbs 6 1 0 5 9 16 3 Northern Suburbs 6 1 0 5 4 32 3 Under 17 Division 2 P W D L F A Pts Winder 14 Division 3 P W D L F A Pts Albany Creek 7 6 0 1 24 9 18 Brighton 7 6 0 1 36 7 18 Redcliffe PCYC 7 5 1 1 33	New Farm														
Pine Rivers 6 2 0 4 16 23 6 New Farm 6 0 0 6 0 53 0 Moggill 6 1 1 4 6 28 4 Ridge Hills 6 1 0 5 9 16 3 New Farm 6 0 0 6 0 53 0 New Farm 6 0 0 0 6 0 53 0 New Farm 6 0 0 0 6 0 53 0 New Farm 7 New Farm 8 New Farm 8 New Farm 8 New Farm 8 New Farm 9 0 1 1 1 1 1 1 1 1 1 1 1 1 1 1 1 1 1 1	Peninsular Power	6		1											
Moggill 6 1 1 4 6 28 4 Ridge Hills 6 1 0 5 9 16 3 Northern Suburbs 6 1 0 5 4 32 3 Under 17 Division 2 P W D L F A Pts Under 14 Division 3 P W D L F A Pts Albany Creek 7 6 0 1 29 9 18 Brighton 7 6 0 1 36 7 18 Redcliffe PCYC 7 5 1 1 33 13 16 14 North Pine 6 5 0 1 44 8 15 Mitchelton 8 4 2 2 33 16 14 North Pine 6 4 1 1 37 12 13 Samford 8 4 1	Pine Rivers		2	0				100000							
Ridge Hills 6 1 0 5 9 16 3 Northern Suburbs 6 1 0 5 4 32 3 Under 17 Division 2 P W D L F A Pts Under 14 Division 3 P W D L F A Pts Albany Creek 7 6 0 1 29 9 18 Brighton 7 6 0 1 36 7 18 Redcliffe PCYC 7 5 1 1 33 13 16 14 Mitchelton 6 5 0 1 44 8 15 Mitchelton 8 4 2 2 33 16 14 North Pine 6 4 1 1 37 12 13 Samford 8 4 1 3 27 30 13 Pine Hills 6 4 0<		6	1	1					146W I allil	U	0	0	0	0	00 0
Northern Suburbs 6 1 0 5 4 32 3 Under 17 Division 2 Pine Hills P W D L F A Pts Under 14 Division 3 P W D L F A Pts Albany Creek 7 6 0 1 29 18 Brighton 7 6 0 1 36 7 18 Redcliffe PCYC 7 5 1 1 33 13 16 Mitchelton 6 5 0 1 44 8 15 Mitchelton 8 4 2 2 33 16 14 North Pine 6 4 1 1 37 12 13 Samford 8 4 1 3 27 30 13 Pine Hills 6 4 0 2 18 12 12 Bardon 7 4 0 3 22		6	1	0	5	9	16	3							Sult ten
Pine Hills		6	1	0	5	4	32	3	Under 17 Division 2	P	w	n	- 1	F	A Pte
Under 14 Division 3 P W D L F A Pts Albany Creek 7 6 0 1 29 9 18 Brighton 7 6 0 1 36 7 18 Redcliffe PCYC 7 5 1 1 33 13 16 Mitchelton 6 5 0 1 44 8 15 Mitchelton 8 4 2 2 33 16 14 North Pine 6 4 1 1 37 12 13 Samford 8 4 1 3 27 30 13 Pine Hills 6 4 0 2 18 12 2 Bardon 7 4 0 3 22 14 12 North Star 7 2 2 3 19 10 8 Brighton 8 3 1 4 31 24	MOITHCIT Caparbo														
Brighton 7 6 0 1 36 7 18 Redcliffle PCYC 7 5 1 1 33 13 16 Mitchelton 6 5 0 1 44 8 15 Mitchelton 8 4 2 2 33 16 14 North Pine 6 4 1 1 37 12 13 Samford 8 4 1 3 27 30 13 Pine Hills 6 4 0 2 18 12 12 Bardon 7 4 0 3 22 14 12 North Star 7 2 2 3 19 10 8 Brighton 8 3 1 4 31 24 10 Narangba 6 2 1 3 11 13 7 North Pine 9 3 1 5 25 29						-		Die							
Brighton 6 5 0 1 44 8 15 Mitchelton 8 4 2 2 33 16 14 North Pine 6 4 1 1 37 12 13 Samford 8 4 1 3 27 30 13 Pine Hills 6 4 0 2 18 12 12 Bardon 7 4 0 3 22 14 12 North Star 7 2 2 3 19 10 8 Brighton 8 3 1 4 31 24 10 Narangba 6 2 1 3 11 13 7 North Pine 9 3 1 5 25 29 10 The Gap 6 2 0 4 15 27 6 Narangba 9 3 0 6 20 34 9 Bardon 6 1 0 5 4 41 3 Moggil													- 3		-
North Pine 6 4 1 1 37 12 13 13 13 13 13 13 13															
North File	Mitchelton											-			
Pine Hills 6 4 0 2 18 12 12 Bardon 7 4 0 3 22 14 12 North Star 7 2 2 3 19 10 8 Brighton 8 3 1 4 31 24 10 Narangba 6 2 1 3 11 13 7 North Pine 9 3 1 5 25 29 10 The Gap 6 2 0 4 15 27 6 Narangba 9 3 0 6 20 34 9 Bardon 6 1 0 5 4 41 3 Moggill 8 0 0 8 12 54 0	North Pine	6	4												
North Star 7 2 2 3 19 10 8 Brighton 8 3 1 4 31 24 10 Narangba 6 2 1 3 11 13 7 North Pine 9 3 1 5 25 29 10 The Gap 6 2 0 4 15 27 6 Narangba 9 3 0 6 20 34 9 Bardon 6 1 0 5 4 41 3 Moggill 8 0 0 8 12 54 0		6	4	0								V. 1 (1)		Annual Control	
Narangba 6 2 1 3 11 13 7 North Pine 9 3 1 5 25 29 10 The Gap 6 2 0 4 15 27 6 Narangba 9 3 0 6 20 34 9 Bardon 6 1 0 5 4 41 3 Moggill 8 0 0 8 12 54 0 Bardon 0 0 0 0 7 5 6 6 0 0 7 6 6 0 0 7 6 6 0 0 7 7 6 0 0 7 7 6 0 0 7 7 6 0 0 0 7 7 6 0 0 0 0 0 0 0 0 0 0 0 0 0		7	2	2	3	19	0.00								
The Gap 6 2 0 4 15 27 6 Narangba 9 3 0 6 20 34 9 Bardon 6 1 0 5 4 41 3 Moggill 8 0 0 8 12 54 0				1	3	11	13	7	North Pine			1	5	25	
Bardon 6 1 0 5 4 41 3 Moggill 8 0 0 8 12 54 0										9	3	0	6	20	34 9
Bardon 7 0 0 7 F 61 0			19 E 9							8	0	0	8	12	54 0
Riage milis											0	0			
	Hiage Hills	0	U	U	0		50		Though Thin	1					

Brisbane Southern Districts Junior Tables These tables aree unofficial and are yet to be verified by the BNDJSA. Some results were not available at time of printing

Brillibr	These tables all	cc uno	moiai	and an	o you t	0 00 00	J111100	by til	e bindusa. Some results	WOIGI	ιοι αντ	шаыс	at tiiii	o oi pi	inting
Redlands	U11 Div 1	P	W	D	L	F	A	Pts	U11 Div 6						
Capalaba	Redlands	5	5	0	0	21				5	5	0	0	22	2 15
Capalaba	Slacks Creek	5	5	0	0	17	9	15	Souths Utd	5	3	2	0	12	3 11
Wynnum	Rochedale	4	3	1	0	19	4	10			3		2	21	
Ipswich City	Capalaba	5	2	2	1	13	7	8	Mt Gravatt	5	2	2	1	6	6 8
Microavant	Wynnum	4	2	1	1	9	5	7			2		3	8	
Brisbane Lions	Ipswich City	5	2	1	2	14	12	7	Olympic	5	1	2	2	5	9 5
Park Ridge	Mt Gravatt	5	1	0	4	4	16	3	Ipswich City	5	1	2	2	1	11 5
	Brisbane Lions	5	0	2	3	11	22	2	Mooroondu	4	1	1	2	3	12 4
No.	Park Ridge	5	0	1	4	5	16	1	Beenleigh	1	1	0	0	1	0 3
U11 Div 2	lps Knights	5	0	0	5	2	20	0	lps Knights	5	0	2	3	0	8 2
Unit	Property and Personal								Redlands	5	0	1	4	3	12 1
Loganholme	II11 Div 9								U11 Div 7						
Souths Utd 5		_	-	0	0	24	-	15	Capalaba	5	4	1	0	17	1 13
Beenleigh Section Se									Oxley Utd	5	4	1	0	18	4 13
Reclands										4		0	0	14	2 12
Rochedale						1000									
Centenary															
Centenary															
Park Ridge															ACCURATION AND ADDRESS OF THE PARTY OF THE P
Wynnum													300		
Bayside															
Detail D	Bayside	9	0	0	9	1	56			. 5	1	0	4	5	22 3
U11 Div 3	TOTAL E. L.														
Colleges Utd 5	Had By a												-0.50 W		
Bethania					3		14.								
Souths Utd															
Redlands															
Logan City 5	The state of the s														
Ips Knights															
Brisbane Lions															
Mooroondu												1000	5 10 11		
Annerley 5 1 1 1 3 5 9 4 U12 Div 1 Mt Gravatt 5 0 0 0 5 5 18 0 Beenleigh 4 4 4 0 0 0 7 1 12 Capalaba 5 3 1 1 9 5 10 With Gravatt 5 3 1 1 1 17 10 With Gravatt 5 3 1 1 1 17 10 With Gravatt 5 3 1 1 1 11 7 10 With Gravatt 5 3 1 1 1 11 7 10 Brisbane Lions 4 3 0 1 5 4 9 Bethania 5 2 1 2 6 5 7 Capalaba 5 3 1 1 1 14 9 10 Centenary 5 3 0 2 16 11 9 Park Ridge 5 2 0 3 10 11 6 Caylor Downs 5 1 1 3 8 14 4 S'side Eagles 5 1 0 4 4 14 14 3 Clympic 5 0 0 5 6 20 0 Capanholme 5 0 0 26 9 15 Acacia Ridge 5 5 5 0 0 2 26 9 15 Acacia Ridge 5 3 2 0 10 3 11 Bethania 6 2 2 2 2 16 14 8 Brisbane Lions 4 3 0 1 5 4 9 Redlands 5 2 1 2 8 7 7 Redlands 5 2 1 2 8 7 7 Brisbane Lions 5 1 1 3 3 8 14 4 U12 Div 2 Wynnum 5 5 0 0 5 2 14 0 Park Ridge 5 3 2 0 12 7 11 Rochedale 5 3 0 2 6 6 9 Centenary 5 2 1 2 12 10 7 Acacia Ridge 5 5 0 0 2 2 16 14 8 Wynnum 5 5 5 0 0 5 1 13 0 Bethania 6 2 2 2 2 16 14 8 Wynnum 5 5 5 0 0 5 1 1 1 10 Bethania 6 2 2 2 2 1 1 11 10 8 Brisbane Lions 5 4 1 0 17 5 13 Wynnum 6 2 1 1 2 14 10 17 S'side Eagles 5 1 0 4 1 10 17 3 13 Annerley 5 1 0 4 4 16 3 Wynnum 6 2 1 1 2 11 1 10 8 Brisbane Lions 5 4 1 0 17 5 13 Wynnum 6 2 1 1 2 1 1 1 1 1 1 1 1 1 1 1 1 1 1 1															
Mt Gravatt 5 0 0 5 5 18 0 Beenleigh 4 4 4 0 0 0 7 1 12 Capalaba 5 3 1 1 9 5 10 Mt Gravatt 5 3 1 1 19 5 10 Mt Gravatt 5 3 1 1 11 7 10 Biv 4 Brisbane Lions 4 3 0 1 5 4 9 Brisbane Lions 4 3 0 1 5 4 9 Brisbane Lions 4 3 0 1 5 4 9 Brisbane Lions 4 3 0 1 5 4 9 Brisbane Lions 4 3 0 1 5 4 9 Brisbane Lions 4 3 0 1 5 4 9 Brisbane Lions 4 3 0 1 5 4 9 Brisbane Lions 4 3 0 1 5 4 9 Brisbane Lions 5 2 1 2 6 5 7 Capalaba 5 4 1 0 18 9 13 Bethania 5 2 1 2 2 6 5 7 Capalaba 5 3 1 1 1 14 9 10 Brisbane Lions 5 2 1 2 8 7 7 Capalaba 5 3 1 1 1 14 9 10 Brisbane Lions 5 2 1 2 7 6 7 6 7 Capalaba 5 3 1 1 1 14 9 10 Brisbane Lions 5 1 1 3 2 5 4 Capalaba 5 3 1 1 1 14 9 10 Brisbane Lions 5 1 1 3 2 5 4 Capalaba 5 1 1 3 3 8 14 4 Brisbane Lions 5 1 1 3 3 2 5 4 Capalaba 5 1 1 3 3 8 14 4 Brisbane Lions 5 1 1 1 3 8 Brisbane Lions 5 1 1 1 3 8 Brisbane Lions 5 1 1 1 3 8 Brisbane Lions 5 1 1 2 1 2 10 7 Capalaba 6 2 2 2 1 1 11 10 8 Brisbane Lions 5 4 1 1 0 17 5 13 Wynnum 6 2 1 1 13 15 15 7 Redlands 4 3 0 1 1 0 4 4 16 3 Brisbane Lions 5 1 1 1 8 4 7 Slacks Creek 6 2 0 4 7 15 6 Capalaba 5 2 1 2 1 2 8 5 7 Souths Utd 5 1 1 8 4 7 Slacks Creek 6 2 0 4 7 15 6 Capalaba 5 2 1 2 1 2 8 5 7 Souths Utd 5 1 1 8 4 7 Slacks Creek 6 2 0 4 7 15 6 Capalaba 5 2 1 2 1 2 8 5 7 Souths Utd 5 1 1 8 4 7 Slacks Creek 6 2 0 4 7 15 6 Capalaba 5 2 1 2 1 2 8 5 7 Souths Utd 5 1 1 8 4 7 Slacks Creek 6 2 0 4 7 15 6 Capalaba 5 2 1 2 1 2 8 5 7 Souths Utd 5 1 1 3 10 12 4 Colleges Utd 5 2 1 2 1 2 13 16 7 Brisbane Lions 5 1 1 0 4 7 14 3 8 Brisbane Lions 5 1 1 0 4 7 14 3 8 Brisbane Lions 5 1 1 0 4 7 14 3 8 Brisbane Lions 5 1 1 0 4 7 14 3 8 Brisbane Lions 5 1 1 0 4 7 14 3 8 Brisbane Lions 5 1 1 0 4 7 14 3 8 Brisbane Lions 5 1 1 0 4 7 14 3 8 Brisbane Lions 5 1 1 0 4 7 14 3 8 Brisbane Lions 5 1 1 0 4 7 14 3 8 Brisbane Lions 5 1 1 0 4 7 14 3 8 Brisbane Lions 5 1 1 0 4 7 14 3 8 Brisbane Lions 5 1 1 0 4 7 14 3 8 Brisbane Lions 5 1 1 0 4 7 14 3 8 Brisbane Lions 5 1 1 0 4 7 14 3 8 Brisbane Lions 5 1 1 0 4 7 14 3 8 Brisbane Lions 5 1 1 0 4 7 14 3 8 Brisbane Lions 5 1 1 0 4 7 14 3 8 Brisbane Lions 5 1 1					-	1000									
U11 Div 4 Rochedale 5 5 5 0 0 0 16 2 15 Camira 5 4 1 0 18 9 13 Capalaba 5 3 1 1 1 9 5 10 Bethania 5 2 1 2 6 5 7 Camira 5 4 1 0 18 9 13 Capalaba 5 2 1 2 6 5 7 Camira 6 4 1 0 1 26 8 12 Capalaba 5 3 1 1 1 11 7 10 Brisbane Lions Bethania 5 2 1 2 8 7 7 Capalaba 5 3 1 1 1 14 9 10 Centenary 5 3 0 2 16 11 9 Ipswich City 5 1 0 4 3 6 3 Park Ridge 5 2 0 3 10 11 6 10 Park Ridge 5 1 1 3 8 14 4 S'side Eagles 5 1 0 4 4 1 14 3 Olympic 5 0 0 5 6 20 0 Virul Div 5 Capalaba 5 3 2 0 12 7 11 Coganholme 5 0 0 5 6 20 0 Centenary 5 3 0 2 16 11 9 Ipswich City 5 1 0 4 3 6 3 Centenary 5 3 0 2 14 0 Coganholme 5 0 0 5 6 20 0 Centenary 5 3 0 2 1 2 14 0 Coganholme 5 0 0 5 6 20 0 Contenary 5 3 0 2 0 12 7 11 Coganholme 5 0 0 5 6 20 0 Contenary 5 3 0 2 0 12 7 11 Coganholme 5 0 0 5 6 20 0 Contenary 5 2 1 2 14 12 7 Contenary 5 3 1 1 1 1 14 9 10 Contenary 5 3 0 2 0 12 7 11 Coganholme 5 0 0 5 6 20 0 Contenary 5 2 1 2 14 12 7 Contenary 5 2 1 2 1 2 10 7 Contenary 5 2 1 2 1 2 10 7 Contenary 5 2 1 2 1 2 10 7 Contenary 5 2 1 2 1 2 10 7 Contenary 5 2 1 2 1 2 10										4	4	0	0	7	1 12
With Div 4 Rochedale 5 5 0 0 16 2 15 Bethania 5 2 1 2 6 5 7 7 7 7 7 7 7 7 7	The state of the s	7.56		186									100		
Note Private	1 1 1 1 1 1 1 1 1 1 1 1 1 1 1 1 1 1 1													2000	
Rochedale										4	3	0	1		
Oxley Utd									Bethania	5	2	1	2	6	
Capalaba			200		-				Redlands		2	1	2	8	7 7
Centenary 5									Rochedale	5	2	1	2	7	6 7
Park Ridge 5 2 0 3 10 11 6 Loganholme 5 0 0 0 5 2 14 0 Teviot Downs 5 1 1 1 3 8 14 4 S'side Eagles 5 1 0 4 4 4 14 3 Olympic 5 0 1 4 0 20 1 Loganholme 5 5 0 0 0 5 6 20 0 Wynnum 5 5 0 0 1 2 7 11 Div 5 Acacia Ridge 5 5 5 0 0 0 26 9 15 Redlands 5 4 1 0 17 3 13 Ips Knights 5 3 2 0 10 17 3 13 Ips Knights 5 3 2 2 1 2 14 16 3 Ips Knights 6 2 2 2 16 14 8 Bethania 6 2 2 2 16 14 8 Wynnum 6 2 1 3 15 15 7 Redlands 6 2 0 4 14 14 14 6 Rochedale 5 0 0 0 5 1 1 3 0 1 0 1 0 3 1 1 Wynnum 6 2 1 3 15 15 7 Redlands 6 2 0 4 14 14 14 6 Redlands 6 2 0 4 7 15 6 Capalaba 6 2 0 4 7 15 6 Capalaba 5 1 1 3 10 12 4 Capalaba 5 1 1 3 3 7 15 4 Beenleigh 5 1 0 4 7 14 3 Bestrictivy 5 1 0 4 4 7 14 3 Beenleigh 5 5 0 0 3 5 2 14 0 Beenleigh 5 1 0 4 6 26 3 Bestrictivy 4 2 1 1 8 4 7 Beenleigh 5 1 0 4 7 14 3 Bestrictivy 4 7 15 6 Beenleigh 5 1 0 4 7 14 3 Beenleigh 5 1 0 0 4 7 14 3 Beenleigh 5 1 1 0 0 4 6 26 3 Beenleigh 5 1 1 0 0 4 7 14 3 Beenleigh 5 1 1 0 0 4 6 26 3 Beenleigh 5 1 1 0 0 4 7 14 3 Beenleigh 5 1 1 0 0 4 7 14 3 Beenleigh 5 1 1 0 0 4 7 14 3 Beenleigh 5 1 1 0 0 4 7 14 3 Beenleigh 5 1 1 0 0 4 7 14 3 Beenleigh 5 1 1 0 0 4 7 14 3 Beenleigh 5 1 1 0 0 4 7 14 3 Beenleigh 5 1 1 0 0 1 1 10 10 10 10 10 10 10 10 10						2012					1	1	3		
Teviot Downs 5 1 1 1 3 8 14 4 S'side Eagles 5 1 0 4 4 4 14 3 Olympic 5 0 1 4 0 20 1 Loganholme 5 0 0 5 6 20 0 Park Ridge 5 3 2 0 12 7 11 Park Ridge 5 3 0 2 6 6 9 9 15 Rochedale 5 0 0 2 6 6 9 15 Souths Utd 5 2 0 3 8 10 6 Redlands 5 4 1 0 17 3 13 Annerley 5 1 0 4 4 16 3 lps Knights 5 3 2 0 10 3 11 10 8 Park Ridge 5 0 0 5 1 13 0 Redlands 6 2 2 1 1 1 1 0 8 Park Ridge 5 0 0 5 1 13 0 Redlands 6 2 1 3 15 15 7 Redlands 5 4 1 0 17 5 13 Wynnum 6 2 1 3 15 15 7 Redlands 5 4 1 0 1 7 5 13 Wynnum 6 2 0 4 1 4 14 14 6 Inala City 4 2 1 1 8 4 7 Slacks Creek 6 2 0 4 7 15 6 Capalaba 5 1 1 3 10 12 4 Colleges Utd 5 2 0 3 4 8 6 Beenleigh 5 1 0 4 7 14 3			100									0	4		
S'side Eagles 5 1 0 4 4 14 3 Wynnum 5 5 0 0 20 3 15 Olympic 5 0 1 4 0 20 1 Park Ridge 5 3 2 0 12 7 11 Olympic 5 0 0 5 6 20 0 Park Ridge 5 3 2 0 12 7 11 Olympic 5 0 0 5 6 20 0 Park Ridge 5 3 2 0 12 7 11 Olympic 5 5 0 0 0 26 9 15 Side Eagles 5 2 1 2 14 12 7 Side Eagles 5 2 1 2 14 12 7 Acacia Ridge 5 5 5 0 0 0 26 9 15 Souths Utd 5 2 0 3 8 10 6 Redlands 5 4 1 0 17 3 13 Annerley 5 1 0 4 4 16 3 Olympic 1 10 0 17 3 13 Olympic 1 10 0 10 0 10 0 10 0 10 0 10 0 10 0									Loganholme	5	0	0	5	2	14 0
Olympic															
Loganholme 5 0 0 5 6 20 0 Park Ridge 5 3 2 0 12 7 11 Variable													0		
Notedate						-								0.00	
U11 Div 5 Acacia Ridge 5 5 5 0 0 26 9 15 Souths Utd 5 2 0 3 8 10 6 Redlands 5 4 1 0 17 3 13 Annerley 5 1 0 4 4 16 3 Ips Knights 5 3 2 0 10 3 11 Jimboomba 5 0 0 5 1 13 0 Bethania 6 2 2 2 1 11 10 8 Brisbane Lions 5 4 1 0 17 5 13 Wynnum 6 2 1 3 15 15 7 Redlands 4 3 0 1 10 4 9 Capalaba 6 2 0 4 14 14 6 Inala City 4 2 <td>Logarinoinio</td> <td></td> <td></td> <td></td> <td>3</td> <td>0</td> <td>20</td> <td>U</td> <td></td> <td></td> <td></td> <td></td> <td></td> <td></td> <td></td>	Logarinoinio				3	0	20	U							
Acacia Ridge 5 5 5 0 0 26 9 15 Souths Utd 5 2 0 3 8 10 6 Redlands 5 4 1 0 17 3 13 Annerley 5 1 0 4 4 16 3 lps Knights 5 3 2 0 10 3 11 Jimboomba 5 0 0 5 1 13 0 Bethania 6 2 2 2 1 6 14 8 U12 Div 3 John Paul Coll 5 2 2 1 11 10 8 Brisbane Lions 5 4 1 0 17 5 13 Wynnum 6 2 1 3 15 15 7 Redlands 4 3 0 1 10 4 9 Capalaba 6 2 0 4 14 14 6 Inala City 4 2 1 1 8 4 7 Slacks Creek 6 2 0 4 7 15 6 Capalaba 5 2 1 2 8 5 7 Souths Utd 5 1 1 3 10 12 4 Colleges Utd 5 2 1 2 13 16 7 Brisbane Lions 5 1 1 3 7 15 4 Beenleigh 5 2 0 3 4 8 6 Beenleigh 5 1 0 4 6 26 3 Ips Knights 5 1 0 4 7 14 3															
Redlands	U11 Div 5														
Ips Knights 5 3 2 0 10 3 11 Jimboomba 5 0 0 5 1 13 0	Acacia Ridge	5			0	26	9	15				1/20	200		
Bethania 6 2 2 2 16 14 8 U12 Div 3 John Paul Coll 5 2 2 1 111 10 8 Brisbane Lions 5 4 1 0 17 5 13 Wynnum 6 2 1 3 15 15 7 Redlands 4 3 0 1 10 4 9 Capalaba 6 2 0 4 14 14 6 Inala City 4 2 1 1 8 4 7 Slacks Creek 6 2 0 4 7 15 6 Capalaba 5 2 1 2 8 5 7 Souths Utd 5 1 1 3 10 12 4 Colleges Utd 5 2 1 2 13 16 7 Brisbane Lions 5 1 1 3 7 15 4 Beenleigh 5 2 0 3 4 8 6 Beenleigh 5 1 0 4 6 26 3 Ips Knights 5 1 0 4 7 14 3								13							
John Paul Coll 5 2 2 1 11 10 8 Brisbane Lions 5 4 1 0 17 5 13 Wynnum 6 2 1 3 15 15 7 Redlands 4 3 0 1 10 4 9 Capalaba 6 2 0 4 14 14 6 Inala City 4 2 1 1 8 4 7 Slacks Creek 6 2 0 4 7 15 6 Capalaba 5 2 1 2 8 5 7 Souths Utd 5 1 1 3 10 12 4 Colleges Utd 5 2 1 2 8 5 7 Brisbane Lions 5 1 1 3 7 15 4 Colleges Utd 5 2 1 2 13 16	lps Knights					10	3	11		5	0	0	5	1	13 0
Wynnum 6 2 1 3 15 15 7 Redlands 4 3 0 1 10 4 9 Capalaba 6 2 0 4 14 14 6 Inala City 4 2 1 1 8 4 7 Slacks Creek 6 2 0 4 7 15 6 Capalaba 5 2 1 2 8 5 7 Souths Utd 5 1 1 3 10 12 4 Colleges Utd 5 2 1 2 13 16 7 Brisbane Lions 5 1 1 3 7 15 4 Beenleigh 5 2 0 3 4 8 6 Beenleigh 5 1 0 4 6 26 3 Ips Knights 5 1 0 4 7 14 3 <td></td>															
Capalaba 6 2 0 4 14 14 6 Inala City 4 2 1 1 8 4 7 Slacks Creek 6 2 0 4 7 15 6 Capalaba 5 2 1 2 8 5 7 Souths Utd 5 1 1 3 10 12 4 Colleges Utd 5 2 1 2 13 16 7 Brisbane Lions 5 1 1 3 7 15 4 Beenleigh 5 2 0 3 4 8 6 Beenleigh 5 1 0 4 6 26 3 Ips Knights 5 1 0 4 7 14 3															
Slacks Creek 6 2 0 4 7 15 6 Capalaba 5 2 1 2 8 5 7 Souths Utd 5 1 1 3 10 12 4 Colleges Utd 5 2 1 2 13 16 7 Brisbane Lions 5 1 1 3 7 15 4 Beenleigh 5 2 0 3 4 8 6 Beenleigh 5 1 0 4 6 26 3 Ips Knights 5 1 0 4 7 14 3											1000	0.00			
Souths Utd 5 1 1 3 10 12 4 Colleges Utd 5 2 1 2 13 16 7 Brisbane Lions 5 1 1 3 7 15 4 Beenleigh 5 2 0 3 4 8 6 Beenleigh 5 1 0 4 6 26 3 Ips Knights 5 1 0 4 7 14 3															
Brisbane Lions 5 1 1 3 7 15 4 Beenleigh 5 2 0 3 4 8 6 Beenleigh 5 1 0 4 6 26 3 Ips Knights 5 1 0 4 7 14 3															
Beenleigh 5 1 0 4 6 26 3 lps Knights 5 1 0 4 7 14 3															
			1000		-										
Dayside 1 U U I U 3 U Acacia Ridge 5 1 0 4 5 16 3															
	bayside	1	U	U	1	U	3	U	Acacia Hidge	5	1	0	4	5	16 3

Brisbane Southern Districts Junior Tables These tables aree unofficial and are yet to be verified by the BNDJSA. Some results were not available at time of printing

Cont >

Finals decision now finalised

The QSF is not running a Grand Finals/
Championship series this season.

drawn up to allow for all competitions to finish before the end of August - an approach which has

The team that finishes the premiership season in first place will be the league's best.

"The decision not to conduct grand final series this season was announced more than 12 months ago, recent submissions from clubs were considered but the Board reiterated its stance" QSF president Wallace Dann said.

"The decision was based on the need for a shortened season which would conclude prior to the staging of Olympic Football matches in Brisbane in September 2000."

Dann said in this "one-off" situation, it was considered more important to leave the home and away premiership competitions intact and to reallocate the prizemoney usually made available for grand finals to those competitions.

"The fixture calendar for season 2000 was

drawn up to allow for all competitions to finish before the end of August - an approach which has been adopted by major sports around Australia," Dann said.

"While the absence of grand finals may be disappointing we really do need to recognise that the Olympic Football matches will be a 'once in a lifetime' attraction on which all attention will be focused at the time."

Dann said Olympic teams drawn to play in Brisbane would arrive by September 2 and would probably want some warm-up matches before the Games begin on September 13.

Clubs are welcome to run their own top four end of season competition on the proviso that all regulations pertaining to pre and post-season competitions are adhered to.

Applications to run such a competition must be received by the OSF by June 30.

The fixture	calenda	.1 101	seasoi	1 20	UU	was	be received by t	ne Q	3F U	y Jun	e 50.			
Redlands	3 () 2	: 1	3	8	2	St Bernardines	3	3	0	0	18	10	9
Park Ridge	3 () (3	4	14	0	Brisbane Lions	4	2	0	2	12	15	6
Bayside	4 () (4	0	22	0	Souths Utd	5	1	1	3	15	17	4
U15 Div 1							Bethania	4	1	0	3	17	13	3
Brisbane Lions	4 4	1 0	0	17	4	12	Logan Village	4	0	0	4	2	39	0
Souths Utd	4 3	3 1	0	17	7	10	Colts Div 1							
Rochedale	4 3	3 1	0	13	4	10	Rochedale	4	3	1	0	25	7	10
Slacks Creek	5 3	3 1	1	9	4	10	Souths Utd	5	3	1	1	21	5	10
Brisbane City	5 3			10	11	9	Acacia Ridge	4	2	1	1	10	9	7
Albany Creek	4 2	2 1	1	12	8	7	Mt Gravatt	5	2	1	2	14	13	7
Brisbane Toro	4 1	0	3	4	11	3	Bris Lions B	4	2	0	2	7	7	6
Brighton	5 1	0	4	6	17	3	Capalaba	4	2	0	2	11	21	6
lps Knights	4 () 0	4	4	15	0	Bris Lions O	5	1	0	4	7	28	3
Peninsula	5 () 0	5	4	15	0	lps Knights	5	0	2	3	6	11	2
U15 Div 2							Colts Div 2							
Redlands	9 7			30	13	22	Jimboomba	5	4	0	1	23	5	12
Rochedale	8 6			25	7	20	Souths Utd	5	4	0	1	10	9	12
Grange Thistle	9 6		2	28	13	19	Redlands	3	3	. 0	0	17	3	9
Mt Gravatt	8 5			36	13	17	Slacks Creek	5	2	1	2	14	20	7
Souths Utd	9 5		2	25	11	17	Inala	3	2	0	1	5	5	6
Park Ridge	9 4		3	28	25	14	Wynnum	4	0	1	3	7	13	1
Albany Creek	9 3		3	16	23	12	Annerley	4	0	0	4	5	9	0
Beenleigh	9 3		6	22	32	9	Park Ridge	3	0	0	3	5	22	0
Ipswich City	9 2		5	12	17	8	Colts Div 3							
Mitchelton	9 2		6	10	29	7	Clairvaux	5	4	1	0	28	4	13
Pine Rivers	9 1		8	9	36	3	Ips Knights	5	3	1	1	16	5	10
Narangba	9 0	2	7	11	33	2	Greenbank	5	3	1	1	20	13	10
U15 Div 3							Eastern Subs	4	2	1	1	3	5	7
Brisbane Lions	5 5		0	34	4	15	Olympic	4	1	2	1	13	10	5
Loganholme	5 2		2	19	18	7	Redlands	4	1	0	3	4	16	3
Acacia Ridge	5 2		3	11	26	6	Rochedale	3	0	0	3	1	6	0
Rochedale	4 1	2	1	17	10	5	Brisbane Lions	4	0	0	4	2	28	0
Park Ridge	5 1	1	3	20	17	4	Colts Div 4							
John Paul Coll	3 1	1	1	8	8	4	Loganholme	5	4	0	1	36	7	12
lps Knights	4 1	1	2	8	27	4	Logan City	5	4	0	1	34	13	12
Capalaba	3 0	2	1	5	15	2	Ipswich City	5	3	: 1	1	18	13	10
U15 Div 4							Jimboomba	5	2	2	1	28	14	8
Ipswich City	4 3	1	0	21	3	10	Centenary	4	2	0	2	8	12	6
Mt Gravatt	4 3	0	1	18	6	9	S'side Eagles	5	1	1	3	8	21	4

BEFORE THE WHISTLE



With Jim Gilbert

On rare occasion I have been known to bag referees, at the same I pass the occasional bouquets if I felt they were deserved.

This occasion one of my rare bouquets goes to one of the better referees who has returned to the ranks after a couple of years out coaching.

No names, but he played at the highest level in Premier and National League, played for his State, and has won many honours. When he retired from playing through an unfortunate injury, he took up coaching, and ultimately refereeing where he fairly whizzed through the ranks to referee Premier League. He got itchy feet and went back to coaching, after two years on the bench, he has resumed taking up the whistle, and his style of refereeing, having being a former player, is an absolute revelation to see.

The age old story of quantity but not quality has reared it's head yet again. It is a sad indictment that many of our matches are barely covered, and on odd occasions have no referees at all. last weekend two matches did not have an official referee appointed.

Last Saturday I caught some of the Bayside v Logan City Kings match. It was certainly not the Bayside team I had seen before. They were flat strap endeavouring to muster any decent attacking moves, and were starting to be outplayed by the youthful Kings, a 0-0 draw probably typified the football on display.

Staying on Division One, hasn't the top of the table taken on an interesting look. Division Two takes on a similar look, outside the previously mentioned runaway by the Rams, but we have a distinct top and bottom half.

Division three is even tighter at the top, and it is most interesting to see Brighton, in their first season back with the QSF, now in second spot, it could be interesting in weeks ahead.

This coming weekend, with the FA Cup Final on Saturday night, all those teams playing on Saturday afternoon will be most pleased, and in Division One, the majority of games are indeed on Saturday.

I expect Ipswich City Bulls to be too strong for South Star, Darra will look to gain some lost pride with a win at Jimboomba, Goodna will keep the Ipswich flag flying with a win at Bellbowrie, whilst Brothers will have a tough one with a resurgent Annerley. At night Samford's will be tested after last week's big loss their home match with Eagles will say a lot for their character if they can come back.

On Sunday Inala will also be looking to regain some lost pride with a home win over Peninsula.

Division Two has two matches on Friday night with Clairvaux successful with a win over a demoralised Mooroondu, and a battle royal is on show between Park Ridge and Bethania, this should be a sell out crowd down at Hubner Park, and it would not be a surprise if there is an upset on the cards.

On Saturday the Kings may pick up one point, possibly three in their match on the Jinker track, Oxley will have a tough one at home to Woodridge, could this be a score draw, whilst on Sunday the winner of the match between Wilston and Bayside may take out second position, it should be a good game with home ground advantage possibly a pointer.

The battle in Division three will continue with Easts Pineapple successful on the road at Runcorn, Peninsula also successful on the road to Park Ridge whilst Brighton should win at home to Kingsridge.

The table topping tension will continue in Division Four with the Taringa v Lions match taking on major importance. I am tipping another unbeaten record to be blown after this game, whilst Division Five will have another important match on Friday between the two runaway leaders Thistle and the Knights, it has all the earmarks of a score draw. The same night and almost at the same time third plays fourth with University making the trip out to Zillmere.

Division Six, will, have no change at the top after this weekend's fixtures.

READ' between the INES



It seems in the year 2000 nothing is predictable in the Premier League.

There I was, sitting back relaxing when the call came through. The voice on the end of the line was in a mad panic.

"Have you read the paper yet. You'll never believe it. I just can't understand."

My mind was racing. Here I was expecting to see another front page story on Julian O'Neill, a wild start to State of Origin camp and the Brisbane casino.

Or perhaps after all these years Elle McPherson had come out publicly and sprouted her eternal love for me.

Then I flicked to the sports section and was stunned. Okay, so it wasn't quite Elle. But the Premier League results at the weekend were a little surprising to say the least.

City drawing with Mt Gravatt, Lions getting a touch-up from Gold Coast. Rochedale on the receiving end from Wynnum.

It's enough to drive the best tipsters up the wall. There just doesn't seem to be a form line with which to confidently pick the results of this year's games.

It's a great result for the league, and an even better one for Danny Wright and the City boys. While their draw at the weekend left a few glum faces around Spencer Park, the dark clouds would have cleared on reading Monday morning's paper.

While they would have expected their lead to be cut after dropping two points, I have no doubt their major concerns in the chasing pack are over Lions and Rochedale.

I'm willing to bet that when the season started Wynnum was an afterthought at Spencer Park.

It's a perilous way to think. After all, the Wolves have shown they have the ability to beat anyone this year.

But there's a definite lack of pedigree in their

side. Not too many players have experienced a tight premiership race and the feeling of maintaining the consistency needed to remain near the top of the ladder.

One wonders whether that could be to their detriment as we get closer to the end of things.


Coach Peter Tokesi certainly has the magic touch with the team and he would be preaching to his players not to get too carried away with where they are at the moment.

After all, it's still early in the season. Nobody wins premierships in May. They're won later in the year and that's when the acid will be on to see who can handle the pressure.

My money is still on City, but I wouldn't mind sliding a few bucks on the Wolves. They're playing just like their nickname suggests at the moment - with plenty of cunning, a ton of hunger and a rather large amount of bite.

It was great news to see that Glenn Gwynne has signed for another two years with the Brisbane Strikers.

I bet there was a large sigh of relief when the deed was done.



How they fared here and there

		Million Association and the second		
XXXX LEAGUE				
MT GRAVATT	Vs BF	RISBANE CITY	1-1	Rd13
ROCHEDALE ROV	Vs	WYNNUM	1 - 2	Rd13
T'WMBA RAIDERS	Vs	TARINGA ROVERS	1-2	Rd13
BRISBANE LIONS	Vs	GOLD COAST CITY	2-4	Rd13
XXXX RESERVES				
MT GRAVATT	Vs	BRISBANE CITY	1-4	Rd13
ROCHEDALE ROV	Vs	WYNNUM	2-1	Rd13
T'WMBA RAIDERS	Vs	TARINGA ROVERS	3-0	Rd13
SEMIPRO DIVISION				
ALBANY CREEK	Vs	THE GAP	0-8	Rd13
NORTH STAR	Vs	NORTH PINE	2-4	Rd13
PINE RIVERS UTD	Vs	NEWMARKET	2-1	Rd13
GRANGE THISTLE	Vs	UNI OF QLD	1-4	Rd13
SEMIPRO DIVISION	100000000000000000000000000000000000000			11010
ALBANY CREEK	Vs	THE GAP	1 - 3	Rd13
NORTH STAR	Vs	NORTH PINE	1-2	Rd13
PINE RIVERS UTD	Vs	NEWMARKET	2-1	Rd13
GRANGE THISTLE	Vs	UNI OF QLD	0-0	Rd13
SEMIPRO DIVISION			0 0	Hulo
				Rd13
NORTH STAR	Vs	NORTH PINE	1-1	
MITCHELTON	Vs	PENINSULA POWER	1-0	Rd13
PINE RIVERS UTD	Vs	NEWMARKET	2-4	Rd13
ALBANY CREEK	Vs Vs	THE GAP UNI OF QLD	0-3	Rd13
GRANGE THISTLE			0-3	Ruis
SEMIPRO DIVISION			0.40	Dildo
CAPALABA	Vs	EASTERN SUBS	0-10	Rd13
SLACKS CREEK	Vs	BEENLEIGH	5 - 2	Rd13
ACACIA RIDGE	Vs	REDLANDS UTD	2-1	Rd13
ROCKLEA UTD	Vs	SOUTHS UTD	1 - 5	Rd13
SEMIPRO DIVISION				D 140
CAPALABA	Vs	EASTERN SUBS	0-2	Rd13
SLACKS CREEK	Vs	BEENLEIGH	4-0	Rd13
ACACIA RIDGE	Vs	REDLANDS UTD	2 - 2	Rd13
ROCKLEA UTD	Vs	SOUTHS UTD	3 - 5	Rd13
SEMIPRO DIVISION				D 140
CAPALABA	Vs	EASTERN SUBS	1-2	Rd13
ACACIA RIDGE	Vs	REDLANDS UTD	0-2	Rd13
ROCKLEA UTD	Vs	SOUTHS UTD	1-8	Rd13
AMATEUR DIVISION				D.1.0
PENINSULA POWER		BROTHERS UTD	6-1	Rd 9 Rd 9
ANNERLEY	Vs	SAMFORD	3-0	Rd 9
S'SIDE EAGLES	Vs	MOGGILL UTD	1-1 5-2	Rd 9
GOODNA & DIST	Vs	JIMBOOMBA		Rd 9
DARRA UTD	Vs	IPSWICH CITY	2 - 3	Rd 9
SOUTH STAR	Vs	INALA CITY	4-1	nu 9
AMATEUR DIVISION		DOCTUEDO LITO	0 0	D40
PENINSULA POWER		BROTHERS UTD	3-0	Rd 9
ANNERLEY	Vs	SAMFORD	1-0	Rd 9
S'SIDE EAGLES	Vs	MOGGILL UTD	2-4	Rd 9
GOODNA & DIST	Vs	JIMBOOMBA	1-2	Rd 9
DARRA UTD	Vs	IPSWICH CITY	4 - 2	Rd 9
SOUTH STAR	Vs	INALA CITY	2 - 4	Rd 9
AMATEUR DIVISION	2			
BAYSIDE UTD	Vs	LOGAN CITY KINGS	0-0	Rd13
BETHANIA RAMS	Vs	T III T T T T T T T T T T T T T T T T T	16 - 1	Rd13
MOOROONDU	Vs	PARK RIDGE	1-8	Rd13
WOODRIDGE	Vs	CLAIRVAUX	2-1	Rd13
WILSTON ATHLETIC	Vs	OXLEY UTD	2-1	Rd13

AMATEUR DIVISION 2	2 RES			
BAYSIDE UTD	Vs	LOGAN CITY KINGS	1-1	Rd13
BETHANIA RAMS	Vs	PINE HILLS	1 - 4	Rd13
MOOROONDU	Vs	PARK RIDGE	0-3	Rd13
WOODRIDGE	Vs	CLAIRVAUX	0-1	Rd13
WILSTON ATHLETIC	Vs	OXLEY UTD	3 - 0	Rd13
AMATEUR DIVISION 3	3			
EASTS PINEAPPLE	Vs	PARK RIDGE	8 - 0	Rd 9
MOGGILL UTD	Vs	BRIGHTON DIST	0-6	Rd 9
KINGSRIDGE	Vs	GREENBANK	0-11	Rd 9
SAMFORD	Vs	SOUTHS UTD	2-0	Rd 9
ANNERLEY	Vs	LOGAN CITY KINGS	2-6	Rd 9
AMATEUR DIVISION 4	4			
BRISBANE LIONS	Vs	NEWMARKET	9-0	Rd 9
CAPALABA	Vs	BRISBANE CITY	2-2	Rd 9
IPSW KNIGHTS	Vs	MT GRAVATT	3 - 1	Rd 9
MITCHELTON	Vs	SOUTHS UTD	3 - 0	Rd 9
WYNNUM	Vs	TARINGA ROVERS	1-0	Rd 9
UNI OF QLD	Vs	THE GAP	5 - 2	Rd 9
AMATEUR DIVISION	5			
ACACIA RIDGE	Vs	GRANGE THISTLE	0 - 5	Rd 9
IPSW KNIGHTS	Vs	NORTH STAR	1-0	Rd 9
SOUTHS UTD	Vs	PARK RIDGE	7 - 0	Rd 9
ALBANY CREEK	Vs	NORTH PINE	1 - 3	
S'SIDE EAGLES	Vs	PINE RIVERS UTD	1 - 5	Rd 9
UNI OF QLD	Vs	SLACKS CREEK	4 - 0	Rd 9
AMATEUR DIVISION				
EASTS PINEAPPLE	Vs	CAPALABA	1-1	Rd12
SLACKS CREEK	Vs	IPSW KNIGHTS	7 - 0	Rd12
NORTH STAR	Vs	PINE RIVERS UTD	6 - 3	Rd12
NEWMARKET	Vs	UNI OF QLD	2-1	Rd12
BRISBANE CITY	Vs	SAMFORD	2-1	Rd12
OXLEY UTD	Vs	ALBANY CREEK	0-2	Rd12
TARINGA ROVERS	Vs	REDLANDS UTD	0 - 0	Rd12

THE ONE STOP SOCCER SHOP


- The specialist in all soccer equipment!!
- EURO 2000 Jerseys just arrived.. Spain, Germany, France, Turkey & Yugoslavia
- 20% Off all English premier league Jerseys
- Great range of soccer boots
- Kappa Italian national team jersey
- Italian t/suit, polo shirts & caps
- Italian t/suit, polo siints & G
- Kappa range still in stock
- Huge range of 'keeper uniforms & accessories
- A good range of indoor boots to choose from
- Referee equipment has now arrived
- Team equipment can be ordered
- Quality training balls, sizes 3, 4 & 5 from \$19.95

Qid's only true exclusive retailer of specialist soccer equipment for junior & senior players, male & female.



SOCCERWORLD 487 Lutwyche Rd. Lutwyche Phone 3357 5777

11



COLD CHANGE HITS QLD.