# Eyeon

Queensland Soccer Federation Official Magazine Price \$1.00 Vol 1 No.18 17th June, 1993

**D**utillas is Number one

Bundy to mix it with Stars



## Cutillas guides Qld to victory

Queensland grabbed the advantage in the XXXX State of Origin series with a rousing 1-0 victory over NSW on Saturday night.

Almost 4000 fans at Perry Park rose as one when a Warren Allen header rebounded from the post onto NSW captain Rob Wheatley and into the back of the net.

The goal set the crowd alight and the Queensland chant gained momentum around the ground for a nail-bitting final 30 minutes.

After the game Queensland coach Juan Cutillas could only express delight with his teams performance.

"It was a tough assignment, but the boys passed the examination with flying colours – they were unbelievable," Cutillas said.

A tough assignment indeed. Of the 13 NSW players to take the field 10 had played for Australia at various levels.

"The players knew we faced some obstacles," Cutillas said.

"We have had a lot of injuries and people who said these players should not be playing for Queensland, and these fellows took the challenge," he said.

Queensland's first half challenge began confidently with Brian McNicol, Chris Slater and Nick Meredith all having shots on goal.

NSW's first real attack brought the save of the match from keeper Rob Farrow.

Striker Zlatko Arambasic turned two defenders but was denied by the legs of the advancing Farrow.

NSW continued to pressure the Maroon goal with the best attempt coming from left midfielder Mike Smith whose 30m dipping shot struck the cross bar.

At the other end, McNicol was causing the NSW defence plenty of headaches and could have bagged a couple of goals had it not been for some wayward finishing.

The second half began as the first had finished with both teams playing open football and pushing players forward in attack whenever possible.

Lions' striker Warren Allen, making his debut, was introduced into the game at half time. Allen

Story & Match scoreboard by Andrew Berkman

Number 1 - State Coach Juan Cutillas moves to the top of the tree with his second victory over the Blues since 1991.



began nervously with his first two passes finding the feet of New South Welshmen.

His third touch, which led to the goal, more than made up for the earlier mistakes.

Queensland's captain, Frank Pimblett worked a short corner with midfielder Troy Cranney whose right foot cross was met by a glancing header from Allen.

Replays seemed to indicate that Wheatley thought the ball was going wide and he could only lunge desperately as the ball ricocheted from the post onto his leg and into the net.

NSW stepped up a gear and pressured Queensland in the final 15 minutes however the defence and keeper Farrow were able to confidently thwart any attack.

Unlike his Queensland counterpart, NSW coach Rale Rasic did not have much comment to offer after the game.

Queensland captain Frank Pimblett, playing in his last State of Origin series, while happy with the win stressed that the job was only half done.

"It is always nice to beat NSW but it is a two legged affair and it is going to be tough down there

Pimblett also paid tribute to the young players, three of whom were making their state debuts.

"They were brilliant, Brad Ditton, Craig Collins, Warren Allen, all played well.

"Considering it was their first game they were not fazed by the atmosphere, they just played their own game and were outstanding," he said

## Bundy to mix it with Stars

Bundaberg will go into Sunday's all important Queensland Cup clash with Coalstars under prepared but confident of a good result, according to coach Tony Buesnel.

Buesnel headed north in 1989 and has enjoyed his five years in the sugar city as Regional Director of Coaching.

He said he believed his side was one of the better ones he had had since taking over as coach of the representative side.

"This is probably the best balanced side we've had in the last few years," Buesnel said.

"The only thing that will stop us is lack of preparation.

"With all the mid—week games in the last month I haven't been able to get the side together as much as I would have liked," he said.

With all his commitments with juniors and the like, he said he still had time have a look at his opponents in recent weeks.

"I saw Coalstars play Taringa a few weeks ago and they played very well," Buesnel said.

"They ran all day and played like typical Coalstars sides do. They are very tough and never stop trying," he said.

According to Buesnel, height could definitely be a disadvantage.

7

8/6

7

83



One of Coalstars' big men - Mark Gilbert (left)

Coalstars will go into the match with Pat Boyle, Alan McFarlane and Mark Gilbert at the back, all of whom are above the 6 foot mark.

"We haven't got the height to cause them problems so obviously we will try to play it around on the deck." Buesnel said.

"We're optimistically confident we'll do a good job and do justice to ourselves," he said.

And with Perry Park an ideal ground for playing football, the stage is set for what should be a classic, tough encounter

SHOTS

QLD

NSW

Scoreboard from previous page . . .

Meredith

Collins

Ditton

Totals

McNicol/Glockner

#### MATCH SCOREBOARD - Queensland 1 def New South Wales 0 Venue: Perry Park Referee: D Crawford - 7 Rating **OUEENSLAND** NSW Rating Farrow Gunning CORNERS Jackson Souris QLD Gomez Grodum NSW 8 Wheatley Greer Gibson/Maloney 6/7 Cranney **FREEKICKS** Pimblett Harper QLD 13 Seal Slater/Allen 7/6 NSW 18

Arambasic/Genc

Smith

Soper

De Marigny

8/6

79

## EDITORIAL....

Last week's 1–0 win over New South Wales is something all Queenslanders can cherish. The last time we beat the Blues was back in 1991 and two years is a long time between drinks. The match was a tough encounter with the Blues' side containing at least 10 current or former internationals. To win by an own goal was certainly a bit lucky but in these games you take what you can get. I was a bit surprised by their tactics. They seemed to sit back a bit and only really went all out in attack when they were behind. I guess with the return leg in Newcastle on July 10 they figured they could afford a draw. Hopefully we will go there and take the series.

Full credit must go to Queensland coach Juan Cutillas who has certainly stamped himself as the State's number one coach. The Spanish maestro has proved overtime that he can produce sides that are capable of winning at State and National level. Another who should take a pat on the back is our skipper Frank Pimblett. At

35, Frank is soccer's equivalent of Wally Lewis.

He has played for Queensland since 1977 and still is without a doubt the best player in the State. Once again he ran the show against New South Wales and can consider himself unlucky not to pick up the man of the match award. Our debutantes also played well and can be proud of their efforts. Brad Ditton, Warren Allen and Craig Collins all played well and can look forward to a big future in the game. Craig Collins has come back hard after breaking his foot twice in the previous year. Always a talented player, he has spent much time in the gym and on the training paddock and is a great example of the old saying that hard work will bring reward. Hopefully he will go on to reach his full potential.

Our front cover shot this week is from last weekend's Queensland Cup Quarter-Final between Taringa Rovers and Toowoomba with Rover's midfielder Troy Cranney skilfully evading Toowoomba's Steve Strong.

#### MATCH SCOREBOARD - Brisbane Lions 2def FNQ 1 Venue: Perry Park Referee: S Kingshott - 7 BRISBANE **FAR NORTH** Rating LIONS **OUEENSLAND** Rating 8 Franchetto 8 Farrow CORNERS Simpson Docherty Lions 5 Mengotti Schincariol 7 Hinton/Schiavo 7/6 Farrell Stowell Ingledew/Casson 7/6 FREEKICKS 7 Priddy Corica Lions 7/6 Hews/McMurtrie Fittock FNQ Possebon Kruvs Lombardo Dornan SHOTS Gilroy Junna Lions 13 7 Hurney Soncin FNQ 78 78 Totals

## QANTASAUSTRALIAN

## Country teams out of Cup

Taringa Rovers and Brisbane Lions have advanced to the semi-finals of the Queensland Cup after solid wins at Perry Parklast Monday.

Brothers Eddie and Andy Lees scored in the early match as Taringa proved too strong for a determined Toowoomba winning 2-0.

A 25m drive from Eddie in the 25th minute and some skilful finishing from Andy in the 36th killed off the match that never really reached any great heights.

With Taringa content to sit on their lead in the second half, Toowoomba can only blame poor finishing for the one-sided scoreline.

It was a similar story in the late match with Lions scoring first half goals and Far North Queensland having to play catch up football.

Dutchman Fred Kruys scored Lions' first in the 42nd minute after good lead up work from Troy Hews.

Three minutes later it was 2-0 after defender Ian Simpson found Mark Gilroy with a pin point 40m ball. The talented striker neatly lobbed the ball over a defender before calmly curling the ball into the roof of the net.

Far North Queensland also had chances in the first half but were denied by some brilliant keeping from Rob Farrow who was backing up from the State game two days earlier.

Lions almost went 3-0 up two minutes after the break when Kruys drove a shot that shaved the left hand upright.

Frank Pozzebon made it 2–1 soon after, latching onto a cross from midfielder Michael Corica.

With FNQ pushing forward, gaps began to open in their defence and it was Lions' playmaker Frank Mengotti who took full advantage.

The former State representative made several telling runs, causing plenty of problems for his opposition.

"Eve on Soccer"

A Queensland Soccer Federation Publication produced in-house. Editor: Chris Slater Production: Morris McGiffin.
Printed by ABC Printing

Please address all correspondence to: The Editor, Chris Slater. Queen sland Soccer Federation Abbotsford Road, Mayne 4006. Fax: 252 5047 Phone: 252 5327



Toowoomba's Craig McConnell (left)and Taringa's Andrew Philp strive for possession last weekend.

It was Mengotti who beat keeper Steve Franchetto to a Kruys cross, skilfully laying the ball back for Craig Priddy.

With the goal open, Priddy smashed the ball goalwards but was denied by a great goal line clearance from defender Peter Farrell.

With time running out, FNQ coach Brian Stopford brought defender Shaun Casson into play and the move almost reaped the rewards.

Well into injury time, Farrell played a long ball into the box that was met by Casson and keeper Farrow. With the players clashing, the ball fell at the feet of Stacey Fittock who blasted over with the goal, and the game, at his mercy.

Both winning coaches were pleased with the result but not the performance.

Taringa coach Juan Cutillas said his boys played well but slackened off in the second half.

Lions coach John Sime was more concerned with injuries to two key players.

Midfielder Wayne Hinton (ankle) and striker Troy Hews (calf) are in doubt for this weeks clash with Mt Gravatt.

Taringa will not play but will meet fellow XXXX League leaders Rochedale in a much awaited clash on June 27 ■

Toowoomba are now out of the Queensland Cup so the Willowburn and St Albans postponed fixtures will be played in August, and will have a vital bearing on the standings in this Division.

This weekend three matches are on Saturday, leaders Willowburn make the trip to Beenleigh, a difficult match and could well end up a draw. Second placed Wynnum are away to out-of-sorts Olympic United, away win. Also the same night St Helens make the trip to Runcorn, where the visitors should win.

On Sunday Brisbane City and The Gap meet at Spencer Park. City have suffered poor results of late, and the break may well do them some good, The Gap will not be easy – draw. At Lanham Park the battle of the Tangerines takes place with Thistle expected to be too strong for visitors Slacks Creek. In Toowoomba St Albans host Nerang, the Saints expected to win.

**DIVISION 3** 

Saturday afternoon, St Lucia sees the students hosting a resurgent Albany Creek who have now turned the corner, but University are expected to keep the points. At Meakin Park, bottom placed Logan City Kings are home to 4th placed Mitchelton, although LCK have started to bounce back, Mitchelton to win. At night Goodna and Capalaba meet, points are vital for both teams languishing where they are in the table, the home side should keep them.

On Sunday South Star are home to the joint leaders, and if their fitness has been addressed, they will make life difficult for Annerley, however the Blues should still pick up the points. Darra and Latrobe Valley also meet Sunday, although Darra have picked up points of late, so have Latrobe – away win. At McCook Park Newmarket are at home to Redlands, the visitors won't take anything away. DIVISION 4

Leaders Virginia start off the weekend at home to mid-table Clairvaux and with their all-round strength, expected to keep the points at Hendra. Samford Rangers in 4th place are at home to Ipswich City, and it may well be a long

Jim Gilbert

trip home for the lads from Ipswich, meanwhile up the road Pine Hills meet Moggill United, both sides in the lower regions, home team slightly favoured. At Dunlop Park Oxley United are at home to North Pine, where the visitors, by virtue of their 2nd placing, should take the points. At night Brighton visit Kenmore, Brighton will be on the rebound from their first loss, and should come good in this one. One game being played on Sunday with the two Bayside teams meeting, however there is almost the length of the table keeping them apart – Redcliffe too strong for Deception Bay.

**DIVISION 5** 

On Friday night Slacks Creek are at home to Southside Eagles, where the Eagles should retain first spot. On Saturday, Bayside are home to Toowong who have now jumped into 2nd place, Bayside can expect little joy in this. At Annerley the visitors are Leichhardt, with the Eagles expected to take the points home. At Goodna the visitors are Capalaba, and whilst Goodna aren't in their accustomed top half position they are still expected to retain the points. On Sunday Western Suburbs and Loganholme meet, with the homeside tipped, the last match is at University when Brothers are the visitors, this will be a tight match for both sides, students slightly favoured.

#### **DIVISION 6**

Three games on Saturday with Jimboomba home to Logan City starting the weekend, Jimboomba despite their upsurge of late, should not tax the visitors. The same afternoon The Gap are at home to Brisbane City, with The Gap also expected to get back on track, that evening bottom placed Mitchelton are home to Grange where the Tangerines should take the points home with them.

On Sunday Woodridge host Souths United, and the co-leaders should retain their placing. Darra United and Beenleigh meet in a morning game, with Beenleigh doing enough to take the points home.

## From the Sideline

7

Ewen Anderson of Capalaba Soccer Club has advised Eye on Soccer that the provisional date for the Jimmy McMillan benefit match is Wednesday July 14 at the club's grounds. Eye on Soccer will keep you informed in upcoming weeks.

.

People should note the changed fixture for this weekend. Pine Rivers will now play Inala at Freeman Road this Saturday June 19 at 2:45pm. The originally scheduled match of Pine Rivers v Brisbane CSC will now be played at Wendy Allison Park on Saturday June 26 at 7:00pm. The cancellation of the Pine Rivers v Inala match last weekend meant Inala would go a month without a match. Thus the change.

The Quarter-Finals of the Queensland Soccer Club Cup will be played over the next few weeks.

A Division Two and Three knockout tournament,

no Division Three teams left in the competition. The matches will be played at Perry Park and the dates and times are: Wednesday, June 23 at 6:30pm Souths Utd v Slacks Creek, at 8:30pm St Helens v Wynnum. Wednesday, July 7 at 6:30pm The Gap v Olympic, at 8:30pm Brisbane City v Beenleigh.

The Q.S.S.S.F. has advised Eye on Soccer that dates in last weeks magazine regarding their State Championships were wrong. The right dates are:

nemesis The Gap. After drawing 1-1 in normal

time, they went down 5-3 on penalties. There are

The Q.S.S.S.F. has advised Eye on Soccer that dates in last weeks magazine regarding their State Championships were wrong. The right dates are: Open Men's State Championship at Rochedale from July 29 to August 1. Open Women's State Championship at Blackwater from July 22 to 25. We apologise on behalf of the Q.S.S.S.F. for any inconvenience caused.

## STRIKE FØRGE ELIBIES

These fully endorsed Queensland Junior Soccer Council & Queensland Soccer Federation Coaching Clinics will be conducted in the June/July school holidays. All Staff are fully qualified and all players will recieve –

- · Coaching devised by the QSF professional staff.
- · Your own New Design Strike Force Clinic T-Shirt.
- An official QSF Strike Force Certificate.
- · Course visits by elite representative players.

ALL PLAYERS TO BRING THEIR OWN SOCCER BALL!

SUNSHINE COAST - Claire Pitcher 074 412942

Maroochydore Soccer Club Mon 28th June to Frl 2nd July

BUNDABERG - Tony Buesnel 071 531482
Martens Oval Mon 28th June to Frl 2nd July

NORTHSIDE - Robert Kaiser Ph 07 8560878

Caboolture Soccer Club Margate Soccer Club Bardon Latrobe Soccer Club

Mon 21st June to Frl 25th June

Ridge Hills Soccer Club Newmarket Soccer Club Mon 28th June to Fri 2nd July

SOUTHSIDE - Peter Kelly Ph 07 2525327

Mt Gravatt Soccer Club St Helens Soccer Club S'side Eagles Soccer Club

Mon 21st June to Fri 25th June

Mooroondu Soccer Club Mon 28th June to Fri 2nd July

GOLDCOAST - Andrew Bettel Ph 075 760808

Coomera Soccer Club Mon 21st June to Frl 25th June

Broadbeach Eagles Soccer Club Palm Beach Soccer Club

Tue 22nd June to Fri 25th June

Kingscliffe Soccer Club

Mon 5th July to Fri 9th July

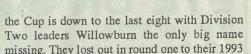
TOWNSVILLE - Mark Boyd Ph 077 784929

Captain Cook Complex Mon 21st June to Fri 25th June

TOOWOOMBA - Richard Mitchell 076 393080

Barolga Park Mon 28th June to Frl 2nd July

ROCKHAMPTON - John Reid 079 221752
Norbridge Park
Mon 28th June to Fri 2nd July



## EYE ON SOCCER TABLES

Taringa Rovers North Star Brisbane Lions	P 14 14	W 9 10	D 4	L	F	A	Pts	XXXX THIRDS	P	W	D	L	F	A	Pts
Taringa Rovers North Star Brisbane Lions	14 14	9	100												110
Taringa Rovers North Star Brisbane Lions	14			1	48	20	31	Taringa Rovers	14	12	1	1	47	13	37
North Star Brisbane Lions	- State 107		1	3	31	13	31	Eastern Suburbs	14	11	1	2	46	16	34
Brisbane Lions		8	2	4	29	26	26	Brisbane Lions	14	11	-	3	41	19	33
	14	7	1	6	32	21	22	Brisbane CSC	14	6	4	4	32	18	22
Acacia Ridge	14	6	3	5	26	25	21	Rochedale Rovers	14	7	1	6	28	18	22
	13	6	2	5	18	19	20	North Star	14	5	4	5	22	26	19
1 1110 1111010	14	5	3	6	21	16	18	Acacia Ridge	14	5	2	7	32	32	17
Trout and and and	14	4	6	4	17	19	18	Coalstars	14	5	1	8	21	26	16
	14	5	2	7	25	31	17	Inala City	14	4	2	8	19	35	14
	14	4	3	7	17	24	15	North Brisbane	14	4	-	10	27	55	12
Oodiotalo	14	3	2	9	20	36	11	Pine Rivers	14	3	1	10	17	45	10
	13	1	1	11	16	50	4	Mt Gravatt	14	1	3	10	7	36	6
XXXX RESERVE	S							DIVISION 2 - R	OUN	D12					
AAAA IILOLIIVL	P	W	D	L	F	A	Pts		P	W	D	L	F	A	Pts
Taringa Rovers	14	10	3	1	41	16	33	Willowburn	11	9	-	2	23	9	27
Eastern Suburbs 1	14	10	-	4	33	26	30	Wynnum	12	8	2	2	32	17	26
	14	9	2	3	44	26	29	Brisbane City	12	8	1	3	24	16	25
Dilloudille midille	14	8	3	3	33	14	27	St Helens	11	5	5	1	20	16	20
	14	7	3	4	38	17	24	The Gap	12	6	2	4	20	18	20
	14	6	3	5	27	31	21	St Albans	11	5	2	4	21	19	17
	14	5	3	6	32	29	18	Beenleigh	12	5	1	6	24	15	16
	14	4	2	8	20	31	14	Grange Thistle	11	4	2	5	20	22	14
	14	4	2	8	23	42	14	Olympic United	12	3	4	5	15	18	13
	14	3	3	8	22	37	12	Souths United	12	2	2	8	15	25	8
011011111	14	3	1	10	17	35	10	Nerang	12	1	2	9	9	28	5
	14	2	1	11	18	44	7	Slacks Creek	12	-	5	7	15	35	5
XXXX COLTS								DIVISION 2 RES	SER						
	P	W	D	L	F	A	Pts		P	W	D	L	F	A	Pts
Taringa Rovers 1	14	13	1	-	61	9	40	Wynnum	12	10	2	-	37	2	32
	14	12	1	1	55	7	37	Slacks Creek	12	8	-	4	27	15	24
	14	10	-	4	38	15	30	Brisbane City	12	7	2	3	29	15	23
	14	9	1	4	31	18	28	Olympic United	12	7	1	4	29	21	22
	14	7	1	6	18	27	22	Willowburn	12	6	2	4	20	16	20
	14	5	3	6	18	19	18	The Gap	12	5	3	4	23	- 17	18
	14	5	2	7	21	20	17	St Helens	12	5	2	5	16	15	17
	14	5	1	8	17	28	16	Grange Thistle	12	4	3	5	18	17	15
	14	2	5	7	11	21	11	Beenleigh	12	4	1	7	15	21	13
	14	3	2	9	21	40	11	Souths United	12	4	-	8	17	31	12
	14	2	1	11	12	52	7	Nerang	12	2	1	9	9	35	7
	14	1	2	11	7	54	5	St Albans	12	1	1	10	8	40	4

#### XXXX LEAGUE LEADING SCORER

15 Goals - K. Cooper (Rochedale Rovers).

10 Goals - W Allen (Brisbane Lions).

8 Goals - J McDonagh (North Star). J Playle (Rochedale Rovers). L Scriggins (North Star).

7 Goals – A Lees (Taringa Rov). W McGauley (Pine Riv). 6 Goals – J Keepence (Inala City). N McClure (Rochedale Rovers). K Meacock (North Brisbane). F Mengotti (Brisbane Lions). D Munn (Mt Gravatt). D Whitfield (Eastern Suburbs). 5 Goals – W Corbett (Eastern Suburbs). J Eacott (Acacia Ridge). S Glockner (Taringa Rovers).

4 Goals - D Almond (Pine Riv). M Babic (C'stars). N Carroll (Pine Riv). C Fegan (Eastern Sub). A Hunter (North Bris). P Hurney (Bris Lions). H Makridakis (Bris CSC). P Makridakis (East Sub). M Rudge (A. Ridge).

The leading club in the overall Club Championship at the end of the fixtures will win a set of strips from Attack Sports Pty Ltd and a \$1000 voucher from Insurance Exchange of Australia Pty Itd. Last years winner was Taringa.

#### CLUB CHAMPIONSHIP

	P	W	D	L	F	A	Pts	
Taringa Rovers	54	43	6	5	176	51	135	
Brisbane Lions	54	37	4	13	166	76	115	
Rochedale Rov	54	31	9	14	134	70	102	
Eastern Suburbs	52	29	3	20	116	97	90	
North Star	54	26	9	19	104	96	87	
Coalstars	54	23	6	25	96	92	75	
Pine Rivers	52	18	9	25	82	108	63	
North Brisbane	54	17	11	26	86	117	62	
Brisbane CSC	52	15	14	23	88	109	59	
Acacia Ridge	54	17	7	30	93	148	58	
Mt Gravatt	54	12	8	34	65	121	44	
Inala City	52	6	6	40	56	180	24	

Brisbane City   12   9   2   1   31   10   29   Southside Eagles   12   9   2   1   38   10   29   29   29   1   38   10   29   29   29   20   30   30   30   29   20   30   30   30   29   20   30   30   30   30   30   29   20   30   30   30   30   30   30   30		-														
Birlsbane City   12   9   2   1   31   10   29   29   29   20   30   30   29	DIVISION 2 CC		14/	-		-	A	Dte	DIVISION 5	P	W	D	L	F	A	Pts
Willowburn   12	Brichana City								Southside Eagles		9			38		
Souths United   12																
Souths United   12	Wynnum	12	8													
Beenleigh   12   6   4   2   19   9   22   23   17   Slacks Creek   12   6   1   5   24   20   19   Nerang   12   4   3   5   21   32   15   Bayside   12   6   - 6   6   22   25   18   Nerang   12   4   2   6   6   6   21   22   14   Goodna   12   5   6   6   12   20   16   St Albans   12   2   2   3   7   12   25   9   Loganholme   12   3   1   8   13   25   19   Olympic United   12   2   2   8   9   27   8   Western Suburbs   12   1   8   10   27   7   St Helens   12   - 4   8   8   34   4   Annerley   12   - 3   9   12   47   3   3   3   3   3   3   3   3   3												LOT A COL				
Nerang   12															4.5	
The Gap										12		-				
St Albans   12   2   3   7   12   25   8   9   27   8   Western Suburbs   12   3   - 9   25   32   9							22									
Division   12   2   2   3   3   2   4   3   5   2   4   3   3   4   4   4   4   4   4   4												1				
Stimulation   Stimulation												1				
DIVISION 3   Newmarket   12   7   4   1   31   11   25   Logan City   12   10   -   2   56   14   30	The second secon				PO100017	100									47	3
Newmarket   12		12														
Annerley    12   8		12	7	4	1	31	11	25	The second secon	12	10	-	2	56	14	
University of Old   12	The second secon					(C) (C)										
Mitchelton   12																
South Star   12								And the second second							A STREET, SQUARE	
South Start   South Start																18
Albany Creek 12 4 2 6 19 24 14 Brisbane City 12 6 - 6 23 40 18 Darra United 12 3 4 5 20 23 13 Souths United 12 5 1 6 38 33 16 Goodna 12 4 1 7 14 24 13 Olympic United 12 2 - 10 10 41 6 Capalaba 11 3 3 5 19 20 12 Darra United 12 1 - 11 21 58 3 Logan City 11 2 2 7 8 26 8 Mitchelton 12 - 1 11 10 64 1  DIVISION 3 RESERVES  University of Qid 12 9 2 1 29 12 29 Browns Plains 11 10 - 1 50 8 30 Newmarket 12 8 2 2 28 15 26 Slacks Creek 11 8 1 2 43 11 25 Goodna 12 7 4 1 28 11 25 Redlands United 12 8 2 2 28 15 Capalaba 12 7 1 4 20 16 22 Albany Creek 11 6 - 5 38 23 18 Annerley 12 7 1 4 20 16 22 Albany Creek 11 6 - 5 38 23 18 Darra United 12 5 - 7 24 28 15 Clairvaux 11 4 2 5 20 22 14 Albany Creek 12 4 3 5 14 18 15 Souths United 11 4 - 7 19 50 12 Latrobe Valley 12 3 2 7 18 28 11 Western Suburbs 11 2 - 9 7 31 6 Mitchelton 12 2 - 9 7 31 6 Mitchelton 12 2 - 9 7 31 6 Mitchelton 12 2 2 3 8 9 19 8 Loganholme 11 2 - 9 7 31 6 Mitchelton 12 2 2 3 27 18 28 11 Western Suburbs 11 2 - 9 7 31 6 North Pine 12 8 1 3 25 16 25 St Helens 12 8 2 2 34 13 26 North Pine 12 8 1 3 25 16 25 St Helens 11 7 2 2 39 19 23 North Pine 12 8 1 3 3 5 24 19 15 Bethania 12 5 2 5 26 22 17 Kenmore Rangers 12 7 2 3 21 16 23 University of Qid 12 7 1 4 33 17 22 Samford Rangers 12 7 2 3 21 16 23 University of Qid 12 7 1 4 33 17 22 Samford Rangers 12 4 3 5 24 19 15 Bethania 12 5 5 2 5 26 22 17 Kenmore Rangers 12 4 3 5 28 30 15 Beenleigh 12 3 3 6 21 36 12 Mondall United 12 4 3 5 28 30 15 Beenleigh 12 3 3 6 21 36 12										12	5			29		
Darra United   12   3   4   5   20   23   13   Souths United   12   2   - 10   10   41   6   6   6   6   6   6   6   6   6				2	6	19	24		Brisbane City			7				
Capalaba	Darra United		- 17 PM			100000						1				
Division 3 Reserves																
DIVISION 3 RESERVES		Control Street or										1				
University of Old 12 9 2 1 29 12 29 Browns Plains 11 10 - 1 50 8 30 Newmarket 12 8 2 2 36 11 26 Greenbank 11 9 1 1 47 7 28 Greenbank 11 9 1 1 47 7 28 Greenbank 11 9 1 1 47 7 28 Greenbank 11 8 1 2 43 11 25 Greenbank 11 6 1 4 28 20 19 Greenbank 11 5 Greenbank 11 5 Greenbank 11 5 Greenbank 11 5 Greenbank 12 7 1 5 4 8 1 3 25 16 25 Thelenbank 12 7 2 3 21 16 23 University of Old 12 7 1 4 33 17 22 Greenbank 12 5 1 6 15 32 16 Clairvawx 12 4 3 5 24 19 15 Bethania 12 5 2 5 5 26 22 17 Greenbank 12 5 1 6 15 32 16 Clairvawx 12 4 3 5 28 30 15 Greenbank 12 5 1 6 15 32 16 Clairvawx 12 4 3 5 28 30 15 Greenbank 12 5 1 6 12 6 12 6 12 6 12 6 12 6 12 6			TO AND THE													
Newmarket   12   8   2   2   36   11   26   Greenbank   11   9   1   1   47   7   28				0	4	20	10	20		11	10	_	1	50	8	30
Rediands United   12											9					
Goodna   12   7   4   1   28   11   25   Redictions   11   6   - 5   38   23   18							15			50.00						
Annerley 12 7 1 4 20 16 22 Albahy Greek 17 5 - 6 28 21 15 Darra United 12 5 - 7 7 24 28 15 Clairvaux 11 4 2 5 20 22 14 Albahy Creek 12 4 3 5 14 18 15 Souths United 11 4 - 7 19 50 12 Albahy Creek 12 3 2 7 18 28 11 Western Suburbs 11 2 2 7 11 54 8 Mitchelton 12 2 2 8 9 19 8 Loganholme 11 2 - 9 7 31 6 Souths Star 12 2 1 9 10 28 7 Annerley 11 1 1 9 9 48 4 4 Logan City 12 2 - 10 7 35 6 Mimosa Creek 1 1 0 5 - DIVISION 4 Virginia United 12 9 2 1 60 9 29 Albahy Creek 12 8 1 3 25 16 25 St Helens 12 8 2 2 34 13 26 North Pine 12 8 1 3 25 16 25 St Helens 12 8 2 2 34 13 26 Redcliffe City 12 8 - 4 29 27 24 Newmarket 11 7 2 2 39 19 23 Redcliffe City 12 8 - 4 29 27 24 Newmarket 11 7 2 2 39 19 23 Samford Rangers 12 7 2 3 21 16 23 University of Qid 12 7 1 4 33 17 22 Brighton 12 5 3 1 21 13 21 Wynnum 12 5 4 3 36 25 19 Brighton 12 5 3 1 21 13 21 Wynnum 12 5 4 3 36 21 16 Clairvaux 12 4 3 5 25 25 15 Greenbank 12 5 1 6 15 32 16 Clairvaux 12 4 3 5 25 25 15 Greenbank 12 5 1 6 15 32 16 Clairvaux 12 4 3 5 25 25 15 Greenbank 12 5 1 6 15 32 16 Clairvaux 12 4 3 5 25 25 15 Greenbank 12 5 1 6 15 32 16 Clairvaux 12 4 3 5 28 30 15 Beenleigh 12 3 3 6 21 30 12 Clairvaux 12 4 3 5 28 30 15 Beenleigh 12 3 3 6 21 30 12 Clairvaux 12 4 3 5 28 30 15 Beenleigh 12 3 3 6 21 30 12 Clairvaux 12 4 3 5 28 30 15 Beenleigh 12 3 3 6 21 30 12 Clairvaux 12 4 3 5 28 30 15 Beenleigh 12 3 3 6 21 30 12 Clairvaux 12 4 3 5 28 30 15 Beenleigh 12 3 3 6 21 30 12 Clairvaux 12 4 3 5 28 30 15 Beenleigh 12 3 3 6 21 30 12 Clairvaux 12 4 3 5 28 30 15 Beenleigh 12 3 3 6 21 30 12 Clairvaux 12 4 3 5 28 30 15 Beenleigh 12 3 3 6 21 30 12 Clairvaux 12 4 3 5 28 30 15 Beenleigh 12 3 3 6 21 30 12 Clairvaux 12 4 3 5 28 30 15 Beenleigh 12 3 3 6 21 30 12 Clairvaux 12 4 3 5 28 30 15 Beenleigh 12 3 3 6 21 30 12 Clairvaux 12 4 3 5 28 30 15 Beenleigh 12 3 3 6 21 30 12 Clairvaux 12 4 3 5 28 30 15 Beenleigh 12 3 3 6 21 30 12 Clairvaux 12 4 3 5 28 30 15 Beenleigh 12 3 3 6 21 30 12 Clairvaux 12 4 3 5 28 30 15 Beenleigh 12 3 3 6 21 30 12 Clairvaux 12 4 3 5 28 30 15 Beenleigh 12 3 3 6 21 30 12 Cla												1				
Clairvaux   11   4   2   5   20   22   14   14   15   15   14   15   15   16   15								The second second								
Albany Creek 12 4 3 5 14 18 15 Souths United 11 4 - 7 19 50 12 Latrobe Valley 12 3 2 7 18 28 11 Western Suburbs 11 2 2 7 11 54 8 Mitchelton 12 2 2 8 9 19 8 Loganholme 11 2 - 9 7 31 6 South Star 12 2 1 9 10 28 7 Annerley 11 1 1 9 9 48 4 Logan City 12 2 - 10 7 35 6 Mimosa Creek 1 1 0 5 - DIVISION 8 Virginia United 12 9 2 1 27 12 29 Olympic United 12 9 2 1 60 9 29 North Pine 12 8 1 3 25 16 25 St Heiens 12 8 2 2 34 13 26 Newmarket 11 7 2 2 39 19 23 Redcliffe City 12 8 - 4 29 27 24 Newmarket 11 7 2 2 39 19 23 Samford Rangers 12 7 2 3 21 16 23 University of Qid 12 7 1 4 33 17 22 Samford Rangers 12 7 2 3 21 16 23 University of Qid 12 7 1 4 33 17 22 Samford Rangers 12 4 3 5 24 19 15 Bethania 12 5 2 5 26 22 17 Kenmore Rangers 12 4 3 5 25 25 15 Greenbank 12 5 1 6 15 32 16 Clairvaux 12 4 3 5 28 30 15 Beenleigh 12 3 3 6 21 30 12														20		
Latrobe Valley 12 3 2 7 18 28 11 Western Suburbs 11 2 2 2 7 11 54 8   Mitchelton 12 2 2 8 9 19 8 Loganholme 11 2 - 9 7 31 6   South Star 12 2 1 9 10 28 7 Annerley 11 1 1 9 9 48 4 4   Logan City 12 2 - 10 7 35 6 Mimosa Creek 1 1 0 5 -   DIVISION 4  Virginia United 12 9 2 1 27 12 29 Olympic United 12 9 2 1 60 9 29   North Pine 12 8 1 3 25 16 25 St Helens 12 8 2 2 34 13 26   North Pine 12 8 - 4 29 27 24 Newmarket 11 7 2 2 39 19 23   Samford Rangers 12 7 2 3 21 16 23 University of Old 12 7 1 4 33 17 22   Samford Rangers 12 7 2 3 1 16 23 University of Old 12 7 1 4 33 17 22   Brighton 12 5 3 1 21 13 21 Wynnum 12 5 4 3 36 25 19   Brighton 12 5 3 1 21 13 21 Wynnum 12 5 2 5 26 22 17   Kenmore Rangers 12 4 3 5 24 19 15 Bethanla 12 5 2 5 26 22 17   Clairvaux 12 4 3 5 28 30 15 Beenleigh 12 3 3 6 21 30 12															THE RESERVE OF THE PARTY OF THE	
Mitchelton   12   2   2   8   9   19   8   Edgardonne   11   1   1   9   9   48   4   4   4   4   3   5   28   30   15   Beenleigh   12   3   3   6   23   24   28   29   29   29   20   20   20   20   20				2			The second second									
South Star   12   2   1   9   10   25   7   Milmosa Creek   1     1   0   5   -																
DIVISION 8   Virginia United   12   9   2   1   27   12   29   Olympic United   12   9   2   1   60   9   29		A STATE OF THE PARTY OF THE PAR										-				-
Virginia United         12         9         2         1         27         12         29         Olympic United         12         9         2         1         60         9         29           North Pine         12         8         1         3         25         16         25         St Helens         12         8         2         2         34         13         26           Redcliffe City         12         8         -         4         29         27         24         Newmarket         11         7         2         2         39         19         23           Samford Rangers         12         7         2         3         21         16         23         University of Qid         12         7         1         4         33         17         22           Brighton         12         5         3         1         21         13         21         Wynnum         12         5         4         3         36         25         19           Kenmore Rangers         12         4         3         5         24         19         15         Bethania         12         5         2         5		12	-		10		00									
North Pine   12   8   1   3   25   16   25   St Helens   12   8   2   2   34   13   26		10	0	2	1	27	12	29		12	9	2	1	60		
Reddiffe City 12 8 - 4 29 27 24 Newmarket 11 7 2 2 39 19 23 Samford Rangers 12 7 2 3 21 16 23 University of Old 12 7 1 4 33 17 22 Brighton 12 5 3 1 21 13 21 Wynnum 12 5 4 3 36 25 19 Kemmore Rangers 12 4 3 5 24 19 15 Bethania 12 5 2 5 26 22 17 Kemmore Rangers 12 4 3 5 25 25 15 Greenbank 12 5 1 6 15 32 16 Clairvaux 12 4 3 5 28 30 15 Beenleigh 12 3 3 6 21 36 12 Mongrill United 12 4 3 5 28 30 15 Beenleigh 12 3 3 6 21 36 12												2				
Samford Rangers   12   7   2   3   21   16   23   University of Qid   12   7   1   4   33   17   22   19   19   19   19   19   19   19															3 3 5 W. V.	
Brighton     12     5     3     1     21     13     21     Wynnum     12     3     5     26     22     17       Kenmore Rangers     12     4     3     5     24     19     15     Bethanla     12     5     2     5     26     22     17       Clairvaux     12     4     3     5     25     25     15     Greenbank     12     5     1     6     15     32     16       Morgelil United     12     4     3     5     28     30     15     Beenleigh     12     3     3     6     21     36     12			7													
Kenmore Hangers 12 4 3 5 24 19 19 Bettelling Clairvaux 12 4 3 5 25 25 15 Greenbank 12 5 1 6 15 32 16 Clairvaux 12 4 3 5 28 30 15 Beenleigh 12 3 3 6 21 36 12	Brighton															
Maggill United 12 4 3 5 28 30 15 Beenleigh 12 3 3 6 21 36 12											5	1	6	15	1000000	
	The state of the s					The second second			Beenleigh							
Pine Hills 12 3 3 6 21 21 12 Browns Plains 12 3 3 6 21 39 12			3	3	6	21	21	12	Browns Plains	12	3	3	6	21	39	12
Oxley United 12 3 2 7 19 28 11 Annerley 11 3 2 8 15 37 8	Oxley United															
Ipswich City			3								-				100000000000000000000000000000000000000	
Deception Bay 12 - 2 10 10 00 2				-	10	13	00	-		A S						
Sentered Panagra 12 10 1 1 48 9 31 Taringa Rovers 12 10 2 - 45 14 32			10	1	1	48	9	31		12	10		-			CONTRACTOR OF STREET
Samiora Rangers 12 8 1 3 35 28 25 Wynnum 12 8 2 2 26 11 26									Wynnum	12						
Clairyaux 12 8 - 4 34 15 24 North Star 12 8 1 3 37 16 23								24								
North Pine 12 7 2 3 23 12 23 Acacla Ridge 12 7 3 2 24 9 24 12 7 1 4 36 20 22	North Pine	12	7													
Virginia United 12 6 2 4 27 18 20 Coalistais 12 4 4 4 27 15 16	THE RESERVE OF THE PARTY OF THE															
Brighton 12 6 2 4 22 10 20 Mooroondu 12 4 3 5 21 15 15											4		5	21	15	
Prine Hills 12 5 3 4 20 23 13 Olympic United 12 3 4 5 20 23 13									Olympic United	12		4				
Deception Bay 12 4 - 8 13 32 12 Kenmore Rangers 12 4 1 7 20 29 13								12				1				
Moggill United 12 3 1 8 21 25 10 Brisbane Lions 12 2 3 7 22 33 9		12	3	1	8	21										
Oxley United 12 2 1 9 15 32 7 Faith Ridge 12 - 2 10 9 73 2																
Ipswich City																



# 94 WERLD CUP SOCCERU.S.A.



16 June

1 July

15

## First Round' Championship

The Package includes:

- Return Economy Airfares
- 3 First Round Matches
- Stadium Tickets
- Hotel Accommodation Transfer to and from Airport
- Transfers to and from Stadium
- Intercity Transfers by either Air, Amtrak Rail or Luxury Coach

PRICES PER PERSON

Stadium Tickets & Hotel Accommodation	Superior Tourist	First Class
3 Match Package	3450	4540
7 Match Package Additional Cost	1710	1790
Single Supplement	590	1090

PRICES PER PERSON

First Class only

7790

2470

1490

Escort on Arrival and Departure and during Transfers

1 July

18 July

**Nights** 

## econd Round' Championship (inc. Finals)

Stadium Tickets

5 Match Package

8 Match Package

Single Supplement

Additional Cost

& Hotel Accommodation

The Package includes:

- Return Economy Airfares
- Stadium Tickets On Second Round Match Quarter & Semi Final Match 1st, 2nd, 3rd & 4th Place Finals
- Gala Dinner
- Transfers to and from Airports
- Hotel Accommodation in First Class Hotel (Sheraton)
- Intercity transfers by either Air, Amtrak or Luxury Coach
- Escort on Arrival and Departure and During Transfers

16 June

till

18 July

### irst & Second Round' Championship (inc. Finals)

The Package includes:

- Return Economy Airfares
- Stadium Tickets Four First & Second Round Matches Quarter & Semi Final Matches 1st, 2nd, 3rd & 4th Place Finals
- Transfers to and from Airports & Stadium
- Hotel Accommodation
- Intercity transfers by either Air, Amtrak or Luxury Coach
- Escort on Arrival and Departure and During Transfers

All Package prices based ex Sydney, Melbourne, Brisbane. Applicable addons for other capital cities. First Class, Business and round world options available.

PRICES PER PERSON

Stadium Tickets & Hotel Accommodation	Sup. Tourist - First Class	First Class
5 Match Package	9690	10,730
15 Match Package Additional Cost	3,330	3,380
Single Supplement	2080	2780

For Championship! service contact:

CANALE **☆ TRAVEL SERVICE ☆** 

491 Lutwyche Rd. Lutwyche Q 4030. Ph. 07-357 6444

## STATE OF ORIGIN BOOT

PRICES

FREE! Umbro Shin Pads with all Junior Boots

ON ALL BOOTS

- · ADIDAS Copa Mundial \$165 • PUMA - Kings
  - LOTTO Futura
    - PATRICK Elite

\$165 \$135

\$149



527 South Pine Rd., Everton Park (07) 355 1999 MAIL ORDERS WELCOME!

... continued from page 6.

The last match is Bethania at home to Olympic where Bethania should continue to exert pressure on the leaders.

#### **DIVISION 7**

Two matches on Friday night with Slacks Creek entertaining Clairvaux - Home win, whilst the other Creek (Albany) are home to Souths United - another home win. On Saturday Annerley play their first fixture against Mimosa Creek, difficult tip - draw. On Sunday Western Suburbs and Greenbank meet, with Greenbank anxious to keep the points and apply pressure to the leaders. Browns Plains who are enjoying top spot are at home to Loganholme, and should retain their top placing. The last match is Wynnum and Redlands, where the neighbourly aspect of these clubs, will probably not extend to the field where the visitors should win.

#### **DIVISION 8**

The weekend kicks off with, Jimboomba (11) v Annerley (10), with Jimboomba slightly favoured, the other Saturday match is 2nd place St Helens home to 4th place University, a very

tight match with the Ipswich team slight favourites. All other matches are on Sunday with 3rd place Newmarket home to Greenbank, Newmarket are expected to retain their spot. Browns Plains and Latrobe Valley meet, with Latrobe desperate to get their first win, that probably won't be in this match. Wynnum and Beenleigh meet, with Wynnum's all-round strength expected to be far too much, the last match is Bethania and Olympic, visitors tipped.

#### **DIVISION 9**

Rochedale and Coalstars are next to each other on the table but six points apart, Sky Blues to win. Also on Saturday Mooroondu meet Olympic Utd, Mooroondu's plus goal difference should go in their favour. On Sunday bottom place South Star are at home to Kenmore, South Star not expected to pick up any points. Also on Sunday morning Lions are at home to North Star, visitors favoured. Park Ridge and Acacia Ridge meet on Sunday afternoon, with the older club to take the points. The last match and juiciest one of all, is Wynnum v Taringa (2nd v 1st), a real test for the leaders, but they should retain their unbeaten record .

This weeks guest tipster McMurtrie and Juan Cutilla	is Queensland as hold the guests	and Brisbane Lior record of 14 poin	ns Keeper Robbie nts.	Farrow. Louise
* * * * W	HAT THE	<b>EXPERTS T</b>	HINK *	* * * * * * * * * * * * * * * * * * * *
MATCH	GARRY LEGG	MARK OBERHARDT	JOHN LINGARD	ROBBIE FARROW
XXXX League Round 15 Pine Rivers v Brisbane CSC Brisbane Lions v Mt Gravatt	Pine Rivers Brisbane Lions	Pine Rivers Mt Gravatt	Pine Rivers Brisbane Lions	Pine Rivers Brisbane Lions
Queensland Cup North Brisbane v Rochedale Rovers Coalstars v Bundaberg	Rochedale Rov Coalstars	North Brisbane Bundaberg	Rochedale Rov Coalstars	Rochedale Rov Coalstars
Division 2 - Round 13 Beenleigh v Willowburn Olympic Utd v Wynnum Souths Utd v St Helens Brisbane City v The Gap Grange Thistle v Slacks Creek	Willowburn Olympic Utd Draw Brisbane City Grange Thistle	Willowburn Wynnum St Helens Brisbane City Grange Thistle	Willowburn Wynnum St Helens Brisbane City Grange Thistle	Willowburn Wynnum St Helens Brisbane City Grange Thistle
Division 3 - Round 13 South Star vAnnerley Newmarket v Redlands Utd University of Old v Albany Creek Goodna v Capalaba Darra Utd v Latrobe Valley Logan City v Mitchelton	South Star Newmarket University Goodna Darra Logan City	South Star- Newmarket University Goodna Darra Mitchelton	Annerley Newmarket University Goodna Draw Mitchelton	Annerley Newmarket University Goodna Latrobe Valley Mitchelton
Division 4 - Round 8 Virginia v Clairvaux Redcliffe City v Deception Bay Samford Rangers v Ipswich City Pine Hills v Moggill Utd Oxley Utd v North Pine Kenmore v Brighton	Virginia Redcliffe Ipswich City Pine Hills North Pine Kenmore	Virginia Redcliffe Samford Pine Hills North Pine Brighton	Virginia Redcliffe Samford Moggill Utd North Pine Brighton	Virginia Redcliffe Samford Moggill Utd North Pine Brighton
TOTALS	8 (167)	7 (168)	7 (177)	8 (167)

Wedding Photography

Ceremony & Reception Great photos - Affordable price

Phone 367 2525 or 018 190710 Ask for Russ - QSF Match Photographer





#### XXXX REPORT - ROUND 14

BRISBANE CSC 0 v EASTERN SUBURBS 0 (0-0) at Dunn Road

Man of the Match:

Chris Roche (Eastern Suburbs)

BRISBANE CSC: Unfortunately team sheet was not available at time magazine went to print. Eye on

Soccer wishes to apologise for any inconvenience caused.

EASTERN SUBURBS: As above.

TARINGA ROVERS 2 v TOOWOOMBA 0 (2-0) at Perry Park

SCORERS: Rovers: Eddie Lees, Andy Lees

Man of the Match:

John Ogden (Taringa Rovers)

TARINGA ROVERS: Dal Santo, Pearse (Swadling), E Lees, A Lees, Ogden, Philp, Tolputt, Cranney,

Greer (Burke), Glockner, Carter.

TOOWOOMBA: Gilliland, Turvey, Wingett, Biber, Wood, Strong, McLeod (Daly), Brown, Black,

McConnell, Freier.

FAR NORTH QUEENSLAND 0 v BRISBANE LIONS 0 (0-0) at Perry Park

SCORERS: Far Nth: Frank Pozzebon

Lions: Fred Kruys, Mark Gilroy

Man of the Match: Robert Farrow (Brisbane Lions)

FAR NORTH QUEENSLAND: Franchetto, Docherty, Schincariol, Farrell, Ingledew (Casson), Corica,

Fittock, Pozzebon, Doman, Junna, Soncin.

BRISBANE LIONS: Farrow, Simpson, Mengotti, Hinton (Schiavo), Stowell, Priddy, Hews (McMurtrie),

Kruys, Lombardo, Gilroy, Hurney.

## "Computers you can count on"

Supports Queensland Soccer, the players, Coaching staff and Management for the 1993 season.

Computer training and sales is our game so let our professional coaching staff teach you how to kick a goal with your new Softcomp computer.

Showroom open - Weekdays to 6.00pm, Sat 8.30am - 12.30. Level 4, Credit Union House, 349 Queen Street, Brisbane Qld 4000

STD Free Call 008 - 773 527 Ph: 221 2558

#### XXXX LEAGUE - ROUND 15



#### INALA CITY V PINE RIVERS

Freeman Road, Saturday June 19, 2,45pm Referee - TBA



Originally scheduled for last week, this match will finally go ahead. Inala have had plenty of time to get ready for this clash and can gain some joy from their reserve team's win last week. They must make use of their home ground advantage.

Pine Rivers, on the other hand, will be dreading the long trip to Inala. Still outside the five, they will be desperate for a win in this one. MATCH WINNERS

Inala coach Ian Seeley has had time to regroup and must get everything he can out of his players this weekend. With the match a late inclusion, surprise could be the key to getting the points. Rivers defender John Cartwright will have added responsibility in the absence of Mark Greer. He will be the key to get Rivers back into the five.

#### INALA CITY

- 1. Kerry Frahm 2. Michael Mason
- 3. Andrew Findlay 4. Phillip Hill
- 5. Colin Burnett 6. Craig Thompson
- 7. Kirk Lilley
- 8. Darren Spence 9. David Williams
- 10. Jason Keepence
- 11. Brett Wilkinson
- 12. Wayne Spence
- 13. Tony Babic 14. John Clark
- 15. Tony Jimenez
- 16. Mick Freer 17. Scott Kelly
- 19. Billy Duffy
- Res G/K Graham Pratt

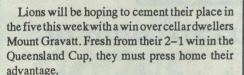
#### PINE RIVERS

- 1. Peter Underhill
- 2. Steven Starr
- 3. Graham Eden
- 4. John Cartwright
- 5. Mark Green
- 6. Dene Almond 7. John Rhule
- 8. Damien Waugh
- 9. John Preston
- 10. Wayne McGauley
- 11. Noel Carroll
- 12. Frank Pimblett
- 13. Dave Campbell
- 14. Andy Strickland
- 15. Tony De Lange
- 16. Paul Ackinclose
- 17. John Rowley
- 18. Andrew Page
- 20. Dave Galagher

#### BRISBANE LIONS V MT GRAVATT

Lions Stadium, Saturday June 19, 7.00PM

Referee - B Power



Mount Gravatt, who are still without a win under Col Bennett, can take comfort from their 4-4 draw with Rochedale, despite throwing away a 3-0 lead. Defence is still their problem and they must do something quickly or they will be relegated. This is a big game for them. MATCH WINNER

Lions will welcome back Warren Allen and David Hunter who will be vital to their chances in this one. For Mt Gravatt, Brad Ditton will be the key. The talented midfielder last week proved he play at the top level if given a chance. He must produce against his former club.

#### **BRISBANE LIONS**

- Robert Farrow
- 2. David Hunter
- 3. Peter Hurney 4. Frank Mengotti
- 5. Alan Hilton
- 6. John Schiavo
- 7. Wayne Hinton
- 8. Andrew Stowell
- 9. Craig Priddy
- 10. Troy Hews
- 11. Warren Allen 12. Fred Kruvs
- 13. Chay Hews
- 14. Jeff Lombardo
- 15. Trent Abel
- 16. Mark Gilroy
- 17. Patrick Vidgen
- 20. Jason Lucas

#### MT GRAVATT

- 1. Rob Harrison
  - 2. Ty Bannister
- Stuart Collins
- Paul Worroll
- Sean Armstrong
- 6. Alan Prentice
- 7. Danny Stowers
- 8. John Lowey
- 9. Jarrod Austin
- 10. John Brown
- 11. David Munn
- 12. Brad Ditton
- 13. Paul Wrigley
- 14. Steve Kelly
- 16. Darren Stachowicz
- 17. Fotis Skordou
- Res G/K Mark Haynes

#### QUEENSLAND CUP

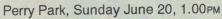


will certainly test them.

will be a tough encounter.

**MATCH WINNERS** 

#### NORTH BRISBANE V ROCHEDALE ROVERS



Referee - D Crawford



- 2. Adriano Regano 3. Gerry Lindsay
- 4. Alan Hunter 5. Darren Stewart
- 6. John Figliano
- 7. George Whyte 8. Craig Collins
- 9. Darren Bender
- 10. Craig Williams
- 11. Kevin Meacock 12. Paul Fagan
- 13. Lorenzo Cucchi
- 14. David Vicenzino 15. Chris Slater
- 16. Kevin O'Brien
- 20. Peter Kuiper

## **ROCHEDALE ROVERS**

- 1. Graham Ross
- Stuart Hart
- 2.
- 4. Nigel McClure
- Damian Harris 5.
- Roddy Vasquez
- Justin Playle
- Kieran Cooper
- 10. Paddy Dillon
- 11. Frank Cole
- 12. John Stewart
- 14. John Weatherby
- 17. Dean Svensson
- Res G/K Adam Lebihan



this clash.

#### COALSTARS V BUNDABERG SF

Perry Park, Sunday June 20, 3.00pm

Referee - L Steen

Bundaberg are the only country team remaining in the Queensland Cup and they are in with a good chance in this one. Coach Tony Buesnel has had little preparation time for this match and that will be their only downfall.

Going by their last clash, this match should be

a beauty. Rochedale are the current holders of

the Queensland Cup and will be out to defend

their title. Decimated by injuries and suspensions

they have been doing it tough and this match

North Brisbane, on the other hand, will be

going all out to capture their first piece of

silverware this season. With plenty at stake, it

Rochedale striker Keiran Cooper has scored

more than 20 goals in all competitions this

season and will be the key in this one. With so

North Brisbane defender Paul Fagan has

returned to form and will be a player to watch in

many players missing, he must do well.

Coalstars have traditionally done well in the knockout cup and this year is no exception. Playing well recently, they will be hard to beat. MATCH WINNERS

Bundaberg strikers Peter Wells and Gary Banks are two players who have performed well in maroon and white this season. With a semifinal spot up for grabs, they will have to be at their best.

Coalstars defender Pat Boyle has struck some good form and, along with Mark Gilbert, is proving a tough proposition for opposing strikers. This game will suit him.

#### COALSTARS

- 1. Kevin Farrar
- 2. Pat Boyle
- 3. Alan McFarlane
- 4. Stu Weston
- 5. Mark Gilbert
- 6. Aaron Jefferd 7. Brent Read
- 8. Anthony Cotton
- 9. Michael Babic
- 10. Wes Park
- 11. Dimitri Dardanis
- 12. David Guest
- 13. Brendan Eastwell
- 14. Terry New 16. Chris Barrett
- 17. Rick Brown
- 18. Andrew King 19. Peter McKendrick
- 20. Richard Cooper

- 1. Michael Bainbridge
- 2. Tony Roebuck
- 3. David Ryan
- 4. Zane Coates
- Dale Zimmerlie
- 6. Neil Trebbin John Giovannoni
- 8. Kevin Limb
- 9. Rodney Cooper
- 10. Peter Wells
- 11. Andrew Grohn 12. Shaun Aslett
- 13. Glenn Sparozvich
- 14. John Capuzzo
- 15. Gary Banks
- 16. Wade McLeod
- 20. John Gorza





- 9
- 13. Scott Burton
- 15. Russell Stewart
- 16. Dave Bearman
- 18. Troy Poulton



#### BUNDABERG

Make it a perfect Queensland day.

Have a

